The Journal of Laryngology and Otology

EDITED BY
WALTER HOWARTH

ASSISTANT EDITOR G. H. BATEMAN

Contents

THE IMPORTANCE OF CHRONIC LARYNGITIS	C. E. Gabriel and D. Glyn Jones
VEIN GRAFT CLOSURE OF EARDRUM PERFORATIONS .	John J. Shea, Jnr.
LOCAL RADIUM TREATMENT FOR CARCINOMA OF THE LARYNX	J. Munro Black
NATURAL HISTORY OF MAXILLARY NEOPLASM	SYED ISHRAT-HUSAIN
Industrial Noise—An Analysis of the Problem .	E. D. DALZIEL DICKSON
CLINICAL RECORDS— ECTOPIC THYROID TISSUE IN THE MUCOSA OF THE TRACHEA	
Successful Tonsillectomy in a Hæmophilic Boy	Victor Lambert, F. Nour-Eldin, and John F. Wilkinson

GENERAL NOTES

London

Headley Brothers Ltd

109 Kingsway WC2

Annual Subscription £4/4/0 net, U.S.A. \$13

Monthly, 10/- net post free

The Journal of Laryngology and Otology

(Founded in 1887 by Morell Mackenzie and Norris Wolfenden)

EDITED BY

WALTER HOWARTH

ASSISTANT EDITOR G. H. BATEMAN

1. Original articles which have not been published elsewhere are invited and should be sent to the Editor. They are considered for publication on the undershould be self to the Editor. They are considered for publication on the understanding that they are contributed to this *Journal* solely. Reproduction elsewhere, in whole or in part, is not permitted without the previous written consent of the Author and Editor and the customary acknowledgement must be made.

2. Manuscripts should be typewritten, on one side only of the paper, and well spaced. Captions to illustrations should be typed on a separate sheet and

sent at the same time as original photographs, etc.

The Harvard system of recording references should be used, e.g. GREEN, C., and Brown, D. (1951) J. Laryng., 65, 33. Abbreviations of Journals should follow the style recommended in World Medical Periodicals, published by World Health Organization, 1952.

It is most important that authors should verify personally the accuracy of

every reference before submitting a paper for publication.
3. Galley proofs and engraver's proofs of illustrations are sent to the author. Corrections, which should be kept to a minimum, must be clearly marked, and no extra matter added. Proofs should be returned within 5 days.

4. Illustration blocks are provided free up to the limit of £10 per article; beyond this authors are expected to pay half the cost. Coloured illustrations will

be charged in full to authors.

Blocks will normally be held by the Printers for three years after which they will be destroyed. Any author who has borne a part of the cost of his blocks is entitled to have these returned to him, but a request for this must be sent within three years of the appearance of the article, to HEADLEY BROTHERS LTD., 109 Kingsway, London, WC2.
5. Orders for reprints must be sent when returning galley proofs, and for this

purpose special forms are supplied.

6. Authors of original communications on Oto-Laryngology in other journals are invited to send a copy, or two reprints, to the Journal of Laryngology. If they are willing, at the same time, to submit their own abstract (in English, French, Italian, or German) it will be welcomed.

7. Editorial communications may be addressed to THE EDITOR, Journal of

Laryngology, c/o Headley Brothers Ltd., 109 Kingsway, London, WC2.

8. The annual subscription is four guineas sterling (U.S.A. \$13) post free,

and is payable in advance.

9. Single copies will be on sale at tos. od. each; copies of parts up to Vol. LXIII which are available may be purchased at 7s. 6d. each.

10. All subscriptions, advertising and business communications should be sent to the publishers, Headley Brothers Ltd., 109 Kingsway, London, WC2.

United States of America

Orders for this *Journal* may be sent through local bookseller, or to STECHERT-HAFNER, INC., 31-33 East 10th Street, New York, or direct to the publishers, Headley Brothers Ltd., 109 Kingsway, London, WC2, England.

D Journal of Laryngology and Otology, 1960

The Journal of Laryngology and Otology

CONTENTS

	PAGE
The Importance of Chronic Laryngitis. C. E. Gabriel and D. Glyn Jones (Glasgow)	349
VEIN GRAFT CLOSURE OF EARDRUM PERFORATIONS. John J. Shea, Jnr (Memphis, Tennessee)	358
Local Radium Treatment for Carcinoma of the Larynx. J. Munro Black (Newcastle-upon-Tyne)	363
Natural History of Maxillary Neoplasm. Syed Ishrat-Husain (Huddersfield)	368
Industrial Noise—An Analysis of the Problem. E. D. Dalziel Dickson (London)	408
Clinical Records—	
Ectopic Thyroid Tissue in the Mucosa of the Trachea. J. Swanson Beck (Glasgow)	420
Carcinoma of the Frontal Sinus. J. F. O. Mitchell (Dundee) .	423
Successful Tonsillectomy in a Haemophilic Boy. Victor Lambert, F. Nour-Eldin, and John F. Wilkinson	43 ¹
GENERAL NOTES	121

For Advertisement space in this Journal apply to: HEADLEY BROTHERS Ltd, 109 Kingsway London WC 2

PERDILATAL '

in the treatment of sudden perceptive deafness and Méniere's syndrome.

- * Vascular spasm may well be responsible for the majority of these cases.1
- * Vascular changes in the labyrinth are an important factor in the physiopathology of Ménière's disease.2
- * In the treatment of Ménière's disease emphasis must be put upon early restoration of blood flow to the inner ear,3
- * Perdilatal in doses of at least 6 mg. 4 times a day is the most effective vasodilator for the treatment of these conditions.4
- 1 Fowler, E. P. Ann. Otorhinolaryng., 1950, 59, 980.
- 2 Atkinson, M. Proc. roy. Soc. Med., 1946, 39, 807
- 3 Wilmot, T. J. Brit. med. J., 1957, 2, 1047.
- 4 Wilmot, T. J. Paper read on February 6th, 1959 at a Meeting of the Section of Otology, Roy. Soc. Med.

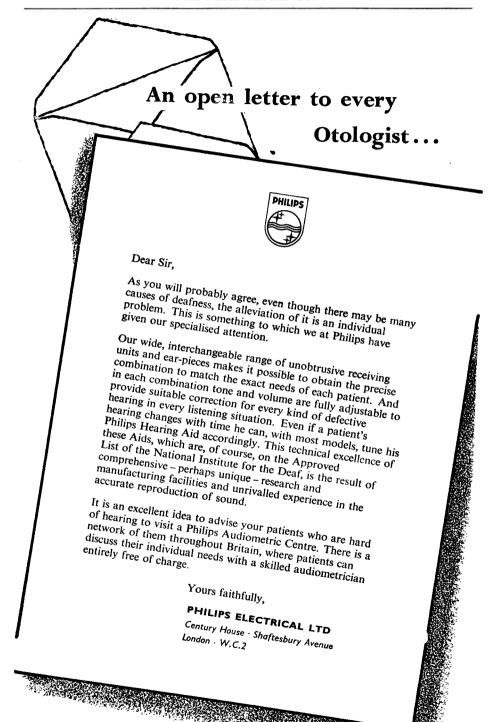
Perdilatal is available in tablets of 6 mg. as PERDILATAL FORTE in 50's, 250's and 1,000's.


* PERDILATAL Brand of Buphenine Hydrochloride



Smith & Nephew Pharmaceuticals Limited

WELWYN GARDEN CITY . HERTFORDSHIRE





USES

DIAGNOSIS

The excellent optical performance of the Hallpike Ear Microscope gives the user greatly increased confidence in the diagnosis of abnormal conditions; and many disorders may be recognized at an earlier stage than has hitherto been possible with "headlamp and speculum" techniques. Thus slight pulsation of swellings and vascular tumours—of high diagnostic significance and almost impossible to detect by conventional methods—can readily be detected under this microscope.

Use of the Siegle attachment permits observation of small bubbles present in fluid collections within the tympanum; it is also invaluable for demonstrating minute perforations. Where defects of the tympanic membrane are present, the middle-ear cavity can be scrutinized minutely; the detailed structure of the stapes, stapedius tendon, round window and Eustachian orifice—not normally visible by ordinary methods of examination—are seen with quite remarkable clarity when the Ear Microscope is used.

TREATMENT

Manipulative procedures may be undertaken with greater confidence and precision if the Ear Microscope and its special instruments are used.

The curettes enable adherent wax and debris to be removed with the greatest precision from the walls of the deep meatus or from the tympanic membrane itself. Cholesteatomatous masses or neoplasms may be examined critically and biopsy specimens obtained by means of the curettes. These may also be used as delicate probes for palpation of the incus and head of the stapes in certain cases of otosclerosis with retraction and atrophy of the tympanic membrane; in this way unmistakable evidence may be obtained of bony fixation of the footplate. Or again, it is sometimes possible to identify by palpation defects of the bony tympanic ring or meatal wall which may underlie granulations.

Myringotomy or removal of foreign bodies can be undertaken with surprisingly high precision because the optics of the Ear Microscope and the specially angled myringotome blade eliminate all shadows so that the surgeon can see clearly where and what he is cutting. The outfit is invaluable also for post-operative examinations and treatment of mastoid cavities. Granulations can be cauterized and exposed areas of dura mater carefully palpated.

*J. Laryng. (1953) 67, 108.

39 WIGMORE STREET LONDON W.1



5241 WHITBY AVENUE PHILADELPHIA 43, Pa, U.S.A.

In schools for the DEAF— multitone Telesonic INDUCTION LOOP SYSTEM brings new advantages

- 1 Can be installed in adjoining classrooms without risk of 'spill over'.
- 2 Combines good hearing with complete freedom of movement. Unaffected by distance between pupil and teacher.
- 3 Clear speech at high amplification.
- 4 Any number of pupils may use the same installation.
- 5 The child can use the instrument as a normal hearing aid outside school.



The Kindergarten Class at the London Residential School for Jewish Deaf Children where all classrooms have been installed with the Multitone Telesonic Induction Loop System

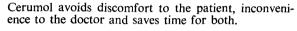
Write for further details to:

multitone

ELECTRIC COMPANY LTD., 12-20 UNDERWOOD STREET. LONDON. Seit



for the removal of EAR WAX



Cerumol is now routinely used in most hospitals and general practices throughout the country.

Satisfactory results confirm that it is the most efficient agent yet introduced for the purpose and that it is exceptionally reliable and safe.

In 10-30 minutes the softened or disimpacted wax can usually be wiped out with a probe tipped with cotton wool, or by gentle syringing.

Patients can readily be instructed to instil the drops themselves and, in many cases, the loosened wax will run out of its own accord, rendering further attendance at the surgery unnecessary.







Active constituents per 100 ml. p-dichlorbenzene B.P.C. 2 G. Benzocaine B.P. 2.7 G. Chlorbutol B.P. 5 G. Ol. Terebinth B.P. 10 ml.

For surgery use—dropper vial Hospital Pack-2 oz. bottles.



ABORATORIES FOR APPLIED BIOLOGY
, AMHURST PARK, LONDON, N.16. TEL: STAMford Hill LTD

2552/3



"The point is, of course, that Ingrams supply all the best makes— English, American and Continental. This means that regardless of whose it is, they can supply each patient with the aid that will give him most help at the price he can afford to pay.

Let me put it another way. No maker makes every type of aid. Therefore, if I send a patient to a manufacturer, he can only recommend the most suitable aid he has: Ingrams on the other hand can choose from their stock the most suitable aid of any make. An individual maker only may be able to supply the best aid for a particular patient's needs, Ingrams can supply it, and invariably do."

Send your patients with confidence to

INGRAMS

The independent hearing aid consultants


E.N.T. Specialists are invited to write for Booklet J.

S. C. INGRAM (Hearing Aids) LTD.


On the Approved List of the National Institute for the Deaf.

2, Shepherd Street, Shepherd Market, London, W.I.
Telephone: HYDe Park 9041

Resident consultants in all parts of the country.



all nasal sprays have a DECONGESTANT



most nasal sprays have an ANTIBIOTIC



some nasal sprays have an ANTIHISTAMINIC

but only



Biomydrin

nasal ennav

has all these plus a MUCOLYTIC as well

Thonzonium Bromide, the new mucolytic agent in Biomydrin, penetrates thick mucus and so ensures that all the active principles reach the affected areas.

that is why Blomydrin is the only COMPLETE nasal spray


In a plastic self-sterilizing pack (\frac{1}{2} fluid ounce). *Supplied on prescription only, so there is no danger of indiscriminate self-medication.

FORMULA: Neonycin Sulphate 0.1°, Gramicidin 0.005°, Thonzylamine Hydrochloride 1.0°, Phenylephrine Hydrochloride 0.25°, Thonzonium Bromide 0.05°,. Preserved with Thiomersal 0.002%.



WILLIAM R. WARNER & CO. LTD. EASTLEIGH · HAMPSHIRE

B10 443



AMPLIVOX LIMITED

Medical Acoustic Division,
80 New Bond Street, London, W.1.

Telephone: HYD 9888

the question of topical choice...

in ear infections, 'Otosporin' for:

rapid relief of inflammation and pain wide bactericidal action

no cross-resistance or cross-sensitisation to other antibiotics

'Otosporin' contains 5 mgm. neomycin sulphate, 10,000 units polymyxin B sulphate, and 5 mgm. hydrocortisone per c.c. of aqueous vehicle. **Bottles of 5 c.c. with dropper**.

in skin infections, 'Cortisporin' for:

rapid relief of inflammation and pain, with wide antibacterial activity

negligible risk of skin sensitisation or bacterial resistance

no cross-resistance or cross-sensitisation to other antibiotics

- 'Cortisporin' Ointment contains 400 units zinc bacitracin, 5 mgm. neomycin sulphate, 5000 units polymyxin B sulphate, and 10 mgm. hydrocortisone per gm. of petrolatum base.

 Tubes of 10 gm. with nozzle.
- 'Cortisporin' Lotion contains 5 mgm. neomycin sulphate, 10,000 units polymyxin B sulphate, and 10 mgm. hydrocortisone per c.c. of aqueous base. *Plastic squeeze-packs of 10 c.c.*



