Cognition: From Capuchin Rock Pounding to Lomekwian Flake Production

Marlize Lombard, Anders Högberg & Miriam N. Haidle

Although it is sometimes suggested that modern-day chimpanzee nut-cracking behaviour is cognitively similar to early stone-tool-knapping behaviour, few systematic comparative studies have tested this assumption. Recently, two further techno-behaviours were reported that could both represent intermediary phases in hominin cognitive evolution pertaining to our ultimate technological astuteness. These behaviours are that of bearded capuchin monkeys pounding rocks and very early stone-tool knapping from Lomekwi 3. Here we use a multi-model approach to directly compare cognitive aspects required for 11 techno-behaviours, ranging from the simplest capuchin pounding behaviour to the most complex chimpanzee nut-cracking and Lomekwi 3 knapping behaviours. We demonstrate a marked difference in broad-spectrum cognitive requirements between capuchin pounding on the one hand and Lomekwian bipolar knapping on the other. Whereas the contrast is less pronounced between chimpanzee nut-cracking scenarios and basic passive-hammer knapping at Lomekwi 3, the escalation in cognitive requirement between nut cracking and bipolar knapping is a good indication that early hominin flaking techniques are cognitively more taxing than chimpanzee nut-cracking behaviour today.

Introduction

Cognitive evolution did not occur as a single, or even a few, 'revolutionary' episode/s, nor as a sudden genetic mutation (sensu Coolidge & Wynn 2005; Klein 2000). Instead, we can accept that it was a long and complex developmental path of material engagement (Malafouris 2013) and mutational enhancement (Garofoli 2016), incrementally broadening mental flexibility to cope with natural and/or socioeconomic circumstances in innovative ways (e.g. Haidle et al. 2015). Aspects of cognition probably also developed in parallel, and evidence for change does not necessarily imply that aspects of preceding levels of cognition ended their evolutionary trajectories (e.g. Gärdenfors & Lombard 2018; Lombard & Gärdenfors 2017). In terms of Earlier Stone Age/ Lower Palaeolithic technologies, several authors have recently demonstrated gradual cognitive developments. For example, the hierarchical complexity in the production of handaxes is well explored (e.g. Mahaney 2014; Stout *et al.* 2014). Stout and colleagues (2015) investigated the neurophysiological demands of stone-tool making through lithic experimentation, while Herzlinger and colleagues (2017) discussed expert cognition involved in cleaver manufacture, and Muller and colleagues (2017) reconstructed the hierarchical complexity and attention spans associated with different lithic technologies.

Yet interpretations of what stone artefacts and techno-behaviours associated with their production can reveal about our cognitive evolution remain divided. Some argue for little or no variation in behaviour and cognition when comparing non-human primate tool use such as chimpanzee nut cracking with early lithic technologies (e.g. Tennie *et al.* 2017; Wynn *et al.* 2011). Others argue that 'motor and cognitive-perceptual demands necessary

Cambridge Archaeological Journal 29:2, 201–231 © 2018 McDonald Institute for Archaeological Research. This is an Open Access article, distributed under the terms of the Creative Commons Attribution licence (http://creativecommons.org/licenses/by/4.0/), which permits unrestricted re-use, distribution, and reproduction in any medium, provided the original work is properly cited. doi:10.1017/S0959774318000550 Received 22 Jan 2018; Accepted 23 Sep 2018; Revised 12 Sep 2018

for nut-cracking are inferior to those of stone-flaking' (Bril *et al.* 2015, 11).

Here we argue that an interpretation of cognitive equivalence between nut cracking and stone-tool knapping is too simplistic, as it was reached from methods focusing on the tool and its life history without considering the broader techno-behaviour. With a hammer as tool and/or anvil in focus, the studies of hominin percussion techniques generally end with the manufacture of a flake and the discard of the hammer, as do the studies of chimpanzee percussion techniques with the opening of nuts and the discard of the hammer. From an activity-based perspective, however, the hominin flake was only an intermediate target, applied as a cutting tool on other objects to obtain the final target, whereas in chimpanzee nut cracking the final target is reached with the opening of the nut.

We add to the body of work that aims to assess variation in levels of cognition associated with presentday capuchin rock pounding and chimpanzee nut cracking, and the oldest known intentionally knapped stone artefacts from the 3.3-million-year-old site of Lomekwi 3 in West Turkana, Kenya (Harmand et al. 2015; Lewis & Harmand 2016). With our multi-model approach, we explore similarities and differences between 11 techno-behaviours and components thereof, used by wild apes and monkeys, and the earliest known flaking techniques used by extinct hominins. We discuss these techno-behaviours in terms of cognigrams (see Haidle 2014), the expert cognition model (Wynn et al. 2017), the seven-grade causal cognition model (Lombard & Gärdenfors 2017) and modes of teaching that can be inferred from the archaeological record (Gärdenfors & Högberg 2017), to provide an integrated interpretation of cognitive variability.

Our approach

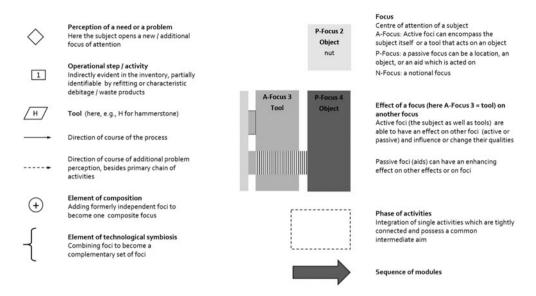
Below we introduce the basic principles used in the analytical and interpretative components of our study of different techno-behaviours. Readers are also referred to the documents cited in this section for comprehensive discussions of the various models. Throughout our analysis, and as a matter of caution, we opt for the simplest possible cognitive explanations, to prevent inflation of levels of cognitive complexity.

Cognigrams: perception-and-action sequences encoded

Cognigrams have been used effectively in cognitive archaeology for almost a decade as tools to 'think through' technologies in a two-tiered approach. First, they systematically encode the perceptionand-action sequences providing contextualized, detailed procedural understanding of the associated techno-behaviours (Haidle 2012; Haidle et al. 2017). Secondly, the sequences and interpretation thereof can be used to hypothesize about aspects of cognition reflected by a specific techno-behaviour (e.g. Haidle 2009; 2014; Lombard & Haidle 2012; Wragg Sykes 2015). Thus far, the use of cognigrams and subsequent interpretations has been instrumental in providing discussion on established cognitive aspects such as working memory (Haidle 2010), problem-solution distance and cognitive modularity (e.g. Haidle 2012; Hodgskiss 2014; Lombard 2012; 2016; Lombard & Haidle 2012), the evolution of causal cognition (Haidle 2014) and material engagement and embodied cognition (Haidle et al. 2017). Their application has also been tested experimentally by Muller and colleagues (2017) and served to inspire new methodological approaches, such as analysing changes in cognitive task-structuring strategies across different hominin tool-making behaviours (Fairlie & Barham 2016).

In broad terms, cognigrams represent parsimonious interpretations of behavioural units with an initial stimulus or need and an end in its satisfaction or abandonment. Instead of following the life history of an artefact as in chaînes opératoires, cognigrams follow the perceptions and actions of a subject in a specific operational context. The resulting perceptionand-action sequence is a hypothetical reconstruction of the performance based on a summary of evidence gathered from, for example, technological, functional and spatial analyses of archaeological remains, replication experiments and ethological or ethnographic observations or descriptions. This evidence is supplemented by realistic assumptions about phases of material procurement, the transport of different elements and repeated interruptions of the process by other urgent needs. Cognigrams are therefore not merely a depiction of primary observations, but are enriched by secondary or tertiary sources and the interpretations thereof.

Thus, the reconstruction of techno-behaviours through encoding them in cognigrams allows for nuanced discussions about differences and similarities across species, contexts and sources (e.g. Haidle 2012; Haidle *et al.* 2017). Minor variability in the sequence of actions is included in the systematic encoding, and depending on the specific research interest, elements of the sequence can be summarized or unfolded. Also, as is true for all qualitative approaches, a certain level of interpretative subjectivity is expected. Yet, if the approach is conducted thoroughly and systematically, and based on the same set of



Cognigrams of different performances using percussion techniques

Figure 1. Graphical symbols and definitions used for encoding perception-and-action sequences in cognigrams.

archaeological, ethological, ethnographic and/or experimental observations, variation in inferred outcomes should not be radical.

Cognigrams consist of two parts, a description of a perception-and-action sequence and its graphic implementation. The texts provide details with regard to contents of the perceptions and actions, while the graphics give a visual overview and highlight relations between the different elements, such as association of actions to attention foci or effects of a focus on another focus. In Figure 1, we provide the graphical symbols used to encode perceptionand-action sequences in our cognigrams (for a full discussion of method, see Haidle 2012). Starting with the subject's perception of a basic need, a series of subsequent problems is perceived, opening new attention foci, which are acted upon to satisfy the basic need. The attention foci can be classified as active, when they are actively controlled by the subject and act upon other foci. They can encompass the subject itself, or the tools that act on objects. In contrast, passive foci are locations, objects or aids (natural or created) that are acted upon. In the cognigrams, the different elements of a behaviour are represented in active and passive attention foci, perceptions of need opening the attention foci, actions within or directed to an attention focus. effects of attention foci on other attention foci or on other effects. Operational steps are located within the context of each focus and further grouped into phases that have to be executed as a unit, or when

interrupted, started again with the first action of the phase.

With secondary tool use, i.e. using tools to produce tools to solve a problem, an extension of the problem-solution distance becomes evident. Not only do intermediate targets in direct connection to the satisfaction of the basic need have to be perceived, but also tools have to be prepared in advance, changing the status of an object to become the tool, to solve the problem. High levels of complexity in tool behaviour are possible only by conceptual and technological modularization—by separating large problem settings into small modules, each with its own intermediate aim. To reach the final target of the large problem setting, the individual modules have to be linked to each other in specific hierarchical sequences. From an analytical perspective, the reconstructed modules have to be depicted in separate cognigrams, even though they are only parts of the larger problem setting.

It is important to understand that the cognigrams are schematic representations used to illustrate techno-behavioural sequences by encoding them into a range of interconnected elements and procedures. They do not equal 'cognitive steps'. Instead, they provide a rich understanding of how the elements and procedures interact with each other and their hierarchical structure within any given techno-behaviour. Because of the systematic approach, elements and procedures captured within the cognigrams can be highlighted or even counted to generate directly comparable impressions regarding variation in levels of techno-behavioural complexity. It is then the variation in such complexity that provides the basis for hypothesizing about aspects of cognition represented by a specific technobehaviour compared to another (e.g. Lombard & Haidle 2012).

Here we use cognigrams to 'think through' 11 techno-behaviours, providing visual interpretations and thick descriptions for each. We then proceed with new comparative analyses to hypothesize about concepts such as item-attention range, problemsolution distance (planning depth) and maximum attention span. All three of these concepts have theoretical grounding in cognitive research. For example, in terms of item-attention range, Alvarez and Cavanagh (2004) showed that both the visual information load and number of objects impact on short-term memory capacity (also see Lombard & Haidle 2012 regarding symbiotic technologies). Solving problems or planning through time and outside the immediate sensory context (i.e., planning depth) has been shown to operate across a range of cognitive domains, such as mental representation of a temporally distant event and the ability to buffer current sensorial input in favour of a delayed/imagined goal (e.g. Kabadayi & Osvath 2017), and is used extensively to discuss the cognitive abilities of Stone Age populations (e.g. Ambrose 2010; Davidson 2010; Goren-Inbar 2011; Shipton et al. 2009; Wadley 2010; 2013). Kirova and colleagues (2015) recently demonstrated a direct link between attention span and the cognitive concepts of episodic memory, working memory, and executive functions. These concepts are well-grounded in cognitive theory (e.g. Tulving 1985), and have been used extensively to inform approaches to cognitive archaeology (e.g. Coolidge & Wynn 2005; 2008; Overmann et al. 2013; Wadley 2013; Wynn et al. 2017).

Expert cognition

One of the aspects that distinguishes the evolutionary trajectory of humans from other primates is our ever-increasing technological sophistication, built (at least partly) on skilled technical cognition. Much of such thinking can be explained through expert cognition. Simply put, expert cognition relies on the effective chunking and chaining of information (memory and sensory) series (see Wynn *et al.* 2017 for most recent discussion of the model). Importantly, expert cognition does not require the high levels of working memory, flexible executive functioning or a fully modern episodic memory system necessary for some complex technological performances. We have recently summarized the broadly accepted behavioural characteristics of expert cognition (Wynn *et al.* 2017, 23):

- Novices require years to attain mastery.
- The expert performs at a high level of accuracy and reliability, making few 'unforced' errors.
- The expert makes rapid, in-depth, assessments of problems.
- Experts can be interrupted and return to a task or problem with little or no loss of information.
- Experts learn new material in their field of expertise very rapidly.
- Expert performance is limited to narrow domains of activity.
- Expert responses appear largely automatic, requiring little in the way of active attention.

Our initial expert cognition analysis, although coarse-grained, revealed two interesting prospects. First, that the basic elements of expert technical cognition had deep evolutionary roots, already available to early hominins, on which the *Homo* lineage elaborated to become the ultimate masters in technical performance. Secondly, that procedural memory chains are probably longer and more numerous for expert Oldowan knapping compared with expert nonhuman primate nut cracking, suggesting a modest increase in long-term memory associated with simple core knapping technologies.

Grades of causal cognition

Causal cognition allows humans to predict outcomes based on observations, to affect and control events in the world around us and to predict causes from effects, even when such causes cannot be perceived (Lombard & Gärdenfors 2017). A strong link seems to exist between tool use and causal cognition (e.g. McCormack et al. 2011). It has been suggested that non-human, tool-using primates understand basic associations between a tool and its effects, but are unable fully to comprehend the physical principles on which a technology relies (e.g. Penn & Povinelli 2007). In contrast, current humans display a deep understanding of physical and psychological causal relations (e.g. Gopnik et al. 2004). Lombard and Gärdenfors (2017) developed a seven-grade perspective on the evolution of causal cognition in humans (Table 1). This approach is based primarily on the degree to which the cause is perceivable, imaginable, purely abstract, and interchangeable between knowledge domains.

Variation in modes of teaching

Much of human cognition is stimulated through learning and teaching. Learning increases human

Grade	Definition
Grade 1 Individual causal understanding	Involves a direct connection between a perceived force that an individual exerts and the resulting effect. In this case, both the cause and the effect are directly perceived. The result is that the individual experiences its own agency. This grade need not involve strong cognitive mechanisms, but can be explained <i>via</i> learning by conditioning.
Grade 2 Cued dyadic-causal understanding	Involves two individuals who take turns in performing a similar action. I understand that your action causes an effect because it gives the same result as my action. On this grade, I understand your agency (mirror neurons are presumably involved in such understanding).
Grade 3 Conspecific mindreading	Humans understand how our desires, intentions and beliefs lead to different kinds of actions. By watching your actions, I infer your state of mind under the hypothesis that your desires, intentions and beliefs are similar to mine. In this case, I do not perceive the cause of your action, but I use my understanding of your inner state as a hidden variable for the cause of your action. A special case of mindreading is self-awareness, i.e. reading the mind of oneself. Self-awareness involves the ability to imagine myself in the future and in the past; Grade 3 therefore includes early forms of mental time travel, basic episodic memory, basic working memory and priority scheduling (planning depth or extended perception-and-action sequences).
Grade 4 Detached dyadic-causal understanding	Sometimes we do not perceive another's presence, but only the traces of them. This grade depends on the capacity to entertain two mental representations at the same time, that is, the current perceptual state of seeing a trace with the imagination of who/what left the trace. This seems to be the grade where humans separate from other species. Being able to reason from effects to non-present causes seems to be unique to humans, even though some observations suggest that great apes are at the brink of Grade 4.
Grade 5 Causal understanding and mindreading of non-conspecifics	We sometimes have a dyadic-causal understanding of the actions and intentions of other species, although their motor actions and cognitive processes are different from ours.
Grade 6 Inanimate causal understanding	We reach a more advanced grade of causal understanding when we can ascribe causal roles to inanimate objects. Unlike the previous cases, there is no animate agent that performs an action. For this grade it can be argued that causation is seen as force transmission as an extension of agency.
Grade 7 Causal network understanding	The most complex grade of causal cognition is the understanding of how domain-specific causal node sets connect or link to inter-domain causal networks. The most advanced form of this kind of reasoning is science, but some developmental psychologists claim that children learn about the causal connections of the world much as scientists do. This is the so-called theory-theory of child development. During this grade of causal understanding, aspects of all the previous causal understanding grades can be integrated and/or mapped onto each other into never-ending patterns of recursion and complexity.

Table 1. The grades of causal cognition following Lombard and Gärdenfors (2017, 3–6, and references therein). The graded model is not necessarily unilinear, so that some of the grades might have evolved parallel to each other.

knowledge and thereby stimulates what Haidle and colleagues (2015) termed 'an expansion of human cultural capacity', contributing to the uniquely constructed human socio-cognitive niche (Whiten & Erdal 2012). It has been claimed that 'something happened during the evolution of *Homo sapiens* that also made us *Homo docens*—the teaching animal' (Gärdenfors & Högberg 2017, 188). It therefore follows that exploring types of, and variation in, learning and teaching behaviours throughout our evolutionary history is a useful endeavour.

Social learning is a significant adaptation throughout hominin prehistory. In social learning, no intention is required on the part of teachers. Adults or peers on which learners model their behaviour do not adjust their actions with the intention of enhancing learning (Gärdenfors & Högberg 2017). Typically, such learning happens by learners simply copying their models, through emulation or imitation (see Tomasello 1999).

Intentional teaching, however, goes beyond social learning. The capacity to understand that somebody else does not know how to do something, or does not know relevant facts, and that interacting with that person will increase their understanding or knowledge, is central to intentional teaching. This requires mindreading (e.g. Gärdenfors 2007), or theory of mind (e.g. Tomasello 1999), which in this context means the sharing and representing of others' mentalities. Even though non-intentional teaching exists in other species, intergenerational cultural transmission of concepts or facts by intentional teaching is unique to modern humans (Gärdenfors & Högberg 2017).

Gärdenfors and Högberg (2017) define a variety of intentional teaching modes that require increasing

Table 2. Summary of teaching modes and their criteria (adapted from Gärdenfors & Högberg 2017, 196, table 1). Note that teaching
can be one-on-one, but is largely embedded in cultural settings, and should be understood in a context of a many-to-many relationship,
horizontally distributed within a generation and/or vertically between generations (d'Errico & Banks 2015).

Teaching mode	Definition	Communicative requirements
Non-intentional enhancement and/or non-intentional evaluative feedback	Facilitators are actively interacting with learners. Not to teach, but to facilitate actions. No intention of teacher or mindreading by teachers or learners is needed.	None/evaluative expression
Intentional evaluative feedback	During intentional evaluative feedback, teachers intervene with the behaviour of learners with the intention that they exhibit correct behaviour. Here teachers have an understanding of both their own and their learners' state of knowledge, and interact with a desire to have learners learn something. Learners need not employ any form of mindreading, but only react to the signals of their teachers.	Evaluative expression
Drawing attention	When drawing attention, the intention of teachers is that learners direct attention to something relevant in a learning situation. This is typically done by declarative pointing that involves directing the attention of learners toward a focal object. Hence, teachers need to understand what learners know and do not know, and interact with their learners with the purpose to change this. For this to happen joint attention is needed, that is, an understanding of shared attention on a target.	Pointing or gaze direction
Demonstrating	During demonstrating, teachers show learners how to perform a task or solve a problem. Among humans, this is a universal form of teaching. When demonstrating, the intention of teachers is that their learners exhibit the right actions in the correct sequences. It builds on mindreading capabilities, presumes that teachers understand the lack of knowledge in their learners, and that learners experience that there is something to learn. Hence, joint attention and joint intention is needed.	Demonstration
Communicating concepts	When communicating a concept, the intention of teachers is that learners perceive particular patterns pertaining to an object or an action. The prevailing way to teach concepts in modern societies is to use words that represent concepts, but other sounds or iconic gestures are also commonly used. This form of teaching relies on well-developed mindreading, as it presumes that learners understand that their teachers are intentionally using gestures or sounds as communicative signs, representing something not necessarily present or tangible in the teaching situation.	Iconic gesture or spoken words
Explaining relationships between concepts	Teaching by explaining relationships between concepts involves displaced communication and causality. Here the intention of teachers is to explain so that their learners understand the causal relationship between two or more abstracted concepts. This form of teaching relies on the advanced, modern human capacity for mindreading.	Displaced communication

capacities of mindreading and communication on the part of teachers and learners, interpreted from the archaeological record (Table 2). We here apply them for analysis of the 11 different techno-behaviours studied.

Thinking through capuchin rock pounding

Capuchin monkeys grasp hammerstones with both hands to pound on rocks lodged in alluvial deposits (Proffitt *et al.* 2016). The reason for the pounding remains unclear. One interpretation is that of aggressive display (Moura 2007). Observation of capuchin monkeys sniffing and licking freshly pounded stones suggests that the pounding is likely to be a way to obtain mineral nutrients from the rocks (Proffitt *et al.* 2016). We included both alternatives in one cognigram, as the actions do not differ.

The pounding activity results in surfaces with crush marks on the stones and rocks. Sometimes it results in the accidental production of conchoidally fractured flakes, morphologically transforming the hand-held stones into pieces that resemble rough cores. The flakes and cores, however, are not used for secondary tasks (Proffitt *et al.* 2016). The pounding behaviour can be seen as a use of proto-tools wherein the lodged rocks are used as passive (not

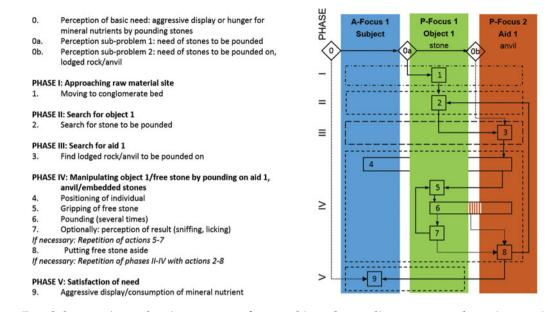


Figure 2. Encoded perception-and-action sequences for capuchin rock pounding as proto-tool use, i.e., passive anvil use (stone on stone percussion). (Cognigram based on Proffitt et al. 2016).

manipulated) anvils, and thus aids, to affect the stones pounded against them. Alternatively, it can be interpreted as the use of hand-held hammerstones as tools, used to affect the lodged rocks.

Capuchin rock pounding as proto-tool use

To perform the pounding activity, a monkey picks a stone and repeatedly hits a lodged rock (anvil). The anvil is not manipulated, but has an enhancing effect on the stone used for pounding it. No other strategies are needed. This task represents a single perception-and-action module and a single problem with two sub-problems, represented in three foci: the subject (need for display/nutrients), an object (the hand-held stone) and an aid (anvil) (Fig. 2). The subject represents the only active focus, whereas both the object and the aid remain passive. At its most complex, capuchin rock pounding, seen as proto-tool use, includes eight operational steps in five phases. An optional ninth step may include inspecting the resulting damage by sniffing or licking the hand-held stone. Once a stone is found, the only activity performed is recurrent pounding with no change in foci (Fig. 2). Sometimes the object is discarded, and another stone selected for a repeat performance.

In terms of expert cognition, the performance remains within a limited range of seemingly automatic responses. There is no evidence that capuchin monkeys learn this behaviour over an extended period or through extensive repetition, and no observations have been made to show that pounding accuracy varies between practicsed and nonpractised monkeys. There is no evidence of rapid or in-depth problem assessment, and the action sequence is too short to include interruption without memory loss. No learning of new materials is associated with the activity.

Individual causal understanding (Grade 1) is represented by the monkeys' perception that a stable, hard surface can be used as an aid to exert force on a hand-held stone, that such force will result in sound and/or damage to the stone, and that the damage can be observed by sniffing or licking stones used in this manner. Such understanding requires no complexity in cognitive processing. The monkey simply experiences its own agency, and learning takes place through individual conditioning. The fact that the pounding behaviour is observed amongst several monkeys in a group indicates that, at least partly, they have achieved cued dyadic-causal understanding (Grade 2), probably through mimicking each other's actions. We do not see any evidence of causal understanding beyond Grade 2.

The presence of basic Grade 2 causal understanding implies some social learning. There is no indication that capuchin monkeys teach each other to pound rocks, either non-intentionally or intentionally.

Capuchin rock pounding as tool use

The performance of capuchin rock pounding using a hammerstone is similar to that of a passive anvil as

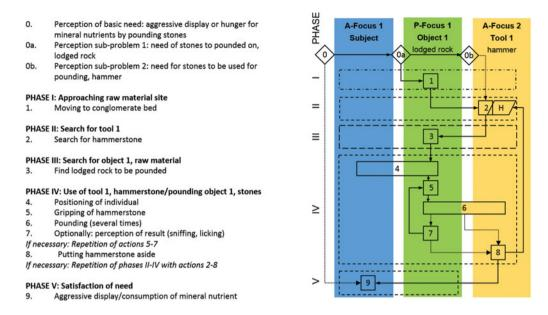


Figure 3. Encoded perception-and-action sequence for capuchin rock pounding as tool use, i.e., the use of hammerstones (stone on stone percussion). (Cognigram based on Proffitt et al. 2016.)

proto-tool use. The same number of modules (N = 1), problems (N = 1), sub-problems (N = 2), operational steps (N = 8 + 1) and phases (N = 5) are involved (Fig. 3). In this scenario, however, there is no passive aid. Instead, a tool (the hammerstone) is used to pound on the object (lodged rock/anvil) repeatedly with no other strategies involved. The task performed by the monkey again consists of three foci: the subject (need for display/nutrients), an object (anvil) and a tool. In this scenario there are two active foci (the subject and the tool) that are engaged simultaneously, with the tool actively affecting the object. Focus on the object remains passive. Repeating the performance represents no increase in the problem-solution distance even when one hammerstone is discarded for another. The only activity performed is recurrent pounding (Fig. 3).

We interpret the level of expert cognition for capuchin rock pounding as tool use the same as using a passive anvil as proto-tool. Although capuchin monkeys cracking nuts showed a skilful adjustment of their actions depending on the mass of the hammerstones (Liu *et al.* 2016), this cannot be said for using a hammerstone to pound stones. There is no evidence that the behaviour is learned over an extended period or through extensive repetition, that pounding accuracy increases with practice, or that rapid or in-depth problem assessment is applied. The action sequence is too short to facilitate interruption without memory loss. No learning of new material is involved and responses remain automatic.

Causal understanding is the same as for the proto-tool scenario. The active use of a hammerstone, however, may represent the initial, limited stages of self-awareness (included in Grade 3 causal understanding), where the monkey senses that a hand-held tool can be used as an extension of its body to accomplish a task more effectively. Indeed, in an experimental setup Borgo and colleagues (2013) showed that nut-cracking capuchin monkeys intentionally selected specific types of hammerstones. There is, however, no evidence that this understanding is accompanied by a perception of the self in the future or the past; neither is there any evidence of any of the other grades of causal understanding. Basic social learning is again implicated, but teaching is not necessary for this techno-behaviour.

Thinking through chimpanzee nut cracking

Wild apes have not been observed to perform intentional knapping (Whiten *et al.* 2009). Numerous other forms of tool use have, however, been recorded for non-human primates (Shumaker *et al.* 2011). Here we use an example of chimpanzees cracking *Panda oleosa* nuts, using a hammerstone and an anvil (Carvalho *et al.* 2008). Observations of wild chimpanzees performing nut cracking show variation between groups and reveal systems of stone-tool transport and rock selection (e.g. Arroyo *et al.* 2016). Still, the basic task is a repeated striking of a nut to crack the nutshell open, so that the seed within

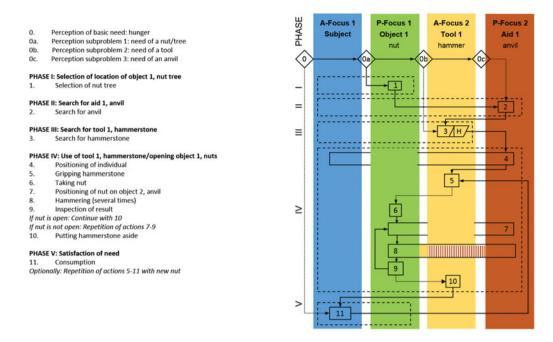


Figure 4. Encoded perception-and-action sequence without optional phases (minimal) for chimpanzees using hammerstones aided by in situ anvils to crack Panda oleosa nuts. (Cognigram based on Carvalho et al. 2008.)

can be retrieved and consumed. We do not consider cracking nuts with a hammerstone and anvil to be the use of a 'tool set', since the anvil is a proto-tool or aid (see Haidle 2012; but see Carvalho *et al.* 2008). The rare use of wedges to stabilize anvils for nut cracking is also not considered an example of a 'composite' technology (see Haidle *et al.* 2015 for definition). The wedges simply serve as aids, sometimes used *in situ* and sometimes transported to a nutcracking site, but never actively manipulated as tools (Haidle 2012).

For a chimpanzee to perform nut cracking, it must select suitable stones and transport them to, and place them in, the nut-cracking location (Mercader et al. 2002). In an experimental setup, Carvalho and colleagues demonstrated that wild chimpanzees systematically selected tools, a hammerstone and/or an anvil, with individually preferred properties (Carvalho et al. 2008). Excavation has revealed spatial layout arrangement of nut-cracking sites where chimpanzees repeatedly worked in areas focused around the same immobile anvils, but sometimes substituting hammerstones (Mercader et al. 2002). It has been suggested that early hominins discovered the mechanisms of stone knapping as a result of flakes that unintentionally fractured from hammerstones or anvils used for pounding tasks (Marchant & McGrew 2005). How such unintentional flaking was transformed into intentional knapping is not yet known, and wild

chimpanzees have not been recorded to use such accidental flakes for any subsequent tasks.

We distinguish between two nut-cracking scenarios: 1) a minimal performance with nut cracking on a passive anvil surface, where nuts and hammerstone are brought to a naturally occurring hard surface for cracking. Here, none of the optional phases sometimes observed during chimpanzee nut cracking are included, representing the most basic form of this techno-behaviour; 2) a maximal scenario, with chimps manipulating the anvil using a wedge to stabilize/ position it, representing the most complex technobehaviour observed for nut-cracking chimpanzees.

Chimpanzee nut cracking—minimal

Performing the basic task of nut cracking, chimpanzees have to find a location with an anvil and collect nuts and a hammerstone. Once everything is assembled, they have to position a nut on the anvil and hammer it until the shell is cracked. They repeat the process for each nut during a non-modular performance. Our cognigram for the simplest nutcracking scenario (Fig. 4) shows that it can be broken down into one problem (basic need for food) and three sub-problems (need of a food source: nuts, a tool: hammerstone and a technological aid: anvil). Thus, four foci are involved; two are active (i.e. the subject with its need for food, and the tool), and two remain passive (the object and the aid). Eleven operational steps in five phases are needed to complete the task, and if subsequent nuts are cracked during the same session, steps 5–11 are repeated for each nut. The only direct (active) effect is that of the hammer on the nut placed on the anvil.

Considering expert cognition, success is only achieved through tedious repetition. Novice nut crackers require up to four years to master the activity-if at all (Boesch 1991). Expert nut crackers are more accurate than novices. To perform the task well, a chimpanzee must develop a good understanding of how to position nuts on the anvil so that the hammer blow becomes successful. It must also move the hammer-holding arm in accordance with how the nut is positioned (Visalberghi et al. 2015). Such observations indicate the ability to assess a problem rapidly, but no in-depth problem assessment is required. The action sequence is too short for interruption without memory loss. The hammering performance remains limited to a narrow activity domain. For example, chimpanzees have never been observed using their nut-cracking skills to retrieve other resources, so that there is no learning of new materials. Once the task is mastered, the chimpanzees execute it mostly automatically with little active attention.

Individual causal understanding is a requirement. Cued dyadic-causal understanding is evident in the fact that young chimpanzees seem to understand that by mimicking expert crackers, they too might be able to access the food source. Conspecific mindreading is represented at a basic level on the rare occasions when a mother helps her infant to improve its hammer grasp (Boesch 1991). Using the hammerstone also implies limited self-awareness, a trait associated with this level of causal reasoning. Transporting of nuts and/or hammerstones to the anvils indicates basic, short-term planning skills awareness of the self in the immediate future. There is no evidence of causal understanding beyond the basic stages of Grade 3.

The aptitude for enhancing another's performance and for non-intentional evaluative feedback can be assumed for nut-cracking chimpanzee mothers who assist their infants by correcting their hammer grasps. They are therefore capable of evaluative expression. Whereas joint attention is required, the teaching in this scenario still lacks the joint intention required for drawing attention to or demonstration of an action sequence. There is no communicating of concepts or relational explanations.

Chimpanzee nut cracking—maximal

Here we assume that hammerstones and anvils are transported to the food source, i.e. the nut tree, and that a wedge is collected and used to position/ stabilize the anvil. The cracking follows the same sequence as described above (phase IV in Fig. 4 and phase X in Fig. 5). The performance is non-modular with one problem, but can have up to four sub-problems, and the problem-solution distance is extended to 11 phases. With maximal nut cracking, the chimpanzees use one tool (hammerstone), but employ up to two technological aids (anvil and wedge). The wedge enhances the position of the anvil, and the anvil enhances the effect of the hammerstone in cracking the nut. The process requires five foci: two are active (subject and tool) and three remain passive (two aids and object). Up to 20 operational steps are facilitated in the 11 phases.

Expert cognition is very similar to the minimal scenario. It requires several years of practice, success depends on incessant repetition and expert nut crackers are more accurate than novices. In the maximal scenario, however, the expert chimpanzee not only understands how to position nuts on the anvil effectively and to move its arm accordingly, but also understands how to position and stabilize the anvil. The latter can be seen as some depth (although limited) in problem assessment. The action sequence is too short for interruption without memory loss. There is no evidence for learning new material, the performance remains limited to nut cracking, and experts execute their actions automatically, with little or no active attention.

The same grades of causal understanding are required as for the minimal scenario. Even the use of wedges as passive stabilizing aids can be explained through the experience of own agency and *via* learning by conditioning, i.e. Grade 1 causal understanding, and if imitated, it would imply cued dyadic-causal understanding (Grade 2). Using the hammerstone can be seen as a limited form of selfawareness. Planning skills are slightly extended, represented by the inclusion of the wedge option, but there is no evidence of causal understanding beyond some basic stages of Grade 3 self-awareness.

Because no teaching has yet been recorded in association with chimpanzees using wedges to stabilisze anvils for nut cracking, the teaching skills for this techno-behaviour are assumed to be the same as described for minimal nut cracking.

Thinking through Lomekwi 3 passive hammer flake production

The Lomekwian knappers used hefty cobbles and nodules to produce irregular flakes from asymmetrical cores (Harmand *et al.* 2015; Lewis & Harmand

Cognition




Figure 5. Encoded perception-and-action sequence with optional phases (maximal) for chimpanzees using hammerstones, aided by collected anvils and wedges, to crack Panda oleosa nuts. (Cognigram based on Carvalho et al. 2008.)

2016). These flakes were detached from a single face of the core and not modified or retouched. Knappers seem to have combined 'core reduction and battering activities and may have used artefacts variously: as anvils, cores to produce flakes, and/or as pounding tools' (Harmand et al. 2015, 313). Although it is not known what the flakes were used for, possible cut marks reported on bones from the 3.39-million-year-old site at Dikika, Ethiopia, allude to the ancient use of sharp flakes as cutting tools (McPherron et al. 2010). Here we accept that flakes were used as cutting tools to assist early hominins in scavenged meat procurement and consumption.

Flake use

Hominin flake production and the subsequent use of the flakes might imply technological modularity. To avoid repetition and the inflation of cognitive interpretation, we encode flake use as a discrete module, especially since naturally occurring sharp rock slivers or accidentally produced flakes might have been used as tools. Flake use to procure/process meat represents the problem of hunger, with two subproblems (need of meat and need of cutting tool), encoded in three foci. During flake use, two foci are active: the subject with its need to satisfy hunger and the activated flake tool. The object (carcass) remains passive. The performance is facilitated in six phases with eight operational steps. The flake directly affects the carcass during use (Fig. 6).

Novice meat cutters probably did not require much repetition to master the task. Once thumbs and fingers were capable of a tight grip (e.g. Key & Dunmore 2015), cutting meat with a stone sliver

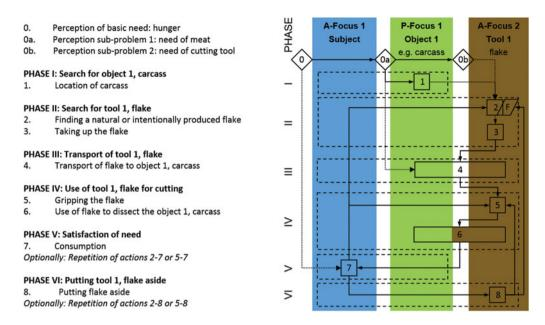


Figure 6. *Encoded perception-and-action sequence for the independent use of a natural or intentionally produced flake as a tool.*

requires little practice. The accuracy of cutting or butchery activities with flakes, however, probably increased with practice. We suggest that problem assessment during the activity is rapid, but not in depth. The cutting actions are too short to be affected by memory loss during interruption. If only meat was cut, there is no rapid learning of new material, whereas cutting a range of materials would imply learning of new materials. The same applies to the expert cognition criterion of activity narrowness. In the case of early hominins, direct evidence for such behaviours remains speculative at best, and our stance is to revert to the simplest possible interpretations. In this instance, it would exclude the rapid learning of new materials and suggest limitation to narrow domains of activity, accompanied by experts responding automatically and with little active attention once they mastered cutting meat with a flake.

For hominins to use flakes effectively as cutting tools, Grade 1 causal understanding is represented by their perception that a carcass becomes more accessible by cutting it into portions. For flake use to become a standard practice in our genus, Grade 2 causal understanding had to be well developed. Thus, we can assume that some hominin groups quickly grasped that the action of another causes an effect that they could emulate by performing the same action. They were therefore able to understand the agency of conspecifics. Further, when one individual observes the use of a cutting tool by another to satisfy hunger, and proceeds to replicate the behaviour, a basic notion of another's intentions is reflected (i.e. basic shared attention/intention) as described for Grade 3 causal understanding. Flake use also represents limited self-awareness, and if flakes were transported, short-term planning, i.e. the perception of self in the immediate future, is implied. These are both aspects of Grade 3 causal understanding, but do not signal any sophistication in such reasoning.

Whereas social learning is inherent in the use of stone tools across generations, teaching associated with using flakes to cut is less obvious. Non-intentional teaching through enhancement could, however, have been involved. An example would be one individual providing another with access to a flake when needed. No mindreading is necessary, but empathy would help. Such provision behaviour could help explain the increasing need, production and use of stone tools throughout the Earlier Stone Age. However, because the performance can be mastered through copying, possibly expedited through nonintentional teaching, no intentional teaching needs to be involved.

The Lomekwi 3 passive hammer technique

The passive hammer technique is an example of proto-tool use during which knappers remove flakes by directly acting on the nodule as the object, striking it on an appropriate aid (location/anvil), normally a stationary rock or large movable stone (Pargeter & Duke 2015). Using this technique, the Lomekwian

Cognition

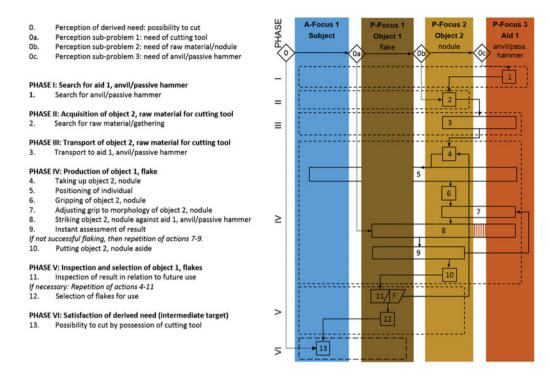


Figure 7. Encoded perception-and-action sequence for flake production with the passive-hammer technique at Lomekwi 3. (Cognigram based on Harmand et al. 2015 and Lewis & Harmand 2016.)

knappers needed to select a nodule (intended as core) and a suitable anvil. They would then hold the nodule/core in both hands and bash it against the anvil. The blow must be positioned appropriately to facilitate flake detachment upon impact.

Flake production with the passive hammer technique consists of a single problem and three sub-problems, represented in one active and three passive foci (Fig. 7). During production, the active subject focus is the need for a cutting tool; both the nodule and the subsequent flake remain passive objects, as does the anvil serving as proto-tool. The perception-and-action sequence is completed in 13 operational steps, grouped in six phases. There is no direct effect of an active focus on a passive object; instead, the anvil has an effect on the nodule to produce what will be used later as an active tool. The activity of hitting the core against the anvil is repeated (operational steps 4-11 in Fig. 7), while the core might be slightly repositioned in the hands of the knapper for each hit. Variations in the operational steps are therefore discrete, represented by flake selection and the potential repositioning of the nodule/core.

It takes some time and repetition to become an expert in passive hammer knapping (e.g. Stout *et al.* 2015). Once expertise has been reached, knappers

would probably be able to perform with relative accuracy and reliability. Problem assessment for expert passive hammer knappers would be rapid (e.g. a quick assessment of the next best angle from which to produce a flake), but the activity does not require any in-depth problem assessment and is too short-lived to be hampered by memory loss when interrupted. Limited learning of new material is involved, as only stone is knapped in this manner, perhaps using different rock types. The performance is therefore limited to a narrow domain of activity and expert responses will automatically facilitate the small variations needed to complete the task successfully, such as dealing with variation in the natural shape and angles of nodules.

Causal cognition for passive hammer flake production can be facilitated within the first two grades. Assembling nodules and anvils indicates limited awareness of the self in the immediate future touching on Grade 3 causal understanding. Whereas social learning is implied by the fact that flake production became a pan-*Homo* technobehaviour, we do not know whether any form of teaching was involved in early passive hammer flaking. The technique is easy to imitate—through trial and error a novice will eventually succeed. No strategic judgements about planned actions are




Figure 8. Encoded perception-and-action sequence for flake production with the passive-hammer technique at Lomekwi 3 and immediate subsequent flake use—non-modular sequence.

necessary (see discussion in Stout *et al.* 2015). Though teaching would have accelerated and improved the learning process, it was probably not essential for this techno-behaviour.

Passive hammer and flake use-non-modular

The intentional production of flakes is bound to their use as cutting tools. This link can be reconstructed in a non-modular and a modular way. In the nonmodular way, the subject perceives hunger and the subsequent need of a cutting tool and actions necessary to produce it as a single sequence. The production and use processes are the same as described for the separate perception-and-action sequences (Figs. 6 & 7), but the combination of activities results in an extended time line and/or problem-solution distance. The basic problem is to satisfy hunger, addressed by solving four sub-problems (Fig. 8), i.e. finding a carcass, finding a nodule, finding an anvil and producing a flake for cutting meat. The need to satisfy hunger and the cutting tool both require active attention/foci, whereas the anvil, nodule and carcass remain passive. Nineteen operational steps are executed in seven phases to complete the task,

with the anvil affecting the nodule passively and the flake actively affecting the carcass. Multiple flakes can be produced by repeating some of the operational steps (steps 4–11 in Fig. 8).

Expert cognition is mostly the same as described for flake production using the passive hammer technique only, but we see some combination with another field of expertise when a stone knapper switches activities and starts cutting meat, representing two different activity domains. This indicates that the performance is less narrow, but expert execution can still be accomplished automatically with little or no active attention. With regard to causality, we see a small increase in planning depth, i.e. self-awareness in time. The modes of teaching remain the same as inferred for flake use and the passive hammer technique performed separately.

Passive hammer and flake use-modular

The modular way of linking the processes of production and use of flakes assumes a decoupling of the intermediate target of having a tool from the satisfaction of the basic need with this tool. Flake production is not only perceived as part of the perception-

Cognition

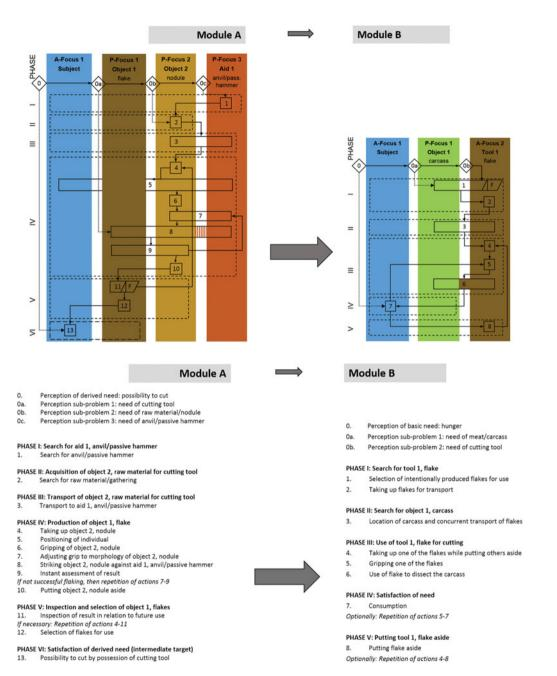


Figure 9. Encoded perception-and-action sequence for flake production with the passive-hammer technique at Lomekwi 3 and future intended flake use—modular sequence.

and-action sequence to fulfil the satisfaction of the current need 'hunger', but can be trained and executed separately. The shift from non-modular to modular is probably slight. However, once understood and increasingly performed, this shift could have eased learning as well as the application of parts of the sequence as modules in other contexts.

In its simplest manifestation, the individual is focused first on tool production and then on its use to fulfil a need. This represents a hierarchical staggering of perception-and-action sequences where more than one problem is addressed in separate, but subsequently linked performances. The time dimension becomes more pronounced, because the one action is further separated in time from the other, compared to the previous scenario. There are two distinct problems, the first resolved through three sub-problem solutions and the second by two (Fig. 9). Cumulatively, 21 (13 + 8) operational steps are needed to complete the two performances during

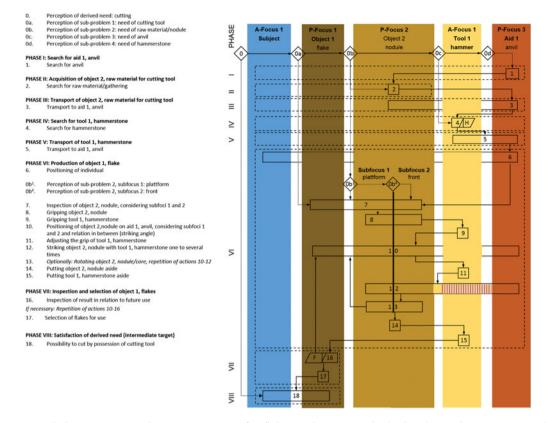


Figure 10. Encoded perception-and-action sequence for flake production with the bipolar technique at Lomekwi 3. (Cognigram based on Harmand et al. 2015 and Lewis & Harmand 2016.)

which three active (1 + 2) and four (3 + 1) passive foci are used. The series of operational steps are facilitated in 11 phases.

Not much practice is needed to develop the skill of cutting meat with a flake, but the passive hammer knapping technique probably requires some time and practice to master. In both tasks, accuracy and reliability will increase as expertise develops. Experts will make rapid assessments of their subproblem sets, and the depth of these assessments decreases slightly with a reduced time dimension for each of the tasks when performed separately. Yet the overall time depth of the whole process may increase markedly. Performers can probably be interrupted between the two tasks with little or no loss of information, i.e. the two memory chunks (how to produce a flake and how to use a cutting tool) can easily be linked into a chain of actions. Because tool production is decoupled here from the need to cut flesh to still the basic need of 'hunger', the learning of new material can also include the application of the tools in a cutting action on other items than flesh. Once mastered, expert responses are automatic, performed with little active attention.

Again, we see an increase in self-awareness through time when flakes are produced and used in a modular manner. This aspect of Grade 3 causal understanding therefore seems to undergo continuous expansion in small increments, whereas the other aspects of this grade (including the understanding of another's mind) do not require much development to perform the two tasks in series. There is no need for teaching, but social learning is apparent in the continuation of the behaviours through time. Although the bits to learn become smaller in the modular way, the link between production and tool use is probably not as evident as in the non-modular way and may require an additional learning process.

Thinking through the Lomekwi 3 bipolar flake production

At Lomekwi 3, the knappers also used a bipolar technique (Harmand *et al.* 2015; Lewis & Harmand 2016). With this technique, the nodule/core is placed on an anvil, and the blow delivered with a hammerstone impacts vertically. On impact, the distal end of the core is compressed against the anvil, resulting in flake detachment from the core, both on the part struck by the hammerstone and the part compressed against the anvil (Pargeter & Duke 2015).

Although technological attributes show that the knapping actions were poorly controlled (Harmand et al. 2015), to detach series of adjacent flakes repeatedly, the Lomekwi 3 knappers must have positioned the core with one hand simultaneously with hitting it with the hammerstone (Harmand et al. 2015; also see Lewis & Harmand 2016). Shott and Tostevin (2015, 378) point out that this requires control of three objects (not to be confused with our use of the word 'object' in the cognigrams): 'the hand holding the core (object 1) can vary the fracture mechanics by adjusting the orientation of the core relative to the anvil (object 2) while the percussion hand [...] deliver[s] the blow from the hard hammer (object 3)'. Thus, knappers must learn to move their hammer-wielding arm in accordance with how a core is positioned, and to apply the correct amount of force. They must also learn good holding positions for the core. It is therefore crucial for knappers to understand platform orientation and to be able to coordinate the specific bimanual aspects of bipolar knapping (see Bril et al. 2015).

Lomekwi 3 bipolar technique

The Lomekwian bipolar technique is an example of tool use with a single problem (the need to cut), addressed in the solution of four sub-problems (needs of hammerstone, anvil, raw material to knap and cutting tool) (Fig. 10). These problems are represented by two active foci (the subject and the hammerstone/tool) and three passive foci (anvil/ proto-tool/aid, nodule/passive object and resulting flake). We now see the introduction of two sub-foci directed towards the passive focus on the nodule (object 2 in the cognigram and sub-problem 2 in the description: Fig. 10). These represent an awareness of the platform angle to be struck $(0b^1$ in Fig. 10) and of controlling the front of the nodule for successful flake detachment ($0b^2$ in Fig. 10). The performance consists of 18 operational steps facilitated in eight phases. The anvil has a passive effect on the active effect that the hammerstone has on the nodule.

Novices require time and practice to master this knapping technique and it takes expertise to perform with accuracy and reliability. Experts would be able to make rapid assessments of problems associated with raw material, and the depth of problem assessment is increased by the necessity to achieve the correct striking angle, core face aspect and force. Because the performance is short-lived and continuous, we do not see evidence of experts being able to retain memory during interruption. 'New' material might be represented by variation in rock type/quality. The performance is thus limited to a narrow domain of activity, and responses to problems become automatic with expertise.

Grades 1 and 2 causal understanding are necessary for bipolar knapping. Some (probably more than very basic) self-awareness (Grade 3 causal understanding) is necessary for the bimanual manipulation of objects and for assessing the correct amount of striking force. Duke and Pargeter (2015) demonstrated that this basic knapping technique requires skill to perform, and that it is not possible to master without being taught by an experienced knapper. This observation implies some mindreading of others, during which some attention and intention is shared in the context of Grade 3 causal understanding (conspecific mindreading).

Based on experimental observations (Duke & Pargeter 2015), we assume that at least the nonintentional teaching modes of enhancement and evaluative feedback were in play, as well as a level of intentional evaluative feedback. Finley (2008) suggested that the position of the hand holding a bipolar core might obscure a direct view of the reduction technique from an observer. This would make the bipolar technique difficult to imitate accurately. Hence, we suggest that this technique probably required a teacher to draw attention to the different objects and their aspects that have to be controlled. This denotes joint attention and, at a minimum, necessitates pointing and/or gaze directing to communicate intention.

Bipolar knapping and flake use—non-modular

When bipolar flakes are produced in a non-modular sequence starting with the subject's perception of 'hunger' and its fulfilment as final target, it represents a single problem that is solved in five sub-problems (Fig. 11). Three active foci are in play (subject, hammerstone, flake), and three passive foci (nodule, anvil, carcass), but one of the passive foci requires attention on two sub-foci. For the activity to be completed, 24 operational steps take place in 10 phases, resulting in a slightly extended perception-and-action sequence compared to bipolar knapping only. Here two separate tools are actively used to achieve the ultimate goal of cutting meat, with the anvil as a passive aid.

Expert cognition is the same as for the bipolar knapping performance alone, but having to process both stone and meat in a single sequence expands the learned material and range of activities slightly. Causal cognition requirements remain within the first three grades, with only a small increase in planning depth. No additional teaching modes are

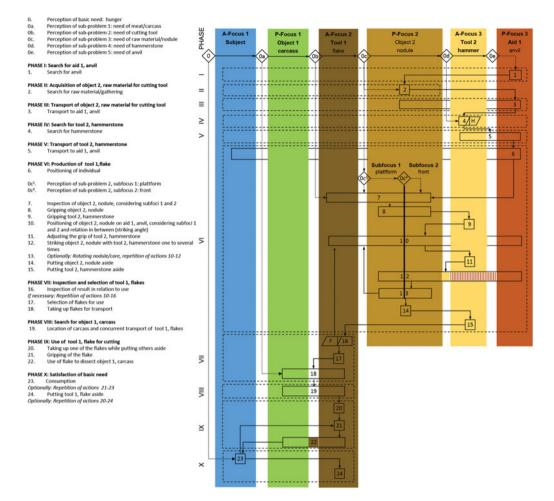


Figure 11. Encoded perception-and-action sequence for flake production with the bipolar technique at Lomekwi 3 and immediate subsequent flake use—non-modular sequence.

necessary compared with what we have suggested for bipolar knapping.

Bipolar knapping and flake use—modular

When bipolar flakes are produced and transported to a carcass, or used at a later stage, the perceptionand-action sequence becomes bi-modular. Here we see the need to resolve two problem sets through their respective sub-problem solutions, four subproblems for the knapping and two for the cutting, represented by their respective active (N = 2 + 2) and passive (N = 3 + 1) foci, including the two sub-foci (Fig. 12). The process requires the execution of 26 (18 + 8) operational steps in 13 (8 + 5) phases, and the active manipulation of two different tool types, one produced before it could be used.

Apart from an increase in time and planning depth, which translates as an increase in the awareness of the self through time, causal understanding, levels of expert cognition and modes of teaching are the same as described for the bipolar knapping performance only. Although the bits to learn become smaller in the modular way, the link between production and use of the tool is probably not as evident as in the non-modular way and may require an additional learning process. However, this can be mastered with the modes of teaching mentioned in the nonmodular variant. Thus, to summarize, if/when bipolar flakes produced at Lomekwi 3 were transported and/ or used some time after their production, we suggest that the hominins that did so had the necessary thinking/cognitive abilities that enabled them to:

- Repeat actions to achieve success and to perform with increased accuracy;
- Make rapid problem assessments with some depth (but not in-depth);
- Probably be interrupted during short action chains (bi-modular) without the loss of information;
- Learn some (although limited) new materials;

Cognition

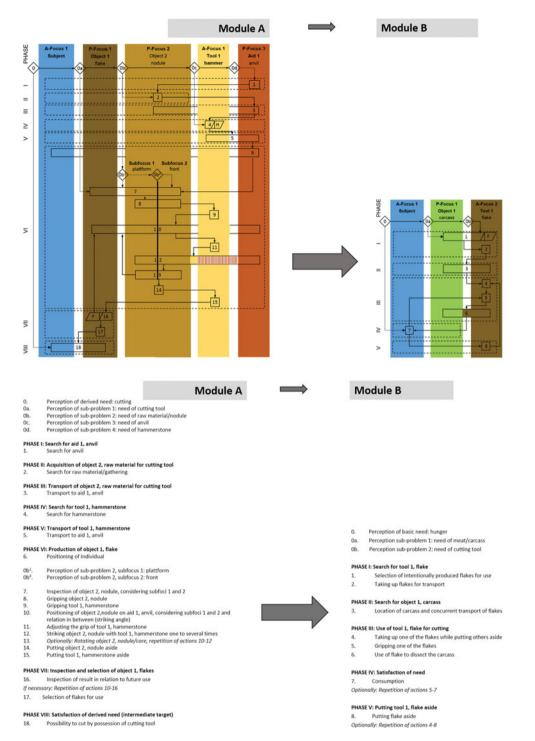


Figure 12. Encoded perception-and-action sequence for flake production with the bipolar technique at Lomekwi 3 and intended future flake use—modular sequence.

- Deal with two activity domains in a single/ bi-modular sequence;
- Automatically respond to variation in their activity sets without requiring much active attention;
- Perceive a direct connection between themselves and the effect that their force exerts;
- Understand that the actions of others cause effects that can be mirrored by acting in the same manner;
- Have adequate self-awareness to understand that a tool could be used to increase the body's ability for problem solution and have a basic awareness

of the self in the immediate future, and some understanding of the desires and beliefs of their conspecifics;

- Learn socially through emulation and imitation;
- Teach non-intentionally through enhancement and non-evaluative feedback;
- Teach intentionally through evaluative feedback by correcting the behaviour of learners and through evaluative expression;
- Probably teach through drawing and sharing attention through pointing or gaze direction.

Comparative discussion

Thus far, our analyses have been group-specific, yet it is key to understand that our approach is applicable across species and contexts. Below, we therefore compare the techno-behaviours directly without always referring to the groups that performed them.

Whilst variation in cognigrams (Table 3) alone cannot be seen as a direct 'measure of cognition' (Haidle 2014), it does inform on some aspects related to cognition: a) the ability of the mind to focus simultaneously on the manipulation of a number of items (item-attention range); b) problem-solution distance (e.g. Lombard & Haidle 2012); and c) the maximum attention span required to complete the longest phase within each techno-behaviour. Variability between some of the elements and their relationships can thus be used to hypothesize about factors that influenced the evolutionary trajectories of some techno-behaviours.

The ability to focus simultaneously on the manipulation of a number of items (Fig. 13) can be interpreted as the maximum item-attention range (the range of items that a subject holds in mind) at one time for a certain performance. In rock pounding as proto-tool use and passive hammer knapping, the subject only focuses on the object, the stone to be pounded or flaked; once chosen, the aid is not taken into account specifically. Assuming that capuchins use hammerstones as tools, we can argue that they keep an eye on the consequences of such use. Even if they do not actively control the object to be affected, they are aware of the tool and the object at the same time.

During minimal nut cracking, subjects control nut and hammer one after the other, but the attention is simultaneously on both. When wedges are used to adjust the anvil, subjects first focus on these two objects, and in the subsequent nut-cracking sequence, the attention is centred on nut and hammerstone. The use of a flake to cut something encompasses the manipulation of the tool and the awareness on where to cut. Thus, in cutting processes two things are simultaneously in focus.

The combination of passive hammer knapping and the use of the resulting flake to cut represents a sequence of: a) knapping with focus on one item only, and b) using the resulting flake to cut with the awareness of two items. The sequencing in nonmodular as well as in bi-modular performance is comparable to adjusting the anvil with a wedge followed by nut cracking.

A special case is present in bipolar knapping where the focus is on two items, which are manipulated simultaneously. The nodule has to be monitored regarding both platform and front as sub-foci, while the hammerstone has to be controlled in adequately striking the platform (Figs. 11 & 12). In addition to an extension of the item-attention range up to three variables (nodule platform, nodule front, hammerstone), two hands manipulating different things at the same time increase the motor control. The combination of bipolar knapping and subsequent flake use represents a sequence similar to those in the maximum nut-cracking performance, and in passive hammer knapping followed by flake use. We therefore suggest that, once established, the extension of the item-attention range (as in the bipolar knapping technique) supported different kinds of tool performances, with training effects and mutational enhancement gradually impacting on cognitive evolution.

Problem-solution distance, or the ability to plan, can be interpreted as the aptitude to chunk and chain memory units without the loss of information. When we compare the numbers of problems, sub-problems, operational steps and phases (Table 3; Fig. 14), we see a direct correlation between perceived subproblems and operational steps, i.e., the greater the number of sub-problems, the greater the number of operational steps required to complete the sequence. By arranging the 11 techno-behaviours in our sample from the smallest to the largest number of subproblems and operational steps in our interpretation, variations between the problem-solution distances are revealed (Fig. 14). Flake use has the shortest distance, followed by pounding with proto-tools, pounding with tools and minimal nut cracking. Passive hammer knapping, bipolar knapping and the non-modular passive hammer + flake use scenarios all have shorter problem-solution distances compared to maximal nut cracking. Bi-modular passive hammer + flake use, non-modular bipolar knapping + flake use and bi-modular bipolar knapping + flake use respectively represent the most extended problem-solution distances.

221

	Rock pounding as proto-tool use	Rock pounding as tool use	Nut cracking/ minimal	Nut cracking/ maximal	Flake use	Passive hammer technique	Passive hammer+ flake use/ non-modular	Passive hammer+ flake use/ bi- modular	Bipolar technique	Bipolar+ flake use/ non-modular	Bipolar+ flake use/ bi-modular
Problem/s	1	1	1	1	1	1	1	2	1	1	2
Sub-problem/s	2	2	3	3 + 1 = 4	2	3	4	3 + 2 = 5	4	5	4 + 2 = 6
Sub-foci	0	0	0	0	0	0	0	0	2	2	2
O-step/s	8+1=9	8+1=9	11	20	8	13	19	13 + 8 = 21	18	24	18 + 8 = 26
Tool/s	0	1	1	1	1	0	1	0 + 1 = 1	1	2	1 + 1 = 2
Aid/s	1	0	1	2	1	1	1	1 + 0 = 1	1	1	1 + 0 = 1
Composition	0	0	0	0	0	0	0	0	0	0	0
Symbiosis	0	0	0	0	0	0	0	0	0	0	0
P-foci	2	1	2	3	1	3	3	3 + 1 = 4	3	3	3 + 1 = 4
A-foci	1	2	2	2	2	1	2	1 + 2 = 3	2	3	2 + 2 = 4
N-foci	0	0	0	0	0	0	0	0	0	0	0
Enhancing effect of P-foci	1	0	1	2	0	1	1	1 + 0 = 1	1	1	1 + 0 = 1
Effects of A-foci	0	1	1	1	1	0	1	0 + 1 = 1	1	2	1 + 1 = 2
Phases	5	5	5	11	6	6	7	6 + 5 = 11	8	10	8 + 5 = 13
Max. item-attention range	1	2	2	2	2	1	2	2	3	3	3
Modules	1	1	1	1	1	1	1	2	1	1	2
Total encoded elements	24	25	31	50	26	31	43	54	46	58	68

Table 3. Number of units presented in the cognigrams based on our interpretation of the perception-and-action sequences associated with each techno-behaviour.

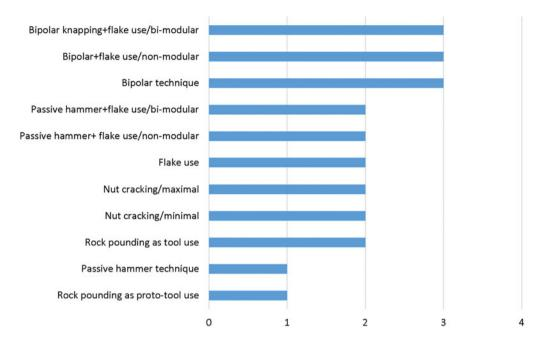


Figure 13. Ranking of the maximum item-attention range (range of items a subject can hold in mind at once during each of the performances in our analysis) based on our interpretation of the perception-and-action sequences associated with each techno-behaviour.

Thus, it would appear that the Lomekwian knappers were able to handle longer problemsolution distances compared to pounding capuchin monkeys and nut-cracking chimpanzees (Fig. 14). Chimpanzees using wedges to stabilize anvils within their nut-cracking performance, however, are able to

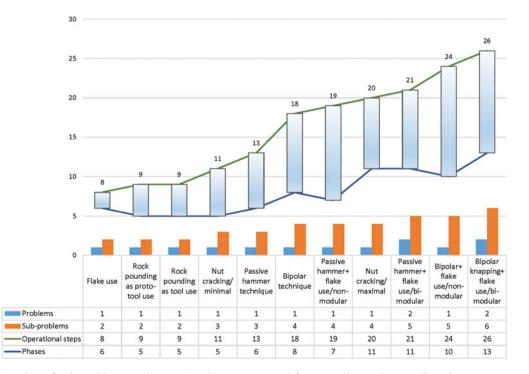


Figure 14. Number of sub-problems and operational steps arranged from smallest to largest (based on our interpretation of the perception-and-action sequences associated with each techno-behaviour) to assess variation in problem-solution distance.

Cognition

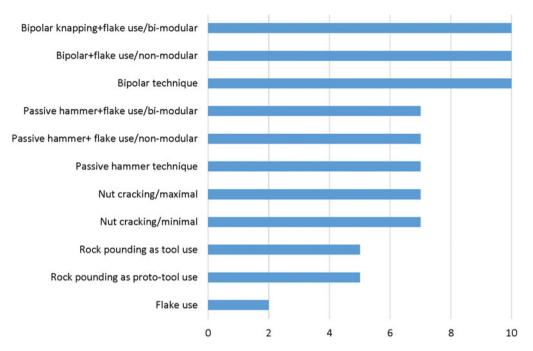


Figure 15. *Interpretation of the maximum attention span required for each techno-behaviour based on its most extended phase.*

'out-plan' some of the Lomekwian knapping performances. Based on our interpretation, we suggest that evidence for such behaviour in the hominin past may be able to contribute to discussions about their cognitive evolution.

Within any given phase of a techno-behaviour, clusters of actions have to be executed as a unit, or when interrupted, started again with the first action of the phase. Our hypothesis is that the most extended phase (with the most operational steps) performed within a techno-behaviour reflects the maximum attention span for each techno-behaviour (Fig. 15). For example, in the case of capuchin rock pounding as tool use (Fig. 3), phase IV with five operational represents the techno-behaviour's steps most extended phase-and therefore the maximum attention span for this behaviour. On the other hand, during all the bipolar performances (Figs. 10–12), we see that phase VI with 10 operational steps represents the most extended phase. Based on this interpretation, the passive hammer behaviours do not require greater attention spans than the two nut-cracking scenarios. The bipolar knapping performances, on the other hand, all require relatively long attention spans to complete the tasks successfully. We suggest that this might reflect a pull factor for growing attention spans in primate techno-behaviours.

To help guide comparative discussion, we use a scoring system to rank the techno-behaviours in

terms of expert cognition, causal cognition and modes of teaching (Tables 4–6). The scoring systems for each table is explained in the accompanying heading. Details for our interpretations have been discussed in the 'approach' and 'thinking through' sections above, so that we now only present our summative readings for the techno-behaviours in the context of each model.

Our best-fit interpretation is that the two pounding behaviours display very little in terms of expert cognition (Fig. 16). In fact, such performances only conform to the narrow field of activity and automatic response categories (below the double line in Table 4), requiring none of the other cognitive skills associated with this kind of cognition. In this analysis, flake use and passive hammer knapping are equally ranked below the two nut-cracking performances. Maximal nut cracking slightly outranks the minimal performance, and bar the passive hammer technique, all the hominin knapping behaviours outrank nut cracking (Fig. 16). Analysed in detail and considering each of the seven characteristics of expert cognition separately, the comparison of the different percussive techniques reveals more differences than previously described (Wynn et al. 2017, 30-34). Still, there is no apparent qualitative leap. Rather, based on our approach, a gradual extension of the different aspects of expert cognition can be recorded. We suggest that our analysis demonstrates the increasing **Table 4.** Interpretation of expert cognition, based on what is known or can be reasonably argued for each techno-behaviour. The lowest score is 0 and the highest 5 with a 'probably' scored at 3, with grades of variation in between as indicated in the table. Note that the two categories below the double line are scored in reverse, i.e., a low score for presence, and a higher score for less narrow or less automatic responses. The techno-behaviours are then ranked from lowest to highest scoring.

	Rock pounding as proto-tool use	Rock pounding as tool use	Nut cracking/ minimal	Nut cracking/ maximal	Flake use	Passive hammer technique	Passive hammer +flake use/ non-modular	Passive hammer + flake use/ bi- modular	Bipolar technique	Bipolar+ flake use/ non- modular	Bipolar+ flake use/ bi-modular
Require extended, repeated learning period	No 0	No 0	Yes 5	Yes 5	No 0	Probably 3	Probably 3	Probably 3	Yes 5	Yes 5	Yes 5
Increased accuracy	No 0	No 0	Yes 5	Yes 5	Probably 3	Probably 3	Probably 3	Probably 3	Yes 5	Yes 5	Yes 5
Rapid, in-depth problem assessment	No 0	No 0	Rapid, not in-depth 1	Rapid, limited depth 2	Rapid, not in-depth 1	Rapid, limited depth 2	Rapid, limited depth 2	Rapid, some depth 3	Rapid, some depth 3	Rapid, some depth 3	Rapid, some depth 3
Interruption without memory loss	No 0	No 0	No 0	No 0	No 0	No 0	No 0	Prob. 3	No 0	No 0	Probably 3
Rapid learning of new material	No 0	No 0	No 0	No 0	Probably 3	Very limited 1	Some 4	Some 4	Very limited 1	Some 4	Some 4
Narrow activity	Yes 1	Yes 1	Yes 1	Yes 1	Probably 3	Yes 1	Less narrow 4	Less narrow 4	Yes 1	Less narrow 4	Less narrow 4
Automatic response with little active attention	Yes 1	Yes 1	Yes 1	Yes 1	Yes 1	Yes 1	Yes 1	Yes 1	Yes 1	Yes 1	Yes 1
Total score	2	2	13	14	11	11	17	21	16	22	25

	Rock pounding as proto-tool use	Rock pounding as tool use	Nut cracking/ minimal	Nut cracking/ maximal	Flake use	Passive hammer technique	Passive hammer+ flake use/ non-modular	Passive hammer+ flake use/ bi- modular	Bipolar technique	Bipolar+ flake use/ non- modular	Bipolar+ flake use/ bi-modular
Grade 1	Yes	Yes	Yes	Yes	Yes	Yes	Yes	Yes	Yes	Yes	Yes
	5	5	5	5	5	5	5	5	5	5	5
Grade 2	Partly	Partly	Yes	Yes	Yes	Yes	Yes	Yes	Yes	Yes	Yes
	1	1	5	5	5	5	5	5	5	5	5
Grade 3	No 0	Limited self-awareness 1	Limited self-awareness Basic, shared attention/ intention 2	Some self-awareness Some, shared attention intention 4	Some self-awareness Some, shared attention/ intention 4	Some self-awareness Some, shared attention/ intention 4	Some self-awareness Some, shared attention/ intention 4				
Grades	No	No	No	No	No	No	No	No	No	No	No
4–7	0	0	0	0	0	0	0	0	0	0	0
Total score	6	7	12	12	12	12	12	14	14	14	14

Table 5. Interpretation of causal cognition, based on what is known or can be reasonably argued for each techno-behaviour. The lowest score is 0 and the highest 5, with grades of variation in-between as indicated in the table.

Table 6. Interpretation of teaching modes, based on what is known or can be reasonably argued for each techno-complex. Since each teaching mode builds on the former, the total score is based on accumulated numbers of comments in each column. No or No, not needed = no score. All other comments per cell give one score.

	Rock pounding as proto-tool use	Rock pounding as tool use	Nut cracking/ minimal	Nut cracking/ maximal	Flake use	Passive hammer technique	Passive hammer+ flake use/ non- modular	Passive hammer+ flake use/ bi- modular	Bipolar technique	Bipolar+ flake use/ non-modular	Bipolar+ flake use/ bi-modular
Enhancement	No	No	Yes	Yes	No, but possible	No, not needed	No, but possible	No, but possible	Assumed	Assumed	Assumed
Non-intentional evaluative feedback	No	No	Assumed, based on below	Assumed, based on below	No, not needed	No	No, not needed	No, not needed	Assumed	Assumed	Assumed
Intentional evaluative feedback	No	No	Some/ sometimes	Some/ sometimes	No	No	No	No	Assumed	Assumed	Assumed
Drawing attention	No	No	No	No	No	No	No	No	Probable	Probable	Probable
All subsequent modes	No	No	No	No	No	No	No	No	No	No	No
Total score	0	0	3	3	1	0	1	1	4	4	4

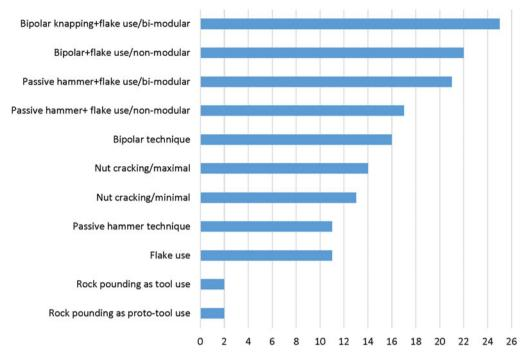


Figure 16. Ranking of expert cognition required for each techno-behaviour based on the total scores in Table 4.

pressure on effective memory chunking and chaining as techno-behaviours became expanded through time and across space.

Grade 1 causal cognition can be reasonably assumed for all the techno-behaviours. Grade 2, the

understanding of a conspecific's agency, is partly displayed in the pounding performances, and presumably present in all the other techno-behaviours. We suggest that self-awareness (a form of Grade 3 causal cognition), which involves the ability to imagine

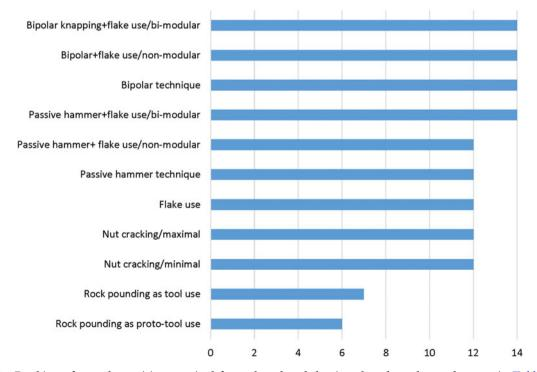


Figure 17. Ranking of causal cognition required for each techno-behaviour based on the total scores in Table 5.

Cognition

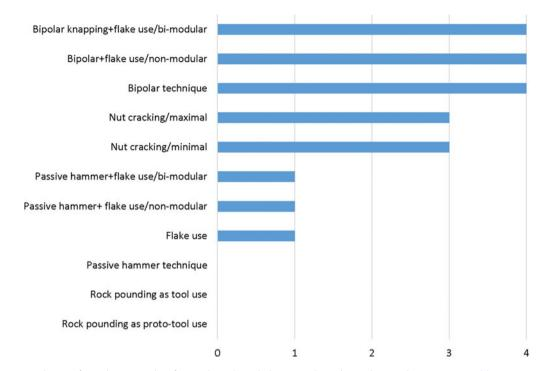


Figure 18. Ranking of teaching modes for each techno-behaviour based on the total scores in Table 6.

oneself in the future and in the past, is absent in proto-tool pounding. Limited self-awareness is, however, present in pounding with a tool, both nutcracking scenarios, flake use, passive hammer knapping and non-modular passive hammer + flake use.

For the remaining four techno-behaviours, some self-awareness is required. There is no reason to suggest Grade 3 conspecific mindreading for either of the pounding behaviours, but basic shared attention/intention is present in the same range of performances as suggested for limited self-awareness. Modular passive hammer + flake use, bipolar knapping, non-modular bipolar knapping + flake use and modular bipolar knapping + flake use require at least some shared attention/intention. We do not see evidence for any of the more sophisticated grades of causal cognition in any of the techno-behaviours in our study (Table 5). If our interpretation is correct, then the inferred variations in Grade 3 causal cognition reflect a steady increase in episodic memory, working memory and priority scheduling (Fig. 17) (also see Suddendorf & Corballis 2007 on mental time travel). Increasing efficiency by using techno-behaviours such as bipolar knapping and modular performances could have helped stimulate the gradual evolution of these key cognitive elements in hominins.

Whereas some form of social learning is inherent in the pounding behaviours, there is no evidence thus far for the presence of intentional teaching. We acknowledge that some basic forms of non-intentional teaching could well be present in techno-behaviours such as cutting with a flake and passive hammer knapping, but that it is not a requirement. Non-modular and modular passive hammer and flake use possibly required some non-intentional teaching through enhancement to become entrenched in hominin behaviour.

Both nut-cracking scenarios incorporate teaching through enhancement, and a few occasions of intentional evaluative feedback have been reported. The latter implies that chimpanzees who provide intentional evaluative feedback to novice nut-crackers also have the capacity for non-intentional evaluative feedback. Teaching through drawing attention is probably required for all the bipolar knapping scenarios. It is therefore reasonable to assume that teaching skills such as providing enhancement and evaluative feedback (non-intentional and intentional) were already established in hominin groups who practised this techno-behaviour.

Teaching modes such as demonstrating, communicating concepts and explaining relationships between concepts are not required for any of the techno-behaviours in our study (Table 6; Fig. 18). We draw attention to the *caveat* of evidence for hominin knapping scenarios in this analysis. Hominins can no longer be observed during their performances, but living primates can.

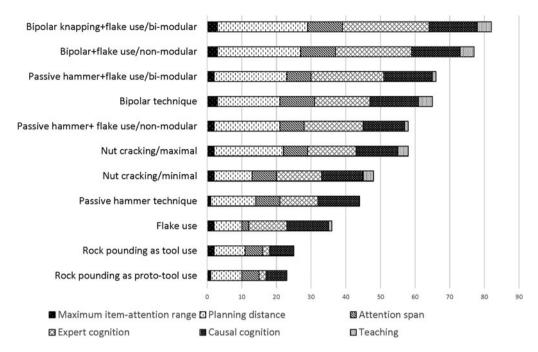


Figure 19. Comparison of the 11 techno-behaviours in relation to each of our four approaches, based on information contained in Tables 3–6. Note that units used for the horizontal axis are not comparable between the four approaches.

Concluding remarks

With our multi-model approach, we were able to highlight those behaviours that outrank others in terms of specific cognitive requisites (Figs. 13-18). We revealed marked differences between capuchin pounding activities and the bipolar knapping scenarios recorded at Lomekwi 3. Directly matched against each other, these techno-behaviours demonstrate variation in cognitive requirements. The pounding behaviours were consistently ranked lowest, and the bipolar techniques (non-modular and bi-modular) consistently outranked all of the other performances in terms of cognitive repertoire expressed in their execution. When we consider the overall ranking of all 11 techno-behaviours (Fig. 19), this observation is distinct. We therefore argue that the cognitive requirements for the pounding behaviours, as observed in some capuchin groups, are considerably less than those associated with all the knapping scenarios, and radically so for the knapping + flake use performances.

Although both the nut-cracking behaviours require less in terms of cognition compared to the bipolar knapping scenarios, they too clearly outrank the pounding behaviours. We therefore suggest a cognitive hierarchy between pounding behaviours (as observed in bearded capuchin groups), chimpanzee nut-cracking behaviours and the use of bipolar knapping techniques (Fig. 19). Our conclusion is that the hominins responsible for bipolar flake production at Lomekwi 3 were cognitively more advanced than chimpanzees cracking nuts today, and certainly more so than the rock-pounding bearded capuchin monkeys.

Acknowledgements

We thank Thomas Wynn, an anonymous reviewer and the editor for their constructive feedback on our initial submission. The research of Lombard is funded by an African Origins Platform Grant (number 98815) awarded by the National Research Foundation of South Africa. The research of Högberg is funded by the Swedish Research Council (grant number 721-2014-2100). Opinions and mistakes remain our own and cannot be ascribed to the funding agencies or our respective institutions.

Marlize Lombard Centre for Anthropological Research University of Johannesburg PO Box 524 Auckland Park 2006 South Africa Email: mlombard@uj.ac.za

> Anders Högberg Linnaeus University

School of Cultural Studies, Archaeology Faculty of Art and Humanities SE-391 82 Kalmar Sweden

E *Centre for Anthropological Research* University of Johannesburg PO Box 524 Auckland Park, 2006 South Africa Email: anders.hogberg@lnu.se

Miriam N. Haidle *Research Centre 'The Role of Culture in Early Expansions* of Humans' Heidelberg Academy of Sciences and Humanities Senckenberg Research Institute Senckenberganlage 25 D-60325 Frankfurt/Main Germany Email: miriam.haidle@uni-tuebingen.de

References

- Alvarez, G.A. & P. Cavanagh, 2004. The capacity of visual short-term memory is set both by visual information load and by number of objects. Psychological Science 15(2), 106–11.
- Ambrose, S.H., 2010. Coevolution of composite-tool technology, constructive memory, and language: implications for the evolution of modern human behavior. Current Anthropology 51(S1), S135-7.
- Arroyo, A., S. Hirata, T. Matsuzawa & I. de la Torre, 2016. Nut cracking tools used by captive chimpanzees (Pan Troglodytes) and their comparison with early Stone Age percussive artefacts from Olduvai Gorge. PloS ONE 11(11), e0166788.
- Boesch, C., 1991. Teaching among wild chimpanzees. Animal Behaviour 41, 530-32.
- Borgo, S., N. Spagnoletti, L. Vieu & E. Visalberghi, 2013. Artifact and artifact categorisation: comparing humans and capuchin monkeys. Review of Philosophy and Psychology 4(3), 375–89.
- Bril, B., R. Parry & G. Dietrich, 2015. How similar are nutcracking and stone-flaking? A functional approach to percussive technology. Philosophical Transactions of the Royal Society B 370(1682), 20140355.
- Carvalho, S., E. Cunha, C. Sousa & T. Matsuzawa, 2008. Chaînes opératoires and resource exploitation strategies in chimpanzee nut-cracking (Pan Troglodytes). Journal of Human Evolution 55, 148-63.
- Coolidge, F.L. & T. Wynn, 2005. Working memory, its executive functions and the emergence of modern thinking. Cambridge Archaeological Journal 15(1), 5-26.
- Coolidge, F.L. & T. Wynn, 2008. The role of episodic memory and autonoetic thought in Upper Paleolithic life. PaleoAnthropology 2008, 212–17.

- Davidson, I., 2010. The colonization of Australia and its adjacent islands and the evolution of modern cognition. Current Anthropology 51(S1), S177-89.
- d'Errico, F. & W.E. Banks, 2015. The archaeology of teaching: а conceptual framework. Cambridge Archaeological Journal 25(4), 859-66.
- Duke, H. & J. Pargeter, 2015. Weaving simple solutions to complex problems: an experimental study of skill in bipolar cobble-splitting. Lithic Technology 40(4), 349-65.
- Fairlie, J.E. & L.S. Barham, 2016. From chaîne opératoire to observational analysis: a pilot study of a new methodology for analysing changes in cognitive task-structuring strategies across different hominin tool-making events. Cambridge Archaeological Journal 26(4), 643-64.
- Finley, N., 2008. Blank concerns: issues of skill and consistency in the replication of Scottish Later Mesolithic blades. Journal of Archaeological Method and Theory 15(1), 68–90.
- Gärdenfors, P., 2007. Evolutionary and developmental aspects of intersubjectivity, in Consciousness Transitions: Phylogenetic, ontogenetic and physiological aspects, eds. H. Liljenström & P. Århem. Amsterdam: Elsevier, 281-305.
- Gärdenfors, P. & A. Högberg, 2017. The archaeology of teaching and the evolution of Homo docens. Current Anthropology 58(2), 188–201.
- Gärdenfors, P. & M. Lombard, 2018. Causal cognition, force dynamics and early hunting technologies. Frontiers in Psychology 9, 87.
- Garofoli, D., 2016. Metaplasticit-ies: material engagement meets mutational enhancement, in Embodiment in Evolution and Culture, eds. G. Etzelmüller & C. Tewes. Tübingen: Mohr Siebeck, 307-36.
- Gopnik, A., C. Glymour, D.M. Sobel, L.E. Schulz, T. Kushnir & D. Danks, 2004. A theory of causal learning in children: causal maps and Bayes nets. Psychological Review 111(1), 3.
- Goren-Inbar, N., 2011. Culture and cognition in the Acheulian industry: a case study from Gesher Benot Ya'agov. Philosophical Transactions of the Royal Society of London B: Biological Sciences 366(1567), 1038-49.
- Haidle, M.N., 2009. How to think a simple spear, in Cognitive Archaeology and Human Evolution, eds. S.A. de Beaune, F.L. Coolidge & T. Wynn. New York (NY): Cambridge University Press, 57-73.
- Haidle, M.N., 2010. Working memory capacity and the evolution of modern cognitive capacities - implications from animal and early human tool use. Current Anthropology 51(S1), S149-66.
- Haidle, M.N., 2012. How to Think Tools? A comparison of cognitive aspects in tool behavior of animals and during human evolution. Tübingen: University of Tübingen.
- Haidle, M.N., 2014. Building a bridge an archaeologist's perspective on the evolution of causal cognition. Frontiers in Psychology 5(1472), 1–15.
- Haidle, M.N., M. Bolus, M. Collard, et al., 2015. The nature of culture: an eight-grade model for the evolution and expansion of cultural capacities in hominins

and other animals. *Journal of Anthropological Sciences* 93, 43–70.

- Haidle, M.N., D. Garofoli, S. Scheiffele & R. Stolarczyk, 2017. Die Entstehung einer Figurine? Material Engagement und verkörperte Kognition als Ausgangspunkt einer Entwicklungsgeschichte symbolischen Verhaltens, in Verkörperung – Eine neue interdisziplinäre Anthropologie, eds. G. Etzelmüller, T. Fuchs & C. Tewes. Berlin: de Gruyter, 251–79.
- Harmand, S., J.E. Lewis, C.S. Feibel, et al., 2015. 3.3-million-year-old stone tools from Lomekwi 3, West Turkana, Kenya. Nature 521(7552), 310–15.
- Herzlinger, G., T. Wynn & N. Goren-Inbar, 2017. Expert cognition in the production sequence of Acheulian cleavers at Gesher Benot Ya'aqov, Israel: a lithic and cognitive analysis. *PLoS ONE* 12(11), e0188337.
- Hodgskiss, T., 2014. Cognitive requirements for ochre use in the Middle Stone Age at Sibudu, South Africa. *Cambridge Archaeological Journal* 24(3), 405–28.
- Kabadayi, C. & M. Osvath, 2017. Ravens parallel great apes in flexible planning for tool-use and bartering. *Science* 357(6347), 202–4.
- Key, A.J.M. & C.J. Dunmore, 2015. The evolution of the hominin thumb and the influence exerted by the non-dominant hand during stone tool production. *Journal of Human Evolution* 78, 60–69.
- Kirova, A.M., R.B. Bays & S. Lagalwar, 2015. Working memory and executive function decline across normal aging, mild cognitive impairment, and Alzheimer's disease. *BioMed Research International* 2015, 748212.
- Klein, R.G., 2000. Archaeology and the evolution of human behavior. Evolutionary Anthropology Issues News and Reviews 9(1), 17–36.
- Lewis, J.E. & S. Harmand, 2016. An earlier origin for stone tool making: implications for cognitive evolution and the transition to *Homo. Philosophical Transactions of the Royal Society B* 371, 20150233.
- Liu, Q., D.M. Fragaszy & E. Visalberghi, 2016. Wild capuchin monkeys spontaneously adjust actions when using hammerstones of different mass to crack nuts of different resistance. *American Journal of Physical Anthropology* 161(1), 53–61.
- Lombard, M., 2012. Thinking through the Middle Stone Age of sub-Saharan Africa. *Quaternary International* 270, 140–55.
- Lombard, M., 2016. Mountaineering or ratcheting? Stone Age hunting weapons as proxy for the evolution of human technological, behavioural and cognitive flexibility, in *The Nature of Culture*, eds. M.N. Haidle, N.J. Conard & M. Bolus. Dordrecht: Springer, 135–46.
- Lombard, M. & P. Gärdenfors, 2017. Tracking the evolution of causal cognition in humans. *Journal of Anthropological Sciences* 95, 1–16.
- Lombard, M. & M.N. Haidle, 2012. Thinking a bowand-arrow set: cognitive implications of Middle Stone Age bow and stone-tipped arrow technology. *Cambridge Archaeological Journal* 22(2), 237–64.

- Mahaney, R.A., 2014. Exploring the complexity and structure of Acheulean stone-knapping in relation to natural language. *PaleoAnthropology* 2014, 586–606.
- Malafouris, L., 2013. *How Things Shape the Mind*. Cambridge (MA): MIT Press.
- Marchant, L.F. & W.C. McGrew, 2005. Percussive technology: chimpanzee baobab smashing and the evolutionary modelling of hominid knapping, in *Stone Knapping: The necessary conditions for a uniquely hominid behavior*, eds. V. Rous & B. Bril. Cambridge: McDonald Institute for Archaeological Research, 341–50.
- McCormack, T., C. Hoerl & S. Butterfill (eds.), 2011. *Tool* Use and Causal Cognition. Oxford: Oxford University Press.
- McPherron, S.P., Z. Alemseged, *et al.*, 2010. Evidence for stone-tool-assisted consumption of animal tissues before 3.39 million years ago at Dikika, Ethiopia. *Nature* 466(7308), 857–60.
- Mercader, J., M.A. Panger & C. Boesch, 2002. Excavation of a chimpanzee stone tool site in the African rainforest. *Science* 296, 1452–5.
- Moura, A.C.D.A., 2007. Stone banging by wild capuchin monkeys: an unusual auditory display. *Folia Primatologica* 78(1), 36–45.
- Muller, A., C. Clarkson & C. Shipton, 2017. Measuring behavioural and cognitive complexity in lithic technology throughout human evolution. *Journal of Anthropological Archaeology* 48, 166–80.
- Overmann, K.A., T. Wynn & F.L. Coolidge, 2013. The evolution of working memory, in *Working Memory: The connected intelligence*, eds. T.P. Alloway & R.G. Alloway. New York (NY): Psychology Press, 51–74.
- Pargeter, J. & H. Duke, 2015. Evolutionary perspectives on bipolar technology. *Lithic Technology* 40(4), 313–15.
- Penn, D.C. & D.J. Povinelli, 2007. On the lack of evidence that non-human animals possess anything remotely resembling a 'theory of mind'. *Philosophical Transactions of the Royal Society of London B* 362 (1480), 731–44.
- Proffitt, T., L.V. Luncz, T. Falótico, E.B. Ottoni, I. de la Torre & M. Haslam, 2016. Wild monkeys flake stone tools. *Nature* 539, 85–8.
- Shipton, C., M.D. Petraglia & K. Paddayya, 2009. Inferring aspects of Acheulean sociality and cognition from lithic technology, in *Lithic Materials and Paleolithic Societies*, eds. B. Adams & B.S. Blades. Chichester: Wiley-Blackwell, 219–31.
- Shott, M. & G. Tostevin, 2015. Diversity under the bipolar umbrella. *Lithic Technology* 40(4), 377–84.
- Shumaker, R.W., K.R. Walkup & B.B. Beck, 2011. Animal Tool Behavior: The use and manufacture of tools by animals. Baltimore (MD): Johns Hopkins University Press.
- Stout, D., J. Apel, J. Commander & M. Roberts, 2014. Late Acheulean technology and cognition at Boxgrove, UK. *Journal of Archaeological Science* 41, 576–90.
- Stout, D., E. Hecht, N. Khreisheh, B. Bradley & T. Chaminade, 2015. Cognitive demands of Lower Paleolithic toolmaking. *PLoS ONE* 10(4), e0121804.

- Suddendorf, T. & M.C. Corballis, 2007. The evolution of foresight: what is mental time travel and is it unique to humans? *Behavioral and Brain Sciences* 30, 299–351.
- Tennie, C., L.S. Premo, D.R. Braun & S.P. McPherron, 2017. Early stone tools and cultural transmission: resetting the Null hypothesis. *Current Anthropology* 58(5), 652–4.
- Tomasello, M., 1999. *The Cultural Origins of Human Cognition*. Cambridge (MA): Harvard University Press.
- Tulving, E., 1985. Memory and consciousness. *Canadian Psychology* 26(1), 1–12.
- Visalberghi, E., G. Sirianni, D. Fragaszy & C. Boesch, 2015. Percussive tool use by Taï Western chimpanzees and Fazenda Boa Vista bearded capuchin monkeys: a comparison. *Philosophical Transactions of the Royal Society B* 370(1682), 20140351.
- Wadley, L., 2010. Compound-adhesive manufacture as a behavioral proxy for complex cognition in the Middle Stone Age. *Current Anthropology* 51(S1), S111–19.
- Wadley, L., 2013. Recognizing complex cognition through innovative technology in Stone Age and Palaeolithic sites. *Cambridge Archaeological Journal* 23, 163–83.
- Whiten, A. & D. Erdal, 2012. The human socio-cognitive niche and its evolutionary origins. *Philosophical Transactions of the Royal Society of London B: Biological Sciences* 367(1599), 2119–29.
- Whiten, A., N. McGuigan, S. Marshall-Pescini & L. M. Hopper, 2009. Emulation, imitation, overimitation and the scope of culture for child and chimpanzee. *Philosophical Transactions of the Royal Society* of London B: Biological Sciences 364(1528), 2417–28.
- Wragg Sykes, R.M., 2015. To see a world in a hafted tool: birch pitch composite technology, cognition and memory in Neanderthals, in *Settlement, Society and Cognition in Human Evolution: Landscapes in the*

mind, eds. F. Coward, R. Hosfield, M. Pope & F. Wenban-Smith. Cambridge: Cambridge University Press, 117–37.

- Wynn, T., M.N. Haidle, M. Lombard & F.L. Coolidge, 2017. The expert cognition model in human evolutionary studies, in *Cognitive Models in Paleolithic Archaeology*, eds. T. Wynn & F.L. Coolidge. Oxford: Oxford University Press, 21–44.
- Wynn, T., R.A. Hernandez-Aguilar, L.F. Marchant & W. C. McGrew, 2011. 'An ape's view of the Oldowan' revisited. *Evolutionary Anthropology* 20, 181–97.

Author biographies

Marlize Lombard is Research Professor of Stone Age Archaeology and Director of the Centre for Anthropological Research at the University of Johannesburg, South Africa. Her research agenda is geared towards reconstructing the evolution of *Homo sapiens* in southern Africa biologically, behaviourally and cognitively.

Anders Högberg is Professor of Archaeology at Linnaeus University Kalmar, Sweden, and a research fellow at the Centre for Anthropological Research, University of Johannesburg, South Africa. He is currently working on projects in heritage studies and human cognitive evolution. He is also associated with the project Heritage Futures, conducting research on nuclear waste as future heritage.

Miriam Noël Haidle is Scientific Coordinator of the Role of Culture in Early Expansions of Humans Research Centre of the Heidelberg Academy of Sciences and Humanities at the Senckenberg Research Institute, both Germany. She specializes in cognitive archaeology and cultural evolution.