# Journal of Developmental Origins of Health and Disease

www.cambridge.org/doh

# **Review**

**Cite this article:** Tan J, Zhang Z, Yan LL, and Xu X. (2024) The developmental origins of health and disease and intergenerational inheritance: a scoping review of multigenerational cohort studies. *Journal of Developmental Origins of Health and Disease* **15**: e1, 1–12. doi: 10.1017/S2040174424000035

Received: 20 September 2023 Revised: 7 December 2023 Accepted: 19 January 2024

#### **Keywords:**

Developmental origins of health and disease; intergenerational inheritance; multigenerational cohorts; life course

Corresponding authors: L. Yan; Email: lijing.yan@duke.edu and X. Xu; Email: xiaolin.xu@zju.edu.cn The developmental origins of health and disease and intergenerational inheritance: a scoping review of multigenerational cohort studies

# Jie Tan<sup>1,2</sup>, Zifang Zhang<sup>3</sup>, Lijing L. Yan<sup>1,2</sup> and Xiaolin Xu<sup>3</sup>

<sup>1</sup>School of Public Health, Wuhan University, Wuhan, HB, China; <sup>2</sup>Global Health Research Center, Duke Kunshan University, Kunshan, JS, China and <sup>3</sup>School of Public Health and The Second Affiliated Hospital, Zhejiang University School of Medicine, Hangzhou, ZJ, China

# Abstract

Epidemiologic research has increasingly acknowledged the importance of developmental origins of health and disease (DOHaD) and suggests that prior exposures can be transferred across generations. Multigenerational cohorts are crucial to verify the intergenerational inheritance among human subjects. We carried out this scoping review aims to summarize multigenerational cohort studies' characteristics, issues, and implications and hence provide evidence to the DOHaD and intergenerational inheritance. We adopted a comprehensive search strategy to identify multigenerational cohorts, searching PubMed, EMBASE, and Web of Science databases from the inception of each dataset to June 20th, 2022, to retrieve relevant articles. After screening, 28 unique multigenerational cohort studies were identified. We classified all studies into four types: population-based cohort extended three-generation cohort, birth cohort extended three-generation cohort, three-generation cohort, and integrated birth and three-generation cohort. Most cohorts (n = 15, 53%) were categorized as birth cohort extended three-generation studies. The sample size of included cohorts varied from 41 to 167,729. The study duration ranged from two years to 31 years. Most cohorts had common exposures, including socioeconomic factors, lifestyle, and grandparents' and parents' health and risk behaviors over the life course. These studies usually investigated intergenerational inheritance of diseases as the outcomes, most frequently, obesity, child health, and cardiovascular diseases. We also found that most multigenerational studies aim to disentangle genetic, lifestyle, and environmental contributions to the DOHaD across generations. We call for more research on large multigenerational well-characterized cohorts, up to four or even more generations, and more studies from low- and middle-income countries.

## Background

There is increasing recognition that developmental origins play an important role in epidemiology.<sup>1</sup> According to the Developmental Origins of Health and Disease (DOHaD) hypothesis, exposures and events during preconception, prenatal, birth and early-life periods could affect an individual's development and disease susceptibility.<sup>2-7</sup> Beyond the DOHaD hypothesis, recent evidence suggests that prior exposures can be transferred across generations.<sup>8,9</sup> Children can inherit developmental programming across generations even when they have not been exposed to the environment that triggered the changes.<sup>10,11</sup> Thus, it is essential to consider the cross-generational factors when assessing the subject's health risk. Therefore, understanding multigenerational relationships has profound implications for developing public health interventions to prevent diseases.<sup>12</sup>

Unfortunately, conventional epidemiologic study designs cannot address intergenerational inheritance issues wel.<sup>13,14</sup> Research estimating disease risk over an individual's lifetime needs prospective observational data from multiple generations with long-term follow-ups.<sup>8</sup> Multigenerational cohorts are crucial to verify the above-mentioned effects among human subjects. Several multigenerational cohort studies are currently underway, such as the LifeLines Cohort Study, the Uppsala Birth Cohort, and the Framingham Heart Study. Several reviews of birth cohort studies have also been published.<sup>15–20</sup> However, birth cohort studies are structured to include a span of up to two generations, a factor that limits their ability to address the complexities of intergenerational inheritance. These studies have predominantly focused on pregnancies and fetuses, omitting male participants and lacking in the long-term follow-up necessary to include a wider range of age groups. This focus results in a narrower scope of research regarding exposures, outcomes, and research topics compared to multigenerational cohorts. In addition, reviews of birth cohort studies did not identify and present detailed and up-to-date information on

© The Author(s), 2024. Published by Cambridge University Press in association with The International Society for Developmental Origins of Health and Disease (DOHaD).





multigenerational cohorts. They did not use a unified framework to categorize multigenerational cohort studies or summarize their characteristics.

Given this research gap, we carried out a scoping review on multigenerational cohort studies. We opted for a scoping review to systematically identify key concepts and describe major findings because a topic not extensively investigated is unsuitable for a systematic review.<sup>21,22</sup> This scoping review aims to map existing literature to summarize multigenerational cohort studies' characteristics, issues, and implications and hence provide evidence to the DOHaD hypothesis and intergenerational inheritance. To identify multigenerational cohorts, we adopted a three-step search strategy: database searching with specific keywords, manual reference checks, and examination of cohort study databases to ensure comprehensive coverage. Conducting this scoping review is essential as it addresses the gap in understanding the long-term effects of early-life exposures on subsequent generations. This review is instrumental in clarifying the characteristics and implications of multigenerational cohorts, providing a crucial foundation for validating the DOHaD hypothesis, and informing future research and public health strategies aimed at disease prevention across generations.

#### **Methods**

This study followed Arksey and O'Malley's five-stage scoping review framework. The five stages are identifying research questions, identifying relevant studies, selecting studies, charting data, and collating, summarizing, and reporting results.<sup>22</sup> The following summarizes our approach to each stage. This study followed Preferred Reporting Items for Systematic reviews and Meta-Analyses extension for Scoping Reviews (PRISMA-ScR) reporting guidelines. The supervisors scrutinized the study protocol before conducting the scoping review.

### The research questions

We aimed to answer the following questions by conducting this scoping review:

- How many multigenerational cohorts have been conducted in the world?
- What are the characteristics of the multigenerational cohorts? For example, the basic information, categorization, exposures and outcomes, and data collected by the cohorts.
- What are the differences between multigenerational cohorts and traditional cohorts? What are the advantages and disadvantages of multigenerational cohort studies? And what implications and insights have the multigenerational cohort studies brought?

#### Identifying relevant studies

We adopted a three-step search strategy to identify multigenerational cohorts comprehensively. Firstly, we searched PubMed, EMBASE, and Web of Science databases from the inception of each dataset to June 20th, 2022, to retrieve relevant articles. The search terms comprised five keywords: three-generation, multigenerational, intergenerational, transgenerational, and cohort. The complete search terms are shown in Appendix 1. Secondly, we manually searched the reference lists of included articles to identify further studies of interest. Finally, we explored cohort study databases (i.e., LMIC LPS Directory, JPND Global Cohort Portal, and Birthcohorts.net) to find related multigenerational cohorts that might have been overlooked in the previous two rounds.

#### Study selection

We are interested in multigenerational cohort studies rather than published articles. We first aimed to find corresponding articles, then identify multigenerational cohorts from included literature. Following are the inclusion and exclusion criteria for our scoping review:

Inclusion criteria:

- Articles related to multigenerational cohorts.
- Cohort profiles, primary research studies, reviews, metaanalyses, guidelines, and dissertations that included information of multigenerational cohorts.
- Articles were not limited by study designs, population, interventions, outcomes, geographical locations, settings, and topics.

## Exclusion criteria:

- Multigenerational cohorts are generated through linked and registry data and without any own fieldwork.
- Data on one or more generations were provided by family members instead of through direct enrollment of the participants themselves.
- Publications of letters to editors, correspondence, points of view, ideas, opinions, magazine and newspaper articles, and case reports.
- Articles were not published in English.
- The full text was not accessible.

Records retrieved from databases were imported into the Covidence software for screening. Two reviewers (JT, ZFZ) independently screened titles and abstracts. After the reconciliation of any discrepancies, full texts of related articles were then retrieved and evaluated for eligibility. Then we identified the multigenerational cohort studies from included articles and their reference lists. Finally, we checked the online cohort study databases for missing cohorts. Any controversy was solved by consensus or consultation with a third reviewer (XLX).

# Charting the data

We developed a data extraction form through the experienced reviewers' consultation and pre-piloted the form to make sure all related data could be extracted. After identifying the multigenerational cohort studies, we searched these cohorts online and tried to synthesize the information we needed from accessible materials, including but not limited to the cohorts' profiles, publications, and web pages. We retrieved data from the most recent and comprehensive publications if information differed between resources. We charted the following cohorts' characteristics: the name of cohort, study design, country, sample size, time range, frequency of follow-up, participants, data collection strategies, exposures, and outcomes of included cohorts. Two reviewers (JT, ZFZ) independently extracted data. The consensus was reached through discussion.

## Collating, summarizing, and reporting the results

• We conducted a descriptive analysis mapping the characteristics of included multigenerational cohort studies, and the results were presented using tables and figures.

- We also carried out a thematic summary describing the general properties of multigenerational cohorts, such as their advantages and disadvantages, differences between traditional cohorts, and prospects in the future.
- Based on this scoping review and previous literature,<sup>23,24</sup> we came up with a categorization scheme of existing multigenerational cohorts, and classified the included multigenerational cohort studies into four categories as population-based cohort extended three-generation cohort, birth cohort extended three-generation cohort, three-generation cohort, and integrated birth and three-generation cohort.

## **Results**

The flowchart of this scoping review (Fig. 1) describes the results of screening and research selection processes. We found 2,752 records by database searching. After removing 1,399 duplicated records, 1,353 articles were eligible for the initial screening of titles and abstracts. Among these, 59 articles were determined to be qualified for full-text reviews. Ultimately, 11 multigenerational cohort studies were identified through electronic search. A further 17 eligible cohort studies were identified by a manual search of reference lists and cohort databases. Therefore, this scoping review identified 28 unique multigenerational cohort studies in total. The study characteristics of included multigenerational cohort studies are detailed in Appendix 2.

## Study design

Based on this scoping review and previous literature,<sup>23,24</sup> we classified the included multigenerational cohort studies into four categories (Fig. 2). In general, a population-based cohort extended three-generation cohort was initiated as a population-based cohort with collected information from original participants (F0). As the cohort grew, the offspring of the original participants were recruited as F1 (F0's children) and extended to F2 (F0's grandchildren). Secondly, the birth cohort extended threegeneration cohort was initiated as a birth cohort with collected information on pregnancies (F0) and their fetus (F1). As the cohort extended, F1's children were recruited as F2. While the threegeneration cohort was initiated with a three-generation study design at the very beginning stage, having a data collection strategy to collect information on F0 (grandparents), F1 (parents) and F2 (grandchildren) at the same stage. Finally, the integrated birth and three-generation cohort was initiated as a birth cohort with collected information on pregnancies (F1) and their fetus (F2) while integrating a three-generation study design with F0 (F1's parents) information collected plan. As shown in Figure 3, among the included 28 multigenerational cohort studies, most cohorts (n = 15, 53%) were categorized as birth cohort extended threegeneration cohort. Nine population-based cohorts extended threegeneration cohorts (32%) and three three-generation cohorts (11%) in total. In comparison, only one study (4%) was identified as integrated birth and three-generation cohort.

#### Geography

The 28 multigenerational cohorts were conducted in 19 countries worldwide (Fig. 4). The majority of the cohorts (n = 6, 21%) were conducted in the United States, followed by the United Kingdom

(n = 3, 11%), Australia (n = 3, 11%), Germany (n = 3, 11%), and the Netherlands (n = 2, 6%). The rest cohorts (n = 10, 37%) were from France, Japan, Sweden, Ireland, Brazil, Canada, Denmark, New Zealand, Filipino, and Israel, respectively. And one cohort (3%) conducted fieldwork in Northern Europe (Norway, Denmark, Sweden, Iceland, and Estonia), Spain, and Australia. We can see that most cohorts were conducted in Europe (n = 12, 43%) and North America (n = 7, 25%). There were fewer included cohorts from Oceania (n = 4, 15%) and Asia (n = 3, 12%). And only one study came from South America (4%). According to World Bank classification by income, most cohorts (n = 26, 93%)came from high-income countries. The remaining two cohorts were from middle-income countries (7%).

## Time range and follow-up of F2

The study duration and follow-up of F2 differed by cohort. Each cohort adhered to its unique protocol, depending on its purposes, hypotheses, and available funding. Figure 5 demonstrates the included cohorts' time range and cumulative years of follow-up of F2. The study duration of F2 ranged from two years (MUSP cohort) to 31 years (NCDS cohort). The earliest year of F2's data collection was 1990 (PAS cohort); the most recent was 2016 (93Cohort-II and MUSP cohort). There were 11 cohorts (39%) that started the data collection of F2 between 2000 and 2010, and nine cohorts (32%) started after 2010. As for follow-up of F2, the shortest cumulative years of follow-up of F2 was six months from the MUSP cohort, while the longest follow-up of F2 was 20 years from the Nova Scotia 3G cohort. And the number of follow-up waves of F2 also varied across included cohorts. Most cohorts conducted less than five waves of data collection of F2 until now. While the Nova Scotia 3G cohort conducted over 20 waves of data collection of F2. Most of the cohorts still had ongoing data collection and follow-up.

## Sample size

The sample size of included cohorts varied largely from 41 to 167,729. Except for the Illawarra Born Cohort (4%) included only 41 participants, most of (n = 15, 53%) the included cohorts' sample size was between 1,000 and 10,000, and the rest (n = 12, 43%) cohorts' sample size was over 10,000. There are two cohorts' sample sizes beyond 100,000: the Lifelines cohort (167,729) and the UBCoS Multigen cohort (140,000).

#### **Participants**

Although several cohorts were initiated very early and comprised up to five-generation participants, due to the loss of follow-up and a large variety of missing data from the previous generations, except for the Lifelines cohort included integrated four-generation participants' information, the other 27 cohorts' participants had three-generation information. Most cohorts' participants were enrolled from one city of a country, such as Miyagi Prefecture in Japan, Uppsala in Sweden, and Framingham in the United States. However, the Lifelines cohort conducted their survey in the northern three provinces of the Netherlands, the NCDS cohort's participants came from England, Scotland and Wales, and the RHINESSA cohort recruited participants from seven countries. Almost all studies sought to enroll individuals in the general population, excluded the NCI-DES cohort's inclusion criteria were diethylstilbestrol exposed and unexposed mothers and their

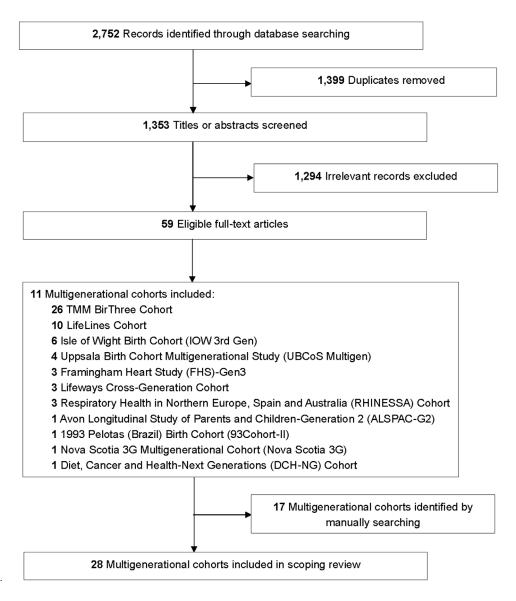


Figure 1. Flowchart of this scoping review.

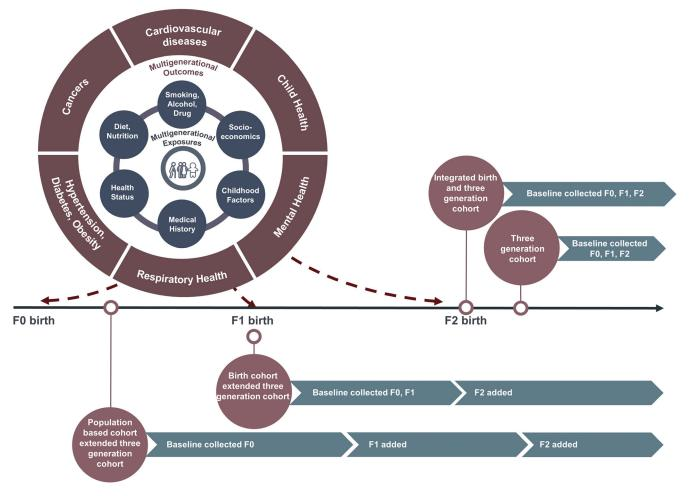
offspring, and the DFBC cohort recruited people who went through the Dutch famine and their offspring.

#### Data collection

Data collection of each cohort was summarized in Table 1. We classified the data into six categories following relevant references:<sup>24-26</sup> physical examination, general information, health status, lifestyle and environment, psychosocial parameters, and biomaterials and genomics. Usually, the data collected in F0 was consistently collected in both F1 and F2. Such as general information, health status, lifestyle, and environment have been collected continuously through three generations for all cohorts. But some cohorts modified their data collection strategy at F2 with either added or deleted aspects. For example, NLSY79 cohort and Illawarra Born cohort deleted psychosocial parameters; Add Health cohort deleted psychosocial parameters and biomaterials and genomics; PSID-CDS cohort added psychosocial parameters; IOW 3rd Gen cohort, Dunedin cohort, MUSP cohort, and 93Cohort-II cohort added biomaterials and genomics; JPS-FUS cohort added psychosocial parameters and biomaterials and genomics in F2 data collection.

#### Exposures

Across included multigenerational cohort studies, a large number of exposures and outcomes were adopted. Compared to traditional cohorts, the multigenerational cohort studies especially focus on F0 and/or F1 exposures and the corresponding F2 health outcomes. The main exposures of included multigenerational cohort studies are shown in Figure 6. The size of each rectangle in this tree map is proportional to the number of exposures from all included cohorts. Almost all cohorts had common exposures related to general information (demographics and socioeconomics such as age, education, employment, marital status, and income) and lifestyle and environment (cigarette and alcohol consumption, drug taking, physical activity, dietary and nutrition, physical environment). Also, many cohorts used collected health status information of F0 and/or F1 over the life course as exposures. Furthermore, psychosocial parameters (parental involvement, stressful life events, marital conflict, and periods of lone parenthood) and biomaterials and genomics (sex, race, and genetics) were frequently treated as exposures as well. Notably, among these collected data, reproductive factors (hormones, menopause, contraception, marital and fertility histories, mode of feeding) and childhood



**Figure 2.** Main exposures and outcomes of mutigenerational cohort studies, and the time course for different types of cohorts. F0: generation 1/grandparents; F1, generation 2/parents; F2, generation 3/children. Usually, population-based cohort extended three-generation cohort's baseline started when F0 were adults, birth cohort extended three-generation cohort's baseline started when F1 birthed, integrated birth and three-generation cohort's baseline started when F2 birthed, and there generation cohort's baseline started when F2 were juveniles.

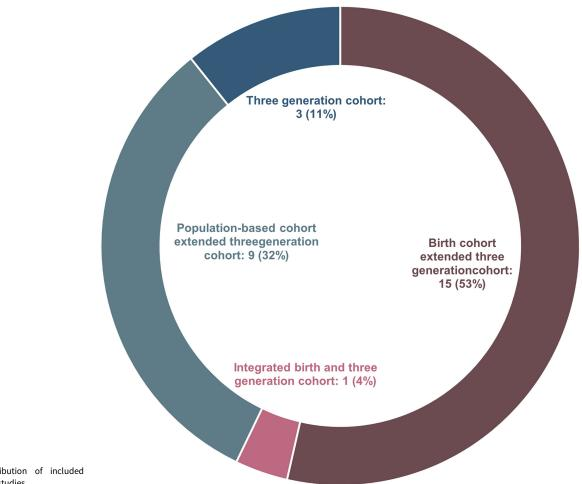
factors were often taken as exposures in some cohorts. In addition, a few cohorts investigated the natural events' influence on three generations, such as the TMM BirThree cohort used earthquake and tsunami disasters, the ALSPAC-G2 cohort used major changes that have occurred over the last 20–25 years, and the Dutch Famine Birth Cohort Study used famine as exposures.

#### Outcomes

Figure 7 displays the main outcomes of included multigenerational cohort studies. The size of each rectangle in this tree map is proportional to the number of outcomes from all included cohorts. The multigenerational cohort studies usually took intergenerational inheritance of diseases as the outcome. The most frequently investigated diseases were obesity, cardiovascular diseases (stroke, heart failure, angina pectoris, myocardial infarction, coronary heart disease, and atrial fibrillation), and child health (low birth weight of infancies, child physical and/or mental development). Followed by mental health (depression, anxiety, autism, posttraumatic stress disorder, suicide), respiratory health (asthma, chronic obstructive pulmonary disease), diabetes mellitus, and hypertension. Besides, cancers (breast cancer, ovarian cancer, prostate cancer, endometrial cancer), cognition function (dementia), reproductive health (pre-eclampsia, gestational hypertension, endometriosis), allergic disease (atopic dermatitis, eczema, rhinitis, food allergy), and social inequality were also taken as outcomes by some cohorts. Few studies also investigated more specific diseases, such as headaches and oral health.

## **Topics**

Overall, most of the included multigenerational cohort studies are population-based and have collected vast amounts of data on many domains which generally covered the exposures and outcomes of those cohorts. They explored the environmental, socioeconomic, lifestyle, physiological, metabolic, genomic, and/or epigenomic contributions to health across the life course and generations and boosted verification of the DOHaD hypothesis. Still, some studies have a particular focus, such as cardiovascular diseases (FHS-Gen3 cohort), lung health (RHINESSA cohort), diethylstilbestrol (NCI-DES cohort), famine (DFBC cohort), and cardiometabolic risk (JPS-FUS cohort). Specially, the UBCoS Multigen cohort, 93Cohort-II cohort and MUSP cohort took health inequalities as one of their topics. Despite their various topics and focus, most studies aim to investigate the disentanglement of genetic, lifestyle, and environmental influences on disease development and to study the between-generation similarities.



**Figure 3.** Category distribution of included multigenerational cohort studies.

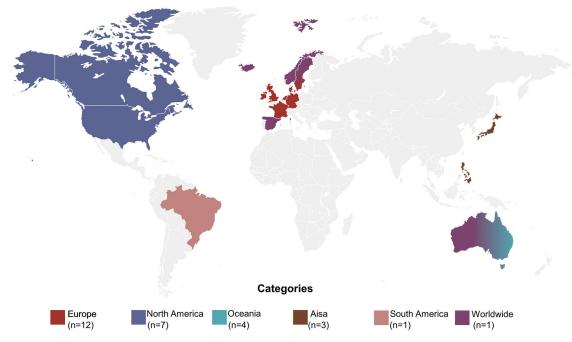


Figure 4. Geography distribution of included multigenerational cohort studies.

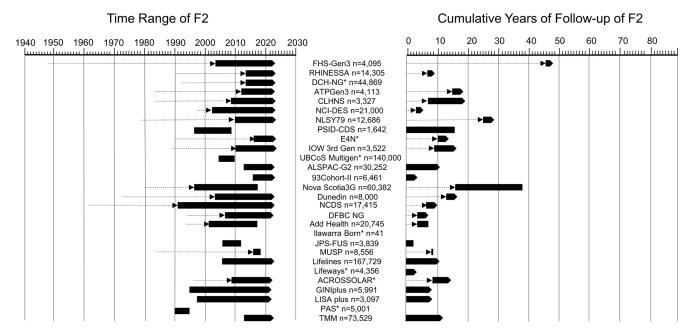


Figure 5. Time range and cumulative years of follow-up of F2. Dashed lines with arrow indicating F0 (generation 1/grandparents) and F1 (generation 2/parents), solid cubes indicating F2 (generation 3/children), solid cubes with arrow indicating the study is ongoing. \* indicating the time range and/or cumulative years of follow-up of F2 were not given.

## Discussion

#### Principal findings

In this scoping review, we identified 28 unique multigenerational cohort studies and categorized them into four types: populationbased cohort extended three-generation cohort, birth cohort extended three-generation cohort, three-generation cohort, and integrated birth and three-generation cohort. The included 28 multigenerational cohorts were conducted in 19 countries around the world. Most studies were conducted in the United States (n = 6, 21%). The sample size of included cohorts varied largely from 41 to 167,729. The study duration ranged from two to 31 years, and the follow-up of cohorts also differed. A majority of cohorts have comprehensive data collection schemes. Almost all cohorts had common exposures to socioeconomic factors, lifestyle, and F0 or F1's health and risk behaviors over the life course. These cohorts usually took intergenerational inheritance of diseases as the outcomes, and the most frequently investigated outcomes were obesity, child health, and cardiovascular diseases. Despite their various topics and focus, most studies aim to investigate the disentanglement of genetic, lifestyle, and environmental influences on disease development and to study the between-generation similarities.

# SWOT analysis of multigenerational cohort studies

#### Strength

The main strength of multigenerational cohorts is the long-term follow-up of a cohort with a repeated collection of various data from multidisciplinary topics, making it possible to understand how different risk factors affect one's disease susceptibility not just in one period of life but also cumulative over time even across generations. Also, the multigenerational cohort study design has statistical strengths regarding its accuracy, various levels of data, separating genetic and environmental factors, and direct haplotype assessment.<sup>25</sup> Then, this type of study design provides extraordinary opportunities to study social characteristics such as

https://doi.org/10.1017/S2040174424000035 Published online by Cambridge University Press

socioeconomic mobility, partner preferences, and generation similarities, and also offers practical benefits in efficiency and a relatively high response rate. Furthermore, the broad age range of participants included in the multigenerational cohorts allows for early detection of events before it's too late, hence broadening insights into time-dependent effects, and can examine how various exposures affect disease development at different ages.

#### Weakness

A major problem of multigenerational cohort studies is the loss of follow-up of the cohort over time which is nearly inevitable for studies that are designed to consecutively recruit more than two generations.<sup>8</sup> Due to the long-term follow-up and attrition of the cohort, multigenerational cohort studies are likely to have incomplete measurements across generations and missing informative data. Also, the poor quality of some cohorts was mostly caused by the practical difficulties when collecting data across multiple generations. Another significant disadvantage of this study design is the generalizability of research findings. The participants of these cohorts are usually recruited from one location with certain ethnic people, and this cohort's socioeconomic status and common exposures may differ greatly from other cohorts.

#### Opportunity

Multigenerational cohort studies are important for understanding the DOHaD. Only a small part of the familial clustering of phenotypes can be explained by traditional genetics, which implies the necessity to investigate additional underlying causes and mechanisms.<sup>27</sup> Although environmental and behavioral factors are also highly related to families,<sup>28–30</sup> recent studies in epigenetics indicate potential routes of multigenerational effects may be plausible.<sup>31,32</sup> Multigenerational cohort studies also provide unique possibilities for researchers to identify pre-conceptional influences on the next generation and the interaction between genetic and environmental factors.<sup>28</sup> Additionally, various topics can be

Study	F0 <sup>b</sup>					F1 <sup>b</sup>				F2 <sup>b</sup>								
	PE	GI	HS	L&E	PP	B&G	PE	GI	HS	L&E	PP	B&G	PE	GI	HS	L&E	PP	B&0
FHS-Gen3	1	1	1	1	1	1	1	1	1	1	1	1	1	1	1	1	1	1
RHINESSA Cohort	1	1	1	1		1	1	1	1	1		1	1	1	1	1		1
DCH-NG Cohort	1	1	1	1	1	1	1	1	1	1	1	1	1	1	1	1	1	1
ATPGen3	1	1	1	1	1	1	1	1	1	1	1	1	1	1	1	1	1	1
CLHNS	1	1	1	1		1	1	1	1	1		1	1	1	1	1		1
NCI-DES	1	1	1	1		1	1	1	1	1		1	1	1	1	1		1
NLSY79	1	1	1	1	1		1	1	1	1	1		1	1	1	1		
PSID-CDS		1	1	1				1	1	1				1	1	1	1	
E4N	1	1	1	1			1	1	1	1			1	1	1	1		
IOW 3rd Gen	1	1	1	1			1	1	1	1			1	1	1	1		1
UBCoS Multigen		1	1	1	1			1	1	1	1			1	1	1	1	
ALSPAC-G2	1	1	1	1	1	1	1	1	1	1	1	1	1	1	1	1	1	1
93Cohort-II	1	1	1	1	1		1	1	1	1	1		1	1	1	1	1	1
Nova Scotia 3G	1	1	1	1			1	1	1	1			1	1	1	1		
Dunedin Cohort	1	1	1	1	1		1	1	1	1	1		1	1	1	1	1	1
NCDS	1	1	1	1	1	1	1	1	1	1	1	1	1	1	1	1	1	1
DFBC	1	1	1	1	1	1	1	1	1	1	1	1	1	1	1	1	1	1
Add Health		1	1	1	1		1	1	1	1	1	1	1	1	1	1		
Illawarra Born	1	1	1	1	1	1	1	1	1	1	1	1	1	1	1	1		1
JPS-FUS	1	1	1	1			1	1	1	1	1	1	1	1	1	1	1	1
MUSP	1	1	1	1	1		1	1	1	1	1	1	1	1	1	1	1	1
ACROSSOLAR Study	1	1	1	1			1	1	1	1		1	1	1	1	1		1
GINIplus Birth Cohort		1					1	1	1	1			1	1	1	1		1
LISAplus Birth Cohort		1					1	1	1	1			1	1	1	1		1
LifeLines Cohort	1	1	1	1	1	1	1	1	1	1	1	1	1	1	1	1	1	1
Lifeways Cohort	1	1	1	1			1	1	1	1			1	1	1	1		
PAS	1	1	1	1	1		1	1	1	1	1		1	1	1	1		
TMM BirThree Cohort	1	1	1	1	1	1	1	1	1	1	1	1	1	1	1	1	1	1

Table 1. Summary of data collected by three generations of included multigenerational cohort studies<sup>a</sup>

<sup>a</sup>Explanation of the collected data's category

Physical Examination (PE): Anthropometry, blood pressure, pulmonary function, electrocardiogram, skin autofluorescence, neuropsychiatric health, cognition, etc.

General Information (GI): Demographics, socioeconomics, family composition, employment, education, income, etc.

Health Status (HS): Medical history, medication use, healthcare use, reproductive health, child birth and development, birth weight, etc.

Lifestyle and Environment (L&E): Physical activity, nutrition, diet, smoking, alcohol using, drug taking, sleep, physical environment, etc.

Psychosocial Parameters (PP): Depression, anxiety, quality of life, well-being, health perception, somatization, personality, stress, social support, independence, etc.

Biomaterials and Genomics (B&G): Blood sample, urine sample, DNA etc.

<sup>b</sup>F0: Generation 1/grandparents; F1: Generation 2/parents; F2: Generation 3/children.

involved and many scientific questions can be addressed in one multigenerational cohort with comprehensive data collected in this cohort.

#### Threat

Conducting multigenerational human cohort studies is difficult. Retrospective cohort studies are vulnerable to recall bias,<sup>33</sup> and prospective cohort studies are hard to conduct as well since they require long-term follow-up and a large financial investment. And both these two kinds of cohorts are prone to miss data which is the common disadvantage of long-term cohorts.<sup>34</sup> Even if the data is collected regularly, the critical periods of events or disease

development usually can't be identified under the analysis of general statistical methods. The independent effects are also difficult to determine due to inevitable measurement errors.<sup>35</sup> Furthermore, the explanation of research findings of multigenerational human cohort studies is complicated. Although it is easy and common to attribute to maternal inheritance, various epigenetic and transgenerational effects have been demonstrated to be paternal inheritance.<sup>36</sup>

## Interpretation

For decades, evidence demonstrating that inherent properties can be transmitted across more than two generations has changed our

	Childhood	Psycl Fa		Natural Events	Others		
Smoking /Alcohol Using /Drug Taking	Factors	Genetics			Physical Environment		
	Medical History	Reproc		Phy	vsical A	Activity	
		Fact	tors		Physical Activity		
Demographics /Socioeconomics	Health Statu	S	Diet/Nut		trition		value 0 4 8 12 16






Figure 7. Summary of main outcomes of included multigenerational cohorts. Size of rectangle is proportional to the number of outcomes from included cohorts.

knowledge of genetics and disease susceptibility theories.<sup>37,38</sup> Pioneering research on humans revealed that exposure to smoking, famine, endocrine disruptors, or trauma could influence two to three generations' offspring, which prompted a significant change in people's view of heredity.<sup>39-44</sup> However, multigenerational cohort studies conducted on humans were limited, especially for

transgenerational inheritance studies.<sup>8,45</sup> Particularly, only a few studies begin at an early-life stage and sustain long term. Although child–mother pairs are usually recruited for birth cohort studies,<sup>46–48</sup> and grown-up children from existing cohorts may be recruited in other new cohorts,<sup>49–51</sup> rarely are cohorts that include integrated and completed three-generation data.<sup>14</sup>

Although there's limited evidence of intergenerational and transgenerational inheritance for humans at present, some outstanding findings need to be noticed. For instance, a Swedish study found that providing proper nutrition to paternal grandparents when they were ten years old could decrease cardiovascular diseases and diabetes mellitus risk<sup>52</sup> and extend lifespan<sup>53</sup> of their grandchildren. There were also studies claimed that grandparents' obesity condition might have an impact on grandchildren's obesity either directly by grandparents to shape grandchildren's behavioral decisions or indirectly by their parents.54,55 Golding et al. demonstrated that when both grandmother and mother had smoked, compared to mothers who had not smoked, the smoking ones' female descendant had declined in height, weight, and fat/ lean/bone mass.<sup>56</sup> And the Framingham Heart Study demonstrated that grandparents who had hypertension in early life could increase the hypertension risk among grandchildren after adjusting for parental confounding factors.<sup>57</sup> In addition, studies revealed that coronary heart disease, birth weight, body mass index, and major depressive disorder have intergenerational inheritance and can transmit across three generations.<sup>58-62</sup>

## Implications for policy and future research

The underlying practical benefits of establishing and verifying intergenerational and transgenerational inheritance are significant as we can better understand the determinants of major public health problems and hence formulate feasible and efficient screening and prevention strategies to reduce the disease burden. To deeply explore intergenerational and transgenerational inheritance, more animal experiments and human multigenerational cohort studies are required.<sup>9</sup> Specifically, well-designed prospective multigenerational cohorts with large sample sizes can avoid many confounding factors and get high-quality results. Also, the collaboration between cohorts or meta-analysis of existing cohorts can synthesize current findings and provide potential new insight into DOHaD. And to determine the mechanisms of intergenerational and transgenerational inheritance, animal models, and human cohorts with more than three generations and up to F3 are needed.63

#### Strengths and limitations

Scoping reviews are comprehensive but not exhaustive enough when identifying and synthesizing the literature,<sup>64</sup> keeping a balance between the breadth and depth of study analysis.<sup>21</sup> They offer an overview of existing literature irrespective of its quality, which is broader and more contextual than systematic reviews.<sup>21,22,65</sup>

There are also some other limitations to our scoping review. First, we might not have captured all relevant multigenerational cohort studies. Nevertheless, our search strategy and the inclusion and exclusion criteria are systematic and thorough. Second, we did not formally assess the quality of the included studies, and quantitative data synthesis was not feasible either. Third, our review included only studies published in English. Studies published in other languages are worth reviewing in future research.

#### Conclusion

We identified 28 unique multigenerational cohort studies and proposed a four-type categorization scheme. The sample size, study duration, and follow-up of cohorts differed. Most cohorts have comprehensive data collection schemes, and a large number of exposures and outcomes were investigated. Most studies aim to disentangle genetic, lifestyle and environmental contributions to the development of diseases across generations.

This scoping review provides evidence for the potential implications of multigenerational cohort studies on the developmental origins of health and disease and intergenerational inheritance. We call for more research on large multigenerational well-characterized cohorts, up to four or even more generations, and more studies from low- and middle-income countries.

**Supplementary material.** The supplementary material for this article can be found at https://doi.org/10.1017/S2040174424000035.

**Data availability statement.** All data generated or analyzed during this study are included in this published article and its supplementary files.

#### Acknowledgments. None.

Author contribution. Jie Tan and Zifang Zhang are contributed equally. Jie Tan: Investigation, Methodology, Writing the original draft. Zifang Zhang: Investigation, Software, Visualization. Xiaolin Xu: Conceptualization, Supervision. Lijing L. Yan: Writing – review and editing.

**Financial support.** This study was funded by grants to XX from China Medical Board Open Competition Program (21-416).

Competing interests. None.

#### References

- Barker DJ. The origins of the developmental origins theory. J Intern Med. 2007; 261(5), 412–417.
- Hanson MA, Gluckman PD. Early developmental conditioning of later health and disease: physiology or pathophysiology? *Physiol Rev.* 2014; 94(4), 1027–1076.
- Hoffman DJ, Powell TL, Barrett ES, Hardy DB. Developmental origins of metabolic diseases. *Physiol Rev.* 2021; 101(3), 739–795.
- Gage SH, Munafò MR, Davey Smith G. Causal inference in developmental origins of health and disease (DOHaD) research. *Annu Rev Psychol.* 2016; 67(1), 567–585.
- O'Donnell KJ, Meaney MJ. Fetal origins of mental health: the developmental origins of health and disease hypothesis. *Am J Psychiatry*. 2017; 174(4), 319–328.
- Oestreich AK, Moley KH. Developmental and transmittable origins of obesity-associated health disorders. *Trends Genet.* 2017; 33(6), 399–407.
- Warmink-Perdijk WDB, Peters LL, Tigchelaar EF, et al. Lifelines NEXT: a prospective birth cohort adding the next generation to the threegeneration lifelines cohort study. Eur J Epidemiol. 2020; 35(2), 157–168.
- Arshad SH, Karmaus W, Zhang H, Holloway JW. Multigenerational cohorts in patients with asthma and allergy. *J Allergy Clin Immunol*. 2017; 139(2), 415–421.
- Mørkve Knudsen T, Rezwan FI, Jiang Y, Karmaus W, Svanes C, Holloway JW. Transgenerational and intergenerational epigenetic inheritance in allergic diseases. J Allergy Clin Immunol. 2018; 142(3), 765–772.
- Sutton EF, Gilmore LA, Dunger DB, et al. Developmental programming: state-of-the-science and future directions-summary from a Pennington biomedical symposium. Obesity. 2016; 24(5), 1018–1026.
- Padmanabhan V, Cardoso RC, Puttabyatappa M. Developmental programming, a pathway to disease. *Endocrinology*. 2016; 157(4), 1328–1340.
- Hochberg Z, Feil R, Constancia M, et al. Child health, developmental plasticity, and epigenetic programming. Endocr Rev. 2011; 32(2), 159–224.

- Duijts L, Reiss IK, Brusselle G, de Jongste JC. Early origins of chronic obstructive lung diseases across the life course. *Eur J Epidemiol.* 2014; 29(12), 871–885.
- Harville EW, Breckner D, Shu T, Cooper M, Bazzano LA. Establishing a three-generation prospective study: Bogalusa daughters. *J Dev Orig Health Dis.* 2020; 11(2), 188–195.
- Slade T, Chapman C, Swift W, Keyes K, Tonks Z, Teesson M. Birth cohort trends in the global epidemiology of alcohol use and alcohol-related harms in men and women: systematic review and metaregression. *BMJ Open*. 2016; 6(10), e011827.
- Vrijheid M, Casas M, Bergström A, et al. European birth cohorts for environmental health research. *Environ Health Perspect*. 2012; 120(1), 29–37.
- Welham J, Isohanni M, Jones P, McGrath J. The antecedents of schizophrenia: a review of birth cohort studies. *Schizophr Bull.* 2009; 35(3), 603–623.
- Larsen PS, Kamper-Jørgensen M, Adamson A, et al. Pregnancy and birth cohort resources in europe: a large opportunity for aetiological child health research. Paediatr Perinat Epidemiol. 2013; 27(4), 393–414.
- Campbell A, Rudan I. Systematic review of birth cohort studies in Africa. J Glob Health. 2011; 1(1), 46–58.
- Alduraywish SA, Lodge CJ, Campbell B, *et al.* The march from early life food sensitization to allergic disease: a systematic review and meta-analyses of birth cohort studies. *Allergy.* 2016; 71(1), 77–89.
- Pham MT, Rajić A, Greig JD, Sargeant JM, Papadopoulos A, McEwen SA. A scoping review of scoping reviews: advancing the approach and enhancing the consistency. *Res Synth Methods.* 2014; 5(4), 371–385.
- Arksey H, O'Malley L. Scoping studies: towards a methodological framework. Int J Soc Res Methodol. 2005; 8(1), 19–32.
- Kuriyama S, Metoki H, Kikuya M, *et al.* Cohort profile: Tohoku medical megabank project birth and three-generation Cohort study (TMM BirThree Cohort study): rationale, progress and perspective. *Int J Epidemiol.* 2020; 49(1), 18–19m.
- 24. Felix JF, Joubert BR, Baccarelli AA, *et al.* Cohort profile: pregnancy and childhood epigenetics (PACE) consortium. *Int J Epidemiol.* 2018; 47(1), 22–23u.
- Stolk RP, Rosmalen JG, Postma DS, et al. Universal risk factors for multifactorial diseases: lifeLines: a three-generation population-based study. Eur J Epidemiol. 2008; 23(1), 67–74.
- Townsend MK, Trabert B, Fortner RT, et al. Cohort profile: the ovarian cancer Cohort consortium (OC3). Int J Epidemiol. 2022; 51(3), e73–e86.
- 27. Manolio TA, Collins FS, Cox NJ, *et al.* Finding the missing heritability of complex diseases. *Nature*. 2009; 461(7265), 747–753.
- Taouk L, Schulkin J. Transgenerational transmission of pregestational and prenatal experience: maternal adversity, enrichment, and underlying epigenetic and environmental mechanisms. *J Dev Orig Health Dis.* 2016; 7(6), 588–601.
- Vassoler FM, Sadri-Vakili G. Mechanisms of transgenerational inheritance of addictive-like behaviors. *Neuroscience*. 2014; 264, 198–206.
- Karatsoreos IN, Thaler JP, Borgland SL, Champagne FA, Hurd YL, Hill MN. Food for thought: hormonal, experiential, and neural influences on feeding and obesity. *J Neurosci.* 2013; 33(45), 17610–17616.
- Youngson NA, Whitelaw E. Transgenerational epigenetic effects. Annu Rev Genomics Hum Genet. 2008; 9(1), 233–257.
- 32. Heindel JJ, McAllister KA, Worth L Jr., Tyson FL. Environmental epigenomics, imprinting and disease susceptibility. *Ciba F Symp.* 2006; 1(1), 1–6.
- McGee G, Weisskopf MG, Kioumourtzoglou MA, Coull BA, Haneuse S. Informatively empty clusters with application to multigenerational studies. *Biostatistics*. 2020; 21(4), 775–789.
- Harville EW, Kruse AN, Zhao Q. The impact of early-life exposures on women's reproductive health in adulthood. *Curr Epidemiol Rep.* 2021; 8(4), 175–189.
- 35. Hallqvist J, Lynch J, Bartley M, Lang T, Blane D. Can we disentangle life course processes of accumulation, critical period and social mobility? An analysis of disadvantaged socio-economic positions and myocardial

infarction in the stockholm heart epidemiology program. Soc Sci Med. 2004; 58(8), 1555–1562.

- 36. Zambrano E, Martínez-Samayoa PM, Bautista CJ, *et al.* Sex differences in transgenerational alterations of growth and metabolism in progeny (F2) of female offspring (F1) of rats fed a low protein diet during pregnancy and lactation. *J Physiol.* 2005; 566(1), 225–236.
- Fitz-James MH, Cavalli G. Molecular mechanisms of transgenerational epigenetic inheritance. Nat Rev Genet. 2022; 23(6), 325–341.
- Bošković A, Rando OJ. Transgenerational epigenetic inheritance. Annu Rev Genet. 2018; 52(1), 21–41.
- Accordini S, Calciano L, Johannessen A, *et al.* A three-generation study on the association of tobacco smoking with asthma. *Int J Epidemiol.* 2018; 47(4), 1106–1117.
- Mahon GM, Koppelman GH, Vonk JM. Grandmaternal smoking, asthma and lung function in the offspring: the lifelines cohort study. *Thorax*. 2021; 76(5), 441–447.
- Zimmet P, Shi Z, El-Osta A, Ji L. Epidemic T2DM, early development and epigenetics: implications of the Chinese famine. *Nat Rev Endocrinol.* 2018; 14(12), 738–746.
- Heijmans BT, Tobi EW, Stein AD, *et al.* Persistent epigenetic differences associated with prenatal exposure to famine in humans. *Proc Natl Acad Sci* U S A. 2008; 105(44), 17046–17049.
- Lombó M, Herráez P. The effects of endocrine disruptors on the male germline: an intergenerational health risk. *Biol Rev Camb Philos Soc.* 2021; 96(4), 1243–1262.
- 44. Greenblatt-Kimron L, Shrira A, Rubinstein T, Palgi Y. Event centrality and secondary traumatization among Holocaust survivors' offspring and grandchildren: a three-generation study. J Anxiety Disord. 2021; 81, 102401.
- Stegemann R, Buchner DA. Transgenerational inheritance of metabolic disease. Semin Cell Dev Biol. 2015; 43, 131–140.
- Géa-Horta T, Silva Rde C, Fiaccone RL, Barreto ML, Velásquez-Meléndez G. Factors associated with nutritional outcomes in the mother-child dyad: a population-based cross-sectional study. *Public Health Nutr.* 2016; 19(15), 2725–2733.
- Liu Y, Chen HJ, Liang L, Wang Y. Parent-child resemblance in weight status and its correlates in the United States. *PLoS One*. 2013; 8(6), e65361.
- Dearth-Wesley T, Gordon-Larsen P, Adair LS, Zhang B, Popkin BM. Longitudinal, cross-cohort comparison of physical activity patterns in Chinese mothers and children. *Int J Behav Nutr Phys Act.* 2012; 9(1), 39.
- Kannel WB, Feinleib M, McNamara PM, Garrison RJ, Castelli WP. An investigation of coronary heart disease in families. The Framingham offspring study. Am J Epidemiol. 1979; 110(3), 281–290.
- Cruickshanks KJ, Nondahl DM, Johnson LJ, et al. Generational differences in the 5-year incidence of age-related macular degeneration. JAMA Ophthalmol. 2017; 135(12), 1417–1423.
- Dougan MM, Willett WC, Michels KB. Prenatal vitamin intake during pregnancy and offspring obesity. *Int J Obes (Lond)*. 2015; 39(1), 69–74.
- Kaati G, Bygren LO, Edvinsson S. Cardiovascular and diabetes mortality determined by nutrition during parents' and grandparents' slow growth period. *Eur J Hum Genet.* 2002; 10(11), 682–688.
- Bygren LO, Kaati G, Edvinsson S. Longevity determined by paternal ancestors' nutrition during their slow growth period. *Acta Biotheor*. 2001; 49(1), 53–59.
- Li B, Adab P, Cheng KK. The role of grandparents in childhood obesity in China - evidence from a mixed methods study. *Int J Behav Nutr Phys Act.* 2015; 12(1), 91.
- Kanmiki EW, Fatima Y, Mamun AA. Multigenerational transmission of obesity: a systematic review and meta-analysis. *Obes Rev.* 2022; 23(3), e13405.
- 56. Golding J, Northstone K, Gregory S, Miller LL, Pembrey M. The anthropometry of children and adolescents may be influenced by the prenatal smoking habits of their grandmothers: a longitudinal cohort study. *Am J Hum Biol.* 2014; 26(6), 731–739.
- Niiranen TJ, McCabe EL, Larson MG, *et al.* Risk for hypertension crosses generations in the community: a multi-generational Cohort study. *Eur Heart J.* 2017; 38(29), 2300–2308.

- Emanuel I, Filakti H, Alberman E, Evans SJ. Intergenerational studies of human birthweight from the 1958 birth cohort. 1. Evidence for a multigenerational effect. *Br J Obstet Gynaecol.* 1992; 99(1), 67–74.
- Josefsson A, Vikström J, Bladh M, Sydsjö G. Major depressive disorder in women and risk for future generations: population-based three-generation study. *BJPsych Open.* 2019; 5(1), e8.
- Murrin CM, Kelly GE, Tremblay RE, Kelleher CC. Body mass index and height over three generations: evidence from the lifeways cross-generational cohort study. *BMC Public Health.* 2012; 12(1), 81.
- Ranthe MF, Petersen JA, Bundgaard H, Wohlfahrt J, Melbye M, Boyd HA. A detailed family history of myocardial infarction and risk of myocardial infarction–a nationwide cohort study. *PLoS One.* 2015; 10(5), e0125896.
- 62. Weissman MM, Berry OO, Warner V, *et al.* A 30-year study of 3 Generations at high risk and Low risk for depression. *Jama Psychiat.* 2016; 73(9), 970–977.
- 63. van Steenwyk G, Roszkowski M, Manuella F, Franklin TB, Mansuy IM, Skinner M. Transgenerational inheritance of behavioral and metabolic effects of paternal exposure to traumatic stress in early postnatal life: evidence in the 4th generation. *Environ Epigenet*. 2018; 4(2), dvy023.
- 64. Levac D, Colquhoun H, O'Brien KK. Scoping studies: advancing the methodology. *Implement Sci.* 2010; 5(1), 69.
- 65. Peters MD, Godfrey CM, Khalil H, McInerney P, Parker D, Soares CB. Guidance for conducting systematic scoping reviews. *Int J Evid Based Healthc*. 2015; 13(3), 141–146.