Bulletin of Entomological Research

cambridge.org/ber

Research Paper

Cite this article: Bermúdez NC, de la Pava N, Cáceres JSD, Silva-Torres CSA, Torres JB (2024). Long-term suitability of an alternative host for rearing the sugarcane stalk borer parasitoid *Tetrastichus howardi. Bulletin of Entomological Research* **114**, 347–358. https:// doi.org/10.1017/S0007485324000129

Received: 26 October 2023 Revised: 31 January 2024 Accepted: 16 February 2024 First published online: 17 April 2024

Keywords:

applied biological control; Crambidae; *Diatraea saccharalis*; geometric morphometrics; quality control

Corresponding author: Jorge Braz Torres; Email: jorge.torres@ufrpe.br

© Universidade Federal Rural de Pernambuco, 2024. Published by Cambridge University Press



Long-term suitability of an alternative host for rearing the sugarcane stalk borer parasitoid *Tetrastichus howardi*

Natalia Carolina Bermúdez¹, Nataly de la Pava²,

Juan Sebastián Dueñas Cáceres¹ 💿, Christian Sherley Araújo da Silva-Torres¹ 💿

and Jorge Braz Torres¹

¹Departamento de Agronomia-Entomologia, Universidade Federal Rural de Pernambuco, Rua Dom Manoel de Medeiros, S/N, Dois Irmãos, 52171-900 Recife, PE, Brazil and ²Facultad de Ingeniería Programa de Ingeniería Agronómica, Universidad del Magdalena, Cra 32 n 22 08, Laboratorio de Entomología, Santa Marta, Colombia

Abstract

The continuous utilisation of an alternative host may influence parasitoid performance across successive generations due to conditioning in natal hosts. Tetrastichus howardi (Olliff) has successfully been reared using Tenebrio molitor L. pupae as a feasible alternative host. However, the extended rearing of *T. howardi* on this alternative host may impact the biological features of the parasitoids. Parasitoids were reared using T. molitor pupae for 30 consecutive generations. Quality criteria were assessed during the generations F5, F15, and F30, offering pupae of the target pest, Diatraea saccharalis (Fabr.), and compared with the F0 generation (parasitoids reared in D. saccharalis pupae). Criteria included assessments of parasitism performance, host selection, and wing form variation in the parasitoid wasps. Additionally, we examined the fecundity of T. howardi females that emerged from both hosts, considering their age, egg loading before and after one oviposition, as well as parasitism of sugarcane stalk borer pupae. Rearing T. howardi using pupae of T. molitor did not affect its biological traits or preference for the target pest for 30 generations. After parasitism, the parasitoid left the host pupa inside the stalk, and one oviposition was enough to kill D. saccharalis pupae and obtain viable parasitoid progeny. Female sexual maturation and egg loading occurred 72 and 96 h after parasitoid emergence. Egg-loading recovery after parasitism did not happen within 24 h. T. howardi can be reared for up to 30 generations using alternative hosts without compromising its parasitism performance or egg loading.

Introduction

Applied biological control (ABC) relies on the large-scale rearing of natural enemies that offer both quality (sex ratio, body size, female fecundity, fertility, parasitism/predation rate, etc.) and cost-effectiveness. The development of artificial diets and rearing methods for target pests (parasitoid hosts) is the first milestone for ABC (Leppla, 1984). This step helped to mitigate contamination risks within the insectary, ensured a consistent supply of hosts/prey, and reduced rearing costs, among others (Leppla and Ashley, 1989). Notably, the advancements in artificial diets and the refinement of rearing techniques have significantly contributed to ABC by enabling the effective use of parasitoids against various agricultural and veterinary pests (Morales-Ramos *et al.*, 2023).

Biological control plays a role in managing stalk (a.k.a. stem) borer pests (Lepidoptera: Crambidae) that affect crops like sugarcane, rice, and maize (Kondo *et al.*, 2020). Larvae of Crambidae such as of *Diatraea* spp. bore into host plant stems impairing control through insecticide applications. On the other hand, biological control agents can reach the pest within the plant stem, offering a sustainable and environmentally friendly approach to managing pests while reducing the reliance on chemical insecticides (van Lenteren *et al.*, 2003). Additionally, mass rearing and strategic release of beneficial organisms into agricultural ecosystems have been essential in protecting crop yield and enhancing food security (Settle *et al.*, 1996). This approach enhances agricultural sustainability and reduces the ecological footprint of crop cultivation, underscoring its critical role in our efforts to meet growing global demands for food and bioenergy.

ABC has strengthened by the use of alternative hosts with reduced costs for different natural enemy species worldwide. For instance, *Trichogramma* spp. has been reared on eggs of *Sitotroga cerealella* (Olivier), *Ephestia kuehniella* (Zeller), and *Ostrinia furnacalis* (Guenée) (Pratissoli *et al.*, 2010; Li *et al.*, 2019; Moghaddassi *et al.*, 2019). Furthermore, pupae of the yellow mealworm *Tenebrio molitor* L. have been used for rearing *Sclerodermus guani* Xiao & Wu to control the Japanese pine sawyer, *Monochamus alternatus* (Hope) (Coleoptera: Cerambycidae) (Hu *et al.*, 2017). Lately, yellow mealworm pupa has been adopted to rear the parasitoids *Trichospilus diatraeae* Cherin & Margabandhu, *Palmistichus elaeisis* Delvare & LaSalle, and *Tetrastichus howardi* (Olliff) (Pereira *et al.*, 2021), registered to release against lepidopteran defoliators of *Eucalyptus* and sugarcane stalk borers (AGROFIT, 2023).

T. howardi is a cosmopolitan, gregarious endoparasitoid that naturally parasitises different lepidopteran pests (Silva-Torres et al., 2010; Vargas et al., 2011; Barbosa et al., 2015; Pereira et al., 2015; Piñeyro et al., 2016). The life history and behavioural traits of T. howardi make it a candidate biocontrol agent against pupae of sugarcane stalk borers. Although currently used egg and larval parasitoids do not target pupae, parasitism does occur on the larvae of sugarcane borers (Vargas et al., 2011; Pereira et al., 2015). Released T. howardi find the sugarcane borer pupa inside the stem in the field (Kfir et al., 1993; Barbosa et al., 2019); they fulfil development and accomplish parasitism when reared at temperatures ranging from 18 to 34°C (Yan et al., 2024). Additionally, they can be reared in a laboratory on pupae of different alternative host species (Barbosa et al., 2015; Piñeyro et al., 2016; Pereira et al., 2021), including pupae of T. molitor (Vargas et al., 2011; Barbosa et al., 2019; Tiago et al., 2019).

Even though T. howardi can be reared in different alternative hosts in the laboratory, T. molitor pupae are preferred for commercial rearing (Tiago et al., 2019; Machado et al., 2023). There are many advantages of using T. molitor pupae as a host for T. howardi: they are less demanding of dietary and rearing conditions, can be mass-reared easily, and are readily available commercially. In addition, the estimated cost of producing 1000 pupae of T. molitor, reared on starter poultry feed, is approximately 28.57 US dollars, resulting in an average production of 130.5 T. howardi parasitoids per pupa (≈130,000 parasitoids). This means the estimated cost per adult parasitoid is only 0.00022 US dollars (Machado et al., 2023). It's important to note that even though pupae from Lepidoptera species maintain a closer biological relationship with the target pest, the sugarcane borer, the alternative host T. molitor, a coleopteran species, serves as an excellent host for large-scale commercial rearing if it does not negatively impact the parasitoid's performance against the target pest.

T. howardi is a gregarious parasitoid belonging to the Eulophidae family. Gregarious eulophids exhibit the intriguing behaviour of remaining with the cryptic host after locating it, allowing for multiple oviposition events (Matthews et al., 2009; Silva-Torres et al., 2010; Pereira et al., 2017). After the host location, a female T. howardi may engage in superparasitism to overcome larger hosts, potentially depleting her egg supply for further parasitism. A single female T. howardi attains better parasitism (% of parasitism and offspring production) attacking a median-sized host pupa (33.3-64.8 mg) (N.C. Bermudez, unpublished data), but also parasitises successfully larger hosts like sugarcane borers (≈160 mg) (Vargas, 2013). Beyond host size, external cues and the host's internal defence mechanisms can be affected by the natal host of the parasitoid (Silva-Torres et al., 2005). To overcome host defence, female parasitoids may inject venom into the host after the initial oviposition. Venom injection enhances offspring survival by preventing egg encapsulation, melanisation, and counter-attacking the host's immune system (Pennacchio and Strand, 2006; Andrade et al., 2010). The learning process and memory acquisition, including pre-imaginal learning shortly after adult emergence, play a crucial role in host selection (Cortesero and Monge, 1994; Gandolfi et al., 2003; Dauphin et al., 2009). As a result, the parasitoid may develop a preference for the natal host, thus influencing pest control once released into the field. Thus, alternative hosts used for extended periods in rearing facilities may alter the parasitoid's ability to locate hosts and its overall parasitism performance in the field (Liu *et al.*, 2017).

This research aimed to examine behavioural characteristics of the parasitoid *T. howardi* and parasitism performance in response to continuous rearing on the alternative host *T. molitor*. The fitness and preference of *T. howardi* for *Diatraea saccharalis* pupae were evaluated after successive generations of parasitoid rearing on the alternative host. We also determined the egg load patterns in female *T. howardi* reared on *D. saccharalis* and *T. molitor* pupae and the number of ovipositions required to achieve viable parasitism. Additionally, the ability of female *T. howardi* to produce new eggs (egg load replenishment) after parasitism was evaluated. Finally, the influence of the natal host on the wing shape and parasitoid size variation were assessed as indirect parasitoid quality.

In this context, we tested four hypotheses: (i) rearing *T. howardi* up to 30 generations using the alternative host, pupae of *T. molitor*, would not affect its choice of the target host or influence parasitism performance; (ii) parasitism of sugarcane borer, a larger host pupa, will require *T. howardi* females successful oviposition, reducing the egg loading, hence restrain further host parasitism; (iii) *T. howardi* females would require a resting period after oviposition to re-establish egg loading; and (iv) *T. howardi* females, upon locating a sugarcane borer pupa inside the stalk, will choose to remain inside to avoid competition with other females and ensure successful parasitism.

Materials and methods

Insect population sources and rearing methods

A colony of the sugarcane stalk borer, *D. saccharalis*, was established in the 'Laboratório de Controle Biológico de Insetos' of the Universidade Federal Rural de Pernambuco, Recife, Pernambuco State, Brazil, using pupae donated by the 'Associação de Plantadores de Cana da Paraíba (ASPLAN)', located in the district of Pitanga da Estrada, Mamanguape, PB, Brazil. The colony was kept at $22 \pm 1^{\circ}$ C, $70 \pm 10^{\circ}$ relative humidity, and a photoperiod of 12:12 h L:D.

Larvae of D. saccharalis were fed with an artificial diet prepared after Hensley and Hammond (1968). The diet consisted of soybean meal, wheat germ, sugar, vitamin solution, Wesson salts, ascorbic acid, water, and anti-contaminants (Nipagin and antibiotics). The rearing procedures were according to Fonseca et al. (2015). Briefly, after hatching larvae were transferred to vials $(7.5 \times 14 \text{ cm}^2 \text{ in diameter} \times \text{height})$ containing an artificial diet. After 30 days, larvae were transferred to plastic boxes $(30 \times 18 \times 4 \text{ cm}^3, L \times W \times H)$, where they received this diet until pupation. Pupae were collected and transferred to acrylic boxes $(8.5 \times 8.0 \text{ cm}^2)$ lined with filter paper containing a wet cotton pad inside bottle caps until adult emergence. The adults were fed with a 10% honey-water solution, provided in moistened cotton in bottle caps. Adult rearing cages were cylindrical tubes of polyvinyl chloride measuring 22×20 cm² (height × diameter) and lined with paper for oviposition. Eggs were immersed in a solution consisting of 1% copper sulphate and 3% formalin for 3 min, after which they were thoroughly rinsed with distilled water. After 5-6 days of incubation, eggs were placed in Petri plates $(2 \times 15 \text{ cm}^2, \text{ height} \times \text{ diameter})$, where larvae emerged to start a new rearing cycle.

The yellow mealworm, *T. molitor*, has been maintained in the laboratory as previously mentioned since 2016. Larvae and adults fed on a diet of 97% wheat flour and 3% yeast, as described in Torres *et al.* (2006). In addition, slices of carrots, sweet potatoes, or sugarcane stalks are offered as part of the diet. Pupae served for parasitoid rearing and colony maintenance.

The parasitoid *T. howardi* colony initiated from parasitised *D. saccharalis* pupae donated by the 'Laboratório de Controle Biológico de Insetos (LECOBIOL)' located at the Universidade Federal da Grande Dourados, Dourados, MS, Brazil. After emergence, adult parasitoids were transferred to glass tubes $(10 \times 2 \text{ cm}^2$, height × diameter) at a rate of seven females and a male per vial. The vials were sealed with plastic film and honey droplets were offered as food. The rearing procedure for *T. howardi* followed Vargas *et al.* (2011). Each vial with seven parasitoid females received one *T. molitor* pupa (\leq 48 h old) for 3 days. After that, the foundress females were discarded, and the pupae were reared until adult parasitoid emergence.

Sugarcane plants

Sugarcane plants (var. RB04-1443) were cultivated in cement rings (1.0 m diam. \times 0.6 m height) filled with soil up to 20 cm to the surface. Plants were maintained in a greenhouse under natural conditions of 12–13 h photophase, 23–30°C, and were irrigated as needed. Harvesting begun when plants were 10 months old. Only the median portion of the stalks, which had a diameter of 3.5–4.0 cm, was used in the bioassays. Stalks were cleaned, transported to the laboratory, and prepared for the sugarcane borer larvae and parasitism by *T. howardi*.

Could the use of alternative host impair the parasitism performance of T. howardi?

This bioassay assessed the parasitoid performance after being continuously reared on T. molitor pupae. Initially, T. howardi was reared for five generations using pupae of the target pest, D. saccharalis. Thus, emerging adults were considered the F0 generation for the alternative host, T. molitor. Parasitoids reared on D. saccharalis pupae were compared to those reared exclusively on T. molitor pupae in future generations. Therefore, the performance of T. howardi was assessed at generations F5, F15, and F30 on T. molitor as the host. Because females of T. howardi at F0 were generated exclusively from D. saccharalis, they were allowed free choice of either host pupae and considered the control for future generations of continuous rearing. Thus, the following experiments were run: generation F0 - females emerged from D. saccharalis were allowed free choice for parasitism of either host pupae; F5, F15, and F30 - females emerged from continuous rearing on T. molitor pupae were allowed free choice for parasitism of either host pupae.

Experimental arenas were Petri dishes $(12 \times 2 \text{ cm}^2, \text{diameter} \times \text{height})$ lined with filter paper (n = 20), where the female parasitoid's preference between pupae of both hosts simultaneously was assessed. Host pupae offered were 24-h-old, similar in size and weight, to ensure similarity between treatments available. At 8 a.m., 2 h after the start of the photophase, one female parasitoid, 48-h-old, honey-fed, and mated, was released into the arena. Female parasitoids were continuously monitored after released into the arena and measured: (i) elapsed time to host first choice, (ii) host first choice, and (iii) host handling time. Once the female parasitoid made her choice (indicated by the

Data of the choice test were subjected to analysis of deviance performed by generalised linear models (GLMs). The selection of the distribution utilised in the analysis was according to the nature of the data and the dispersion adjustment of the models. Thus, results referring to first choice, percentage of pupa parasitised, and effectively parasitised pupae were subjected to a GLM analysis using a binomial error distribution (link = logit). The time to first choice, the proportion of sex ratio, and morphometric variables were analysed using a GLM with a Gaussian error distribution (link = identity). When necessary to assess differences between generations of T. howardi that emerged in the same natal host, the data were subjected to a contrast analysis, making a comparison of means between the levels of this variable (F0, F5, F15, and F30) ($\alpha = 0.05$). Finally, the variables of time spent on the pupa and the number of offspring produced were analysed using a GLM with a Poisson distribution (link = log) when it was necessary to adjust the model with a quasi-Poisson distribution of the error. A residual analysis was performed on each model to ensure the error distribution and model building were adequate. The analyses were performed using R software (R Core Team, 2020).

Geometric and traditional morphometrics of wasp wings and legs

Female wing shape and leg morphometry were measured by taking random samples of females that emerged per D. saccharalis pupa. Before taking measurements, females were frozen to death. Photos of the right forewing and right hindleg were taken using a digital camera connected to a stereomicroscope, a DIGILAB DI-150B (5× magnification). Image quality was enhanced using software GIMP V.2.10.30 when necessary. Images of the right forewings and hindlegs of females that emerged at the F0 (n = 42), F5 (n = 24), F15 (n = 36), and F30 (n = 36) generations were captured. To study wing shape variation 18 landmarks (LMs) (fig. 1S) were defined and digitised using TPSUtil v.1.74 and TPSdig2 v.2.30 (Rohlf, 2017). Before running the morphometric analysis, all traits were digitised twice to test every LM against definition error through the performance of a Procrustes analysis of variance (ANOVA) using MorphoJ v.1.07a (Klingenberg, 2011). Using the same software, a generalised Procrustes superposition analysis was performed on wings removing the influence of size, position, and orientation to shape variables (Rohlf and Slice, 1990). With these variables, a covariance matrix of the individual shapes was obtained to proceed with the corresponding multivariate analyses.

A principal component analysis (PCA) was carried out individually for each of the digitised trait covariance matrices to replicate and visually represent the shape space (Pearson, 1901). Following the identification of related groupings, the classifier generations (F0, F5, F15 and F30) group was used to conduct a discriminant analysis using the canonical variate analysis. Mahalanobis and Procrustes distances were used to calculate a permutation test (10,000 runs) between groups and display the corresponding *P*-values. Multivariate regression analysis was used with Procrustes coordinates as the dependent variable and the size centroid as the independent variable to investigate the impact of size on the wing shape (allometry) (Monteiro, 1999). For traditional morphometry, the size of the wings and legs was determined from LMs 1–15, whereas wing width considered LMs 13–18 (fig. 1S). Tibia size was the length between the joints of the tibia with the femur and the tarsus.

Egg loading in T. howardi as a function of age, natal host, and ovipositions

Ageing and natal host (assay I)

The pre-oviposition period and reproductive output were determined by the egg load of the female parasitoid. Both D. saccharalis and T. molitor were used as parental hosts. Female parasitoids were dissected under a light stereomicroscope MOTIC SMZ-168 $(5 \times \text{magnification})$ to account for eggs developing in the ovaries. Parasitised pupae of D. saccharalis or T. molitor were held in glass vials for parasitoid emergence, upon which honey droplets were offered on the inner walls of the vial as food for emerging adults. Mating was allowed until the time of the experiment. Females of six different age intervals (0-24, 24-48, 72-96, 96-120, and 120-144 h old) were collected and dissected for egg loading. Females accounted for a specific interval were those that emerged before 10 a.m. of the upper time limit (i.e. 0-24 h old, honey-fed, and mated before 10 a.m. of the first 24 h of emergence). For data characterisation, females from each age interval were considered as 24, 48, 72, 96, 120, and 144 h old. In each age interval, females were aspirated into 1.5-ml microcentrifuge tubes, frozen to death at -10° C, and later dissected. With the help of a razor blade, we cut open the abdomen of the female, and its contents were extracted using two needles. A cover slip was placed over the female's abdomen, gently pressed down, and the slide containing the female was observed under the microscope to count the number of fully developed eggs in the oviducts.

Superparasitism on a host pupa (assay II)

We measured the number of females' viable ovipositions and the egg-loading recovery following parasitism. Females of T. howardi, 48 h old, mated, and honey-fed, emerged from one of the two parental hosts, D. saccharalis or T. molitor, were evaluated. We recorded the number of ovipositions per 24-48-h-old pupa of D. saccharalis. Host pupae were placed in Petri dishes $(3.5 \times 1 \text{ cm}^2 \text{ in diameter} \times \text{height})$ and offered to parasitoids 24 h later. The next day, each Petri dish received a 48-h-old female parasitoid. It was observed continuously during 10 h of photophase (8 a.m. to 6 p.m.) for host oviposition. Females were assigned to oviposit up to one, two, or three times on the same pupa (treatments). An oviposition event consists of the female mounting on the pupa, ovipositor insertion into the host, ovipositor extraction, and finally moving away from the host (Rodrigues et al., 2021). There were ten replicates (females) per each oviposition $(1-3\times)$ treatment. After oviposition on the host pupa, parasitoid females were collected, stored in a 1.5-ml microcentrifuge tube, and stored at -10° C until dissection. In the control group, we used naïve 48-h-old mated females, and honey-fed were killed at -10°C for dissection and egg count.

Parasitised pupae were reared to assess the parasitism rate and number of offspring produced per pupa. Additionally, the parasitism rate also considered dead pupae with mummified parasitoids inside. This information provided insights into unviable parasitism due to host nutrition and defence mechanisms.

As described in the previous test, female parasitoids emerged from both *D. saccharalis* and *T. molitor* were offered a *D. saccharalis* pupae in a Petri dish, and were observed for host parasitism during 10 h of the photophase. Females that successfully completed one, two, or three ovipositions were removed from their hosts and allowed a 24-h rest period without contacting a new host. After this resting period, these females were frozen at -10° C and dissected to count the number of eggs in their ovaries (see fig. 2S). As a control group, 48-h-old honey-fed and mated naïve females were used.

Sequential oviposition on different host pupa (assay III)

The performance of *T. howardi* was measured after successive ovipositions. Thus, 96-h-old mated, honey-fed females were allowed two sequential ovipositions within a 10-h photophase of continuous observations. Females were single-released into Petri dishes $(3.5 \times 1 \text{ cm}^2, \text{ diameter} \times \text{height})$ containing one pupa of *D. saccharalis* 24–48 h old. Right after parasitism, the pupa was removed from the dish, and another non-parasitised *D. saccharalis* pupa was offered to allow a second oviposition by the same parasitoid wasp (n = 31). The observations lasted for 10 h of the photophase. After that, each pupa with a parasitism attempt was reared separately to measure either adult parasitoid or sugarcane borer emergence. Pupae with no emergence of parasitoid or host adult were dissected to certify the cause of the mortality.

The number of eggs in the ovaries of naïve females reared from *D. saccharalis* or *T. molitor* was subjected to regression analysis using PROC REG of SAS (SAS Institute, 2002) as a function of the age of the parasitoid females (24, 48, 72, 96, 120, and 144 h). Furthermore, to test the hypothesis that females have differences in egg load due to the natal host, the linear portion (slopes) of fitted models was compared between parental hosts using PROC MIXED to test the equality of the linear slopes (SAS Institute, 2002).

The number of eggs remaining in the ovary of *T. howardi* females after zero, one, two, or three sequential ovipositions on *D. saccharalis* pupa; the number of offspring produced per parasitised pupa; the number of eggs present in the parasitoid female ovary after 24 h of recovering from one, two, or three ovipositions; and the offspring production per parasitised pupa from these three sequential ovipositions were transformed into square root (x + 0.5) to meet the ANOVA assumptions and subjected to a two-way ANOVA with natal host and number of ovipositions as factors (SAS Institute, 2002). Furthermore, the percentage of parasitism and mortality due to the parasitism, and the number of parasitoids produced per parasitised pupa were tested for the hypothesis of equal performance between the first and second oviposition by a single *T. howardi* female using a chi-square test at 0.05 significance levels.

Does the T. howardi female stay with the sugarcane borer pupa?

To understand the parasitism of the sugarcane borer pupae inside the sugarcane stalk by *T. howardi*, pieces of stalks 18–20 cm in length with nodes at both ends were cut from \approx 5 cm diameter stalks. A gallery 3 cm deep was made in the stalk section between the nodes using a power drill. After that, the stalk was cut vertically into two halves, and one sugarcane borer larva was placed inside the gallery at the deepest point. Next, the two halves of the stalk were juxtaposed with rubber bands to avoid any opening other than the hole made with the drill, mimicking the natural entrance of sugarcane borers into the stalk. The larvae were 30 days old and, therefore, maintained feeding for about 5 days before moulting to pupa, which allowed the recreation of natural conditions within the gallery, including feeding residues and faeces. The stalk sections were positioned vertically within an 80-ml plastic pot that contained moistened cotton to delay decay. Each stalk section served as one observation unit. The stalk was covered by a 3-litre plastic bottle cage with two lateral openings fixed with organdie fabric for ventilation. Once the larvae reached the pupal stage, six units of stalks were placed vertically on a Styrofoam^{*} board $50 \times 32 \text{ cm}^2$ ($L \times W$) fixed inside a searching cage made with transparent Plexiglass^{*} $50 \times 45 \times 32 \text{ cm}^3$ ($L \times H \times W$). There were ten replicates (ca. 10 cages and 60 units). We measured the number of host findings and parasitism in each unit, which received 84 parasitoid females at a rate of 14 females per available pupa.

The assessments in the cages were conducted in the dark, with the help of red light, from 7 to 8 p.m., to reduce disturbance of the parasitoids. Evaluation days were 3, 6, and 9 days after releasing the female parasitoid into the cages. During each evaluation, we noted the number of parasitoid females on the pupa or inside the gallery, and the stalks were marked to indicate the presence or absence of the parasitoid female. Stalks containing parasitoid females with pupae were promptly sealed and returned individually to the observation units. They were monitored daily until the 9th day to check if the females stayed or abandoned the gallery. On the 9th day of exposure, we opened the stalks and counted the number of parasitoid females inside. The pupae were transferred to glass vials and reared until the adult emergence, either moths or parasitoids. Furthermore, we recorded the number of emerging parasitoids per pupa and the sex ratio of the offspring.

Results

Could the use of alternative host impair the parasitism performance of T. howardi?

T. howardi located and parasitised *D. saccharalis* pupae even after 30 generations of rearing in the alternate host, *T. molitor* pupae. Females emerging from *T. molitor* pupae preferred *D. saccharalis* pupae over *T. molitor* pupae ($\chi^2 = 94.33$, P < 0.0001). Furthermore, across all generations evaluated for rearing the parasitoid in the alternate host, the preference for the target host remained consistent (fig. 1). The time required for the initial selection for parasitism remained relatively consistent across the generations reared in the alternative host except generation F0,

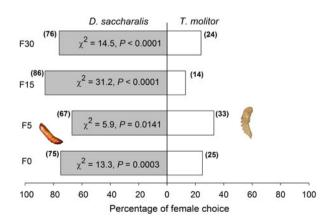


Figure 1. Females of *T. howardi* (n = 20) were allowed to choose between pupae of *D. saccharalis* or *T. molitor* after being reared continuously with the alternative host *T. molitor* pupae for 30 generations. Bars represent the percentages (values between parentheses) of females choosing either pupae over an observation period of 10 h. Chi-squares and respective *P*-values are given inside bars for pair-wise comparisons.

where *D. saccharalis* pupae served as both the natal host and target host. Females from the F0 generation made that first choice faster than those from the F5, F15, and F30 generations (table 1). The other annotated variables, such as handling time, parasitism rate, the number of progeny produced, and the sex ratio, did not portray changes across the generations reared using the alternative host (table 1).

Geometric and traditional morphometrics of wasp wings and legs

The morphometric analysis showed that rearing *T. howardi* over several generations on *T. molitor* had no impact on the size of the female's wing ($F_{3, 134} = 1.14$, P = 0.32, fig. 2A) by comparing the maximum length to the width of the forewing. Females' hindleg tibias, on the other hand, varied through generations ($F_{3, 134} = 7.10$, P < 0.0001, fig. 2B), with larger tibiae for females from the F5 and F30 generations.

The Procrustes ANOVA revealed that the group's mean square (MS) and F-values of error (MS = 0.000012, F = 0.69) were lower than those of the individuals (MS = 0.00016, F = 13.09) in the geometric morphometric analysis. It indicates that the LMs' digitisation was done correctly. The first three principal components (PC1 = 36.3%, PC2 = 14.2%, and PC3 = 9.1%) accounted for about 59.6% of the total variance in wing shape, according to the PCA generated for the wing shape. While the PC2 more clearly separates the groups (both for host and generation) (fig. 3A, B), the PC1 shows how the wing shape variation regarding the host switches between Diatraea-Diatraea (DD) and Tenebrio-Diatraea (TD) (fig. 3A) and throughout generations (fig. 3B). The distal portion of the wing (LM pointing arrows) is where the most noticeable alteration in the wing shape was observed in individuals of the F0 generation (DD) (fig. 2S). Although there is less variation in the wing morphometry of generations F5, F15, and F30, it still closely approaches the normal wing shape associated with PC1 (fig. 2S). The first composed of female wings from the F5, F15, and F30 generations, while the other was female wings from the F0 generation (DD) (fig. 4). According to the Mahalanobis and Procrustes distances, there were notable differences in the form of the wings (table 1S). Nevertheless, multivariate regression analysis did not reveal a relationship between wing size and shape (P = 0.63), with wing size accounting for only 0.48% of the variance in wing shape. In summary, there are no differences in wing shape between individuals.

Egg loading in T. howardi as a function of age, natal host, and ovipositions

Ageing and natal host (bioassay I)

The egg load increased linearly as a function of female age regardless of the parental host, *D. saccharalis* or *T. molitor* pupae (fig. 5). The pattern of egg loading by naïve *T. howardi* females was consistent with female age (PROC MIXED of SAS for equality of linear coefficient, b1-b2 = -0.027, df = 1, 115, t = -0.43, P = 0.668) (fig. 5). The mean number of eggs (+SE) found in the ovary at a mature age for females emerging from *D. saccharalis* and *T. molitor* pupae was 107.0 ± 2.9 and 99.5 ± 3.5 eggs, respectively.

Superparasitism on a host pupa (bioassay II)

The number of offspring produced by a single *T. howardi* female that emerged from either natal host was similar (fig. 6A). These included parasitising the target host pupa ($F_{1, 54} = 0.53$, P = 0.47),

Generations	Time for first choice (min)	Handling time (min)	Parasitism (%)	No. of offspring	Sex ratio (%9)
F0 ^a	26.1 ± 7.07 b	183.6 ± 37.45	93.0 ± 6.0	55.5 ± 5.63	92.8 ± 0.90
F5	223.5 ± 43.03 a	201.6 ± 56.34	100	69.7 ± 7.44	93.3 ± 0.60
F15	193.9±41.64 a	236.6 ± 38.86	100	52.3 ± 6.23	90.9 ± 0.70
F30	166.6±50.87 a	221.4 ± 37.22	92.0 ± 8.0	45.1 ± 7.46	90.6 ± 2.10
Statistics	F=4.27	F=0.71	$\chi^2 = 26.48$	F = 1.93	F = 1.29
	<i>df</i> = 3, 60	<i>df</i> = 3, 59	<i>df</i> = 3, 76	<i>df</i> = 3, 45	<i>df</i> = 3, 45
	P=0.008	<i>P</i> = 0.55	P=0.57	<i>P</i> = 0.14	<i>P</i> = 0.29

Table 1. Biological characteristics of *T. howardi* progeny obtained at different generations parasitising *D. saccharalis* pupae after continuous rearing in the alternative host *T. molitor*

^aF0 stands for females emerged from *D. saccharalis* pupae and offered pupae of *D. saccharalis* (DD) for parasitism.

and sequential ovipositions ($F_{2, 54} = 0.26$, P = 0.76). There was no interaction between these factors ($F_{2, 54} = 0.65$, P = 0.52). Conversely, the remaining eggs in the female ovaries differed between natal hosts ($F_{1, 72} = 6.61$, P = 0.012). Female parasitoids emerging from *D. saccharalis* pupae had more eggs in their ovaries than those emerging from *T. molitor* pupae when *T. howardi* oviposited twice in the same pupa (fig. 6B). Additionally, the number of eggs in the ovaries was considerably fewer in females that performed one to three ovipositions than in those that did not ($F_{3, 72} = 143.87$, P < 0.0001). Despite that, the results indicate that there is no interaction with the paternal host and that eggs that remain in the female ovary undergoing sequential oviposition $(F_{3, 72} = 0.62, P = 0.061)$.

Females originated from either natal hosts and, after completing two or three sequential ovipositions, had a similar number of eggs remaining in their ovaries. Additionally, these females produced the same number of offspring per parasitised *D. saccharalis* pupa whether they carried out one, two, or three successful ovipositions on the same pupa (fig. 6C), regardless of the natal host ($F_{1, 54} = 0.04$, P = 0.81), the order of ovipositions ($F_{2, 54} = 0.31$,

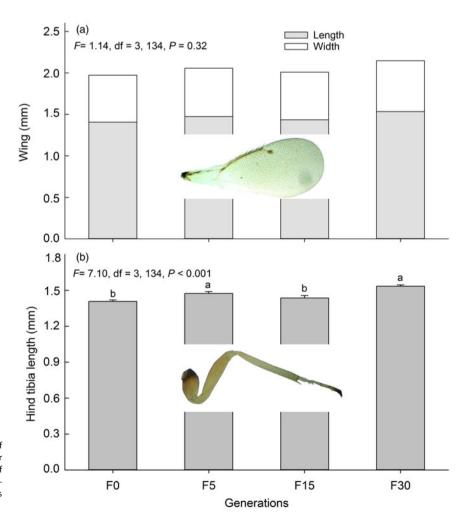


Figure 2. Size of the forewing (A) and hindleg tibia (B) of *T. howardi* females parasitising *D. saccharalis* (F0) and after different generations of continuous rearing using pupae of *T. molitor* (F5–F30). Bars with different letters indicate statistical significance means compared by a contrast analysis (P < 0.05).

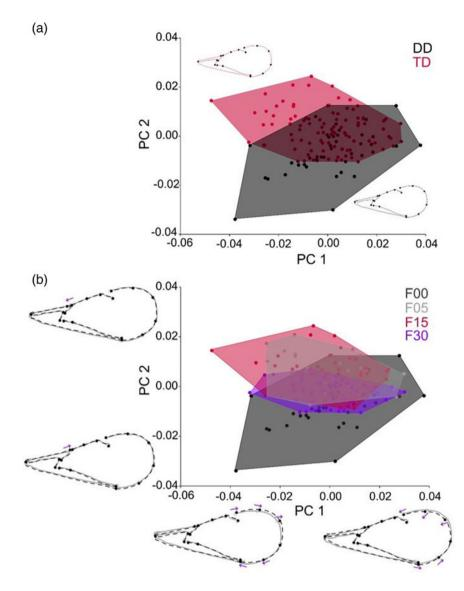


Figure 3. Representation of the PCA for data of wing of *T. howardi* females reared for 30 generations using the alternative host, *T. molitor*, as a function of host switch (A) and at each of 30 generations accomplished (B) captured by the PC1 and PC2 axes. Dotted lines with black dots (i.e. LM) stand for change in shape and grey line stands for the average of shape associated with the PCs. Each point in the dispersion graphics represents the shape of the wing. Host switch from *D. saccharalis* to *D. saccharalis* (DD) at F00 generation, and from *T. molitor* to *D. saccharalis* (TD) at F05, F15, and F30 generations.

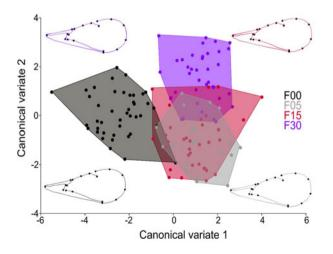


Figure 4. Canonical variate analysis. Differences in the average of wing shape generation of *T. howardi* that were reared during 30 generations on alternative host *T. molitor.*

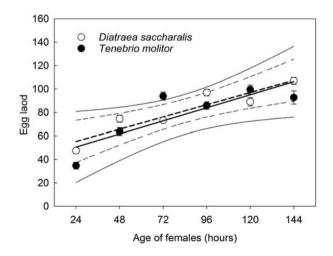


Figure 5. Egg loading by naïve females of *T. howardi* reared using the target host, *D. saccharalis* (y = 44.8 + 0.435x, $r^2 = 0.72$, $F_{1, 58} = 144.62$, P < 0.0001) or the alternative host, *T. molitor* (y = 39.45 + 0.46x, $r^2 = 0.69$, $F_{1, 58} = 73.83$, P < 0.0001). Dashed lines stand for 95% confidence interval bands.

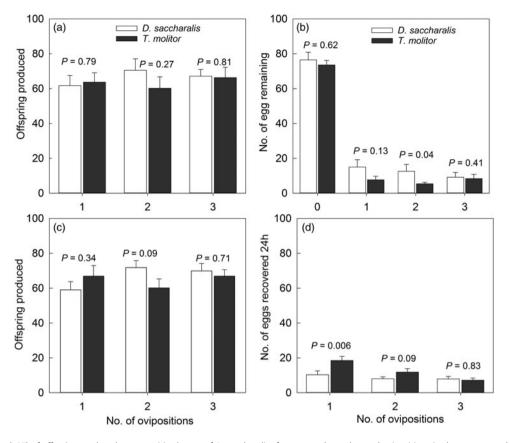


Figure 6. Mean number (+SE) of offspring produced per parasitised pupa of *D. saccharalis* after one to three observed ovipositions in the same pupa by a single female *T. howardi* over 12 h-photophase period (A and C), and remaining eggs in the ovary of these females dissected without oviposition (0) or right after completing one to three ovipositions (B) or after 24 h-recover period without oviposition (D). *Note: P*-values stand for comparisons between parental hosts; see text for details of the statistics.

P = 0.73), or any interaction between these factors ($F_{2, 54} = 2.23$, P = 0.12). Additionally, when females performed one, two, or three sequential ovipositions and, then, had a 24-h interval without parasitism, the number of eggs found in their ovaries changed depending on the natal hosts ($F_{1, 54} = 4.63$, P = 0.03) and the order of the ovipositions ($F_{2, 54} = 5.44$, P = 0.07), but not when these factors were combined ($F_{2, 54} = 1.82$, P = 0.17) (fig. 6D). Females that emerged from the alternative host, *T. molitor* pupa, had more eggs in the ovary after completing one oviposition and allowed a 24-h recovery period (fig. 6D).

Sequential oviposition on different host pupa (bioassay III) After the first oviposition, parasitoid females were less likely to parasitise pupae. In fact, only 48.4% of the females were able to

do a second oviposition within the 10-h photophase period (table 2). Females that oviposited for the second time successfully killed almost all pupae (93.3%). However, only 35.7% of these killed pupae in the second oviposition produced offspring. Furthermore, there was about a 50% reduction in offspring production from parasitised pupa in the second oviposition.

Does the **T**. howardi *female stay with the sugarcane borer pupa?*

Two pupae moved out of the stalk during the metamorphosis from 60 larvae that were placed within sugarcane stalks, leaving 58 pupae inside the stalk subject to parasitism. During the nocturnal check of these pupae, five (ca. 8.6%) were found with

Table 2. Parasitism performance of T. howardi females	accomplishing sequentia	l ovipositions upon L). saccharalis pupae
---	-------------------------	-----------------------	----------------------

Sequential oviposition	% of pupae parasitised	% of mortality of attacked pupa	% of emergence progeny	No. offspring produced per pupa
First ^a	100* (31/31)	100 ^{ns} (31/31)	96.7* (30/31)	70.6 ± 10.3* (30 pupae)
Second	48.4 (15/31)	93.3 (14/15)	35.7 (5/14)	38.0±8.0 (5 pupae)
χ^2	9.25	0.11	14.84	4.99
<i>P</i> -value	0.0024	0.73	0.0001	0.025

Values between brackets refer to the raw numbers of pupae

^aAsterisks indicate that better performance was obtained for first host oviposition.

T. howardi females inside the sugarcane stalk. However, within a day, these parasitoids abandon the pupa. Thirty-three of the 58 pupae (ca. 56.9%) died inside the stalk, with viable parasitism accounting for 45.3% of those pupae and 11.6% of pupae without parasitoid emergence. From parasitised pupae with emergence, an average of 137.1 \pm 12.8 parasitoids were produced, with a sex ratio of 0.89 (ca. 89% females), and the overall parasitism rate with offspring emergence was, on average, 45.3 \pm 10.4% (mean \pm SE).

Discussion

Enhancing the biological control of different target pest species with inundation releases of T. howardi will require large-scale rearing, which can be accomplished with an alternative host. However, the use of an alternative host for extended periods may result in conditioning to that host (Antolin et al., 2006; Henry et al., 2008; Li et al., 2010), which may impair parasitism performance (Jones et al., 2015; Samková et al., 2021). Despite that assumption, T. howardi did not change its choice towards D. saccharalis or was less effective at parasitising it. Furthermore, one oviposition of the parasitoid on the pupa of D. saccharalis was enough to achieve success in parasitism. However, one oviposition by a female considerably reduces the egg load, and the female could not recover the egg load within 24 h of rest. Nonetheless, it doesn't seem that the absence of eggs in the ovary has much of an impact on the parasitoid's female dispersal.

Parasitoids use chemical and physical cues to locate and accept a host. Therefore, we expected that the natal host would have some influence on the parasitoid's performance on the target host (Godfray, 1994; Poelman et al., 2012; Becker et al., 2015). But, across all experiments using the alternative host, T. molitor, the parasitoid T. howardi consistently preferred D. saccharalis pupae, attaining comparable or even superior parasitism outcomes on D. saccharalis pupae. Similar results were found by Woltering et al. (2019). These authors observed no deterioration in the performance of the parasitoid Trichopria drosophilae Perkins (Hymenoptera: Diapriidae) when reared for several generations on Drosophila melanogaster Meig. (Diptera: Drosophilidae) as an alternative host and subsequently exposed to the target host, Drosophila suzukii Matsumura (Diptera: Drosophilidae), under laboratory conditions. As a result, our findings suggest that rearing T. howardi in a coleopteran alternative host for up to 30 generations, despite being taxonomically distant from the field target hosts (Lepidoptera), will not affect its biological performance, and can be used as an alternative host for large-scale rearing of T. howardi. Under our studied laboratory physical conditions and alternative host, 30 generations of T. howardi were accomplished in ≈ 600 days, which covers almost two sugarcane cropping cycles, and 12 generations of the sugarcane stalk borer (\approx 50 days last one generation of *Diatraea*; Freitas et al., 2007).

Body size is another common measure of parasitoid quality. In general, larger parasitoid females are expected to have greater longevity and fecundity (West *et al.*, 1996), with body size influenced by host size (Silva-Torres *et al.*, 2009), a common result with eulophid parasitoids (West *et al.*, 1996; Silva-Torres and Matthews, 2003; Liu *et al.*, 2007). Here, we found that tibia length was greater for females of the F5 and F30 generations that emerged from *T. molitor* compared to those in the F15 generation that emerged from *T. molitor* and F0 generation that emerged from the *D. saccharalis*. Similarly, Vargas (2013) found variation in the cephalic

capsule size of *T. howardi* reared continuously for 25 generations in pupae of *D. saccharalis*, with this variation observed between generations.

In the same context, although wing size did not differ among the females of the different generations reared in *T. molitor*, they showed a natural variation in shape, but with similar size and without deformations. In another study, Kölliker-Ott *et al.* (2004) assessed dispersal and host finding by *Trichogramma brassicae* Bezdenko (Hymenoptera: Trichogrammatidae) after large-scale rearing over a long period and found that wing size mattered but not wing shape. Furthermore, Ray *et al.* (2016) showed that modification of *Drosophila* wing shape by genetic manipulation, which was much greater than natural variation, did not negatively affect the flight ability. Thus, it suggests that the differences in wing shape found in our study are a natural morphological variation not influenced by the rearing host and that, possibly, would not have harmful consequences regarding host location by the parasitoid when released in the field.

Different from pro-ovigenic species, eulophid parasitoids are frequently synovigenic and require feeding to reach egg maturation in the adult stage (Jervis *et al.*, 2001; Zhang *et al.*, 2011). Within 24 h of adulthood, about 50% of the egg load was ready to be laid indicating that egg production increased with parasitoid age. It indicates a gain in ovogenesis through time, a characteristic of synovigenic species. Understanding this parasitoid reproductive strategy will support the recommendation of releasing mated and fed females to improve parasitoid performance in the field.

Females of T. howardi 72 h old reared in D. saccharalis or T. molitor had an average of 72 and 93 developed eggs in the ovary. This knowledge helps to improve the large-scale breeding of this parasitoid using females at an age with maximum reproductive potential. Our findings are in line with those from Zhong et al. (2016), who found the first eggs in the ovary of T. howardi 12 h after emergence, while mature eggs were observed only after 24 h, with an increase in egg load up to 72 h (maximum time studied). These authors also found that females produced an average of 71.6 mature eggs. However, females in our study continued producing eggs, reaching maximum egg production at 120 and 144 h when reared with T. molitor and D. saccharalis, respectively. Therefore, females of T. howardi require between 72 and 96 h to complete sexual maturity and egg loading. The findings are consistent with Harvey et al. (2013). According to these authors, the duration to reach sex maturity is an intrinsic trait of species that is based on intraspecific competition and the trade-offs between reproduction and defence, not directly on the natal host.

A similar number of offspring was produced per parasitised pupa of *D. saccharalis* irrespective of the number of ovipositions on the same pupa. Furthermore, the hypothesis that several ovipositions by *T. howardi* would be necessary to ensure success in parasitism of the *D. saccharalis* pupa is ruled out. In fact, one oviposition was enough to kill the sugarcane borer pupa and originate a standard number of descendants. It corroborates with Sequeira and Mackauer (1992), who suggested that a female parasitoid must be able to lay the maximum number of eggs in the first oviposition opportunity to ensure the success of offspring production.

Host mortality without offspring production may be related to the significant reduction of eggs in the female ovary after the first oviposition. Females decreased the number of eggs available for additional host parasitism. Most of the eggs were laid at once in the first oviposition, and the recovery time studied seems to not be enough for egg reloading. Therefore, these results support the hypothesis that, after successful parasitism of a sugarcane borer pupa, there will be restrictions on the availability of eggs for a second host attack, at least for a resting period of 24 h. Additionally, we cannot rule out the possibility that a female T. howardi abandoning a parasitised host is not able to kill another host. In fact, pupae were killed with or without the emergence of the parasitoids, a result presumably caused by the female that had already parasitised a host and carried few eggs to address a subsequent oviposition. The death of the host without producing offspring suggests that the number of parasitoid larvae developing in the host was insufficient to overcome the host's immune system. As reported in gregarious species, these species act with cooperative suppression to overcome host resistance (Aya et al., 2019). Another factor that could cause pupal death has been reported, such as high host sensitivity to microorganism infection (Erb et al., 2001). The parasitism then triggers an immune response, avoiding the emergence of both parasitoid and host.

To overcome the host's defences, eulophid parasitoids that attack large pupae must lay many eggs at once (Andrade et al., 2010; Pereira et al., 2017). They may also choose to remain with the host (Matthews et al., 2009). The expectation that the T. howardi female would stay with the sugarcane borer pupa inside the stalk was contradicted, as we found that the female abandoned the parasitised pupa. The data indicate that a single oviposition event of T. howardi on a pupa of D. saccharalis produced several offspring (up to 70 descendants), with only a few eggs remaining in the ovary of the parasitoid. To effectively kill and parasitise the alternative host, T. molitor, more T. howardi females are needed, resulting in more progeny (around 130-140 per pupa on average) than a single female could. This suggests that, in contrast to a D. saccharalis pupa (which has between 40 and 70 offspring), many females lay eggs in a single T. molitor pupa. Therefore, D. saccharalis parasitised pupae are abandoned since they may be killed with only one oviposition and yet generate healthy progeny.

Even though the parasitoid did not remain with the sugarcane borer parasitised pupa inside the stalk, the average number of offspring was 137 parasitoids, with a maximum of 237 parasitoids produced per pupa, a number greater than the average number of descendants produced by a female performing a single oviposition. These findings suggest that under the settings of our bioassay, more than one parasitoid female found the pupa inside the stalk, resulting in superparasitism. This behaviour has been seen in the wild and in the laboratory (Janssen, 1989; Matthews and Deyrup, 2007; Pereira et al., 2017). Although superparasitism was formerly thought to be an adaptive mistake (Bakker et al., 1985), it may enhance natural selection by promoting competition among individuals of the same species. The eulophid P. elaeisis Delvare and LaSalle (Hymenoptera: Eulophidae) had more offspring and greater fitness when it superparasitised on a melonworm pupa (Pereira et al., 2017).

Currently, *Trichogramma galloi* Zucchi (Hymenoptera: Trichogrammatidae) and *Cotesia flavipes* (Cameron) (Hymenoptera: Braconidae) have been released, respectively, against eggs and larval stages of sugarcane stalk borers in Brazil (Parra and Coelho, 2019). Although there are records of *T. howardi* parasitising stalk borers' larvae, there is a preference for the pupal stage (Rodrigues *et al.*, 2021), a clear niche stage preference that will result in increasing pest mortality instead of competition. Therefore, it is worth mentioning that the main goal of *T. howardi use is to increase mortality of the sugarcane borer pupae, complementing the control attained during earlier developmental stages by the* release of the egg and larval parasitoids.

In conclusion, T. howardi retains its preference and performance over D. saccharalis pupa even after up to 30 generations of rearing using the alternative host, T. molitor. The parasitoid females produced few mature eggs within 24 h of adulthood and only reached maximal egg load between 72 and 96 h, regardless of the natal host, T. molitor or D. saccharalis. Females of T. howardi lay most of their eggs in a single oviposition, and the first oviposition is sufficient for D. saccharalis parasitism. The number of eggs remaining in the ovary after the first oviposition is significantly reduced, and egg load does not recover for 24 h of resting. After the first oviposition, parasitism of T. howardi on a second pupa of D. saccharalis within 24 h will cause the pupa to die; however, this parasitism has a decreased probability of producing progeny. In addition, female T. howardi abandon their host after the parasitism of D. saccharalis pupae within the sugarcane stalk, thus indicating that a single virgin female and one oviposition are sufficient. Alternatively, another female may encounter a pupa that has already been parasitised inside the stalk and proceed to parasitise it as well.

Supplementary material. The supplementary material for this article can be found at https://doi.org/10.1017/S0007485324000129.

Acknowledgements. The authors acknowledge the CAPES Foundation – through Finance Code 001 for providing a doctoral grant to N.C.B. We are also grateful to Fabricio F. Pereira (LECOBIOL/UFGD), Rogério Lira (UFRPE), and Alessandra C. G. Silva (SEE/PE) for suggestions on an early draft of this work and to Gabriella San José (University of California Riverside) for valuable correction of English writing.

Competing interests. None.

References

- AGROFIT. (2023) Sistema de Agrotóxicos Fitosanitarios. Disponível. Available at http://agrofit.agricultura.gov.br/agrofit_cons/principal_agrofit_cons Acesso em: 05/01/2023.
- Andrade GS, Serrão JE, Zanuncio JC, Zanuncio TV, Leite GLD and Polanczyk RA (2010) Immunity of an alternative host can be overcome by higher densities of its parasitoids *Palmistichus elaeisis* and *Trichospilus diatraeae*. PLoS ONE 5, e13231.
- Antolin MF, Bjorksten TA and Vaughn TT (2006) Host-related fitness tradeoffs in a presumed generalist parasitoid, *Diaeretiella rapae* (Hymenoptera: Aphidiidae). *Ecological Entomology* 31, 242–254.
- Aya VM, Montoya-Lerma J, Echeverri-Rubiano C, Michaud JP and Vargas G (2019) Host resistance to two parasitoids (Diptera: Tachinidae) helps explain a regional outbreak of novel *Diatraea* spp. stem borers (Lepidoptera: Crambidae) in Colombia sugarcane. *Biological Control* **129**, 18–23.
- Bakker K, Van Alphen JJM, Van Batenburg FHD, Van der Hoeven N, Nell HW, van Strien-van Liempt WT and Turlings TC (1985) The function of host discrimination and superparasitization in parasitoids. *Oecologia* 67, 572–576.
- Barbosa RH, Kassab SO, Pereira FF, Rossoni C, Costa DP and Berndt MA (2015) Parasitism and biological aspects of *Tetrastichus howardi* (Hymenoptera: Eulophidae) on *Erinnyis ello* (Lepidoptera: Sphingidae) pupae. *Ciencia Rural* 45, 185–188.
- Barbosa RH, Pereira FF, Motomiya AVA, Kassab SO, Rossoni C, Torres JB, Mussury RM and Pastori PL (2019) *Tetrastischus howardi* density and dispersal toward augmentation biological control of sugarcane borer. *Neotropical Entomology* 48, 323–331.
- Becker C, Desneux N, Monticelli L, Fernandez X, Michel T and Lavoir AV (2015) Effects of abiotic factors on HIPV-mediated interactions between plants and parasitoids. *BioMed Research International* 2015, 342982.
- **Cortesero AM and Monge JP** (1994) Influence of pre-emergence experience on response to host and host plant odours in the larval parasitoid *Eupelmus vuilleti. Entomologia Experimentalis et Applicata* **72**, 281–288.

- Dauphin G, Coquillard P, Colazza S, Peri E and Wajnberg É (2009) Host kairomone learning and foraging success in an egg parasitoid: a simulation model. *Journal of Economic Entomology* 34, 193–203.
- Erb SL, Bourchier RS, Van Frankenhuyezen K and Smith SM (2001) Sublethal effects of *Bacillus thuringiensis* Berliner subsp. *kurstaki* on *Lymantria dispar* (Lepidoptera: Lymantriidae) and the tachinid parasitoid *Compsilura concinnata* (Diptera: Tachinidae). *Environmental Entomology* 30, 1174–1181.
- Fonseca APP, Marques EJ, Torres JB, Silva LM and Siqueira HÁA (2015) Lethal and sublethal effects of lufenuron on sugarcane borer *Diatraea flavipennella* and its parasitoid *Cotesia flavipes. Ecotoxicology* 24, 1869–1879.
- Freitas MRT, Silva EL, Mendonça AL, Silva CE, Fonseca APP, Mendonça AL, Santos JS, Nascimento RR and Santana AEG (2007) The biology of Diatraea flavipennella (Lepidoptera: Crambidae) reared under laboratory conditions. Florida Entomologist 90, 309–313.
- Gandolfi M, Mattiacci L and Dorn S (2003) Preimaginal learning determines adult response to chemical stimuli in a parasitic wasp. *Proceedings of the Royal Society of London B* 270, 2623–2629.
- **Godfray HCJ** (1994) *Parasitoids: Behavioral and Evolutionary Ecology.* Princeton: Princeton University Press.
- Harvey JA, Poelman EH and Tanaka T (2013) Intrinsic inter- and intraspecific competition in parasitoid wasps. *Annual Review of Entomology* 58, 333–351.
- Henry LM, Roitberg BD and Gillespie DR (2008) Host-range evolution in aphidius parasitoids: fidelity, virulence and fitness trade-offs on an ancestral host. *Evolution* **62**, 689–699.
- Hensley SD and Hammond AM (1968) Laboratory techniques for rearing the sugarcane borer on an artificial diet. *Journal of Economic Entomology* 61, 1742–1743.
- Hu Z, Yang H, Lin X, Zhang Q and Dong J (2017) Effects of low temperature storage of substituted host on the reproduction of *Sclerodermus guani*. *Chinese Journal of Biological Control* **33**, 165–170.
- Janssen A (1989) Optimal host selection by *Drosophila* parasitoids in the field. *Functional Ecology* **3**, 469–479.
- Jervis MA, Heimpel GE, Ferns P, Harvey J and Kidd NAC (2001) Life-history strategies of parasitoid wasps: a comparative analysis of 'ovigeny'. *Journal of Animal Ecology* **70**, 442–458.
- Jones TS, Bilton AR, Mak L and Sait SM (2015) Host switching in a generalist parasitoid: contrasting transient and transgenerational costs associated with novel and original host species. *Ecology and Evolution* 5, 459–465.
- Kfir R, Gouws J and Moore SD (1993) Biology of Tetrastichus howardi (Olliff) (Hymenoptera: Eulophidae): a facultative hyperparasitoid of stem borers. Biocontrol Science and Technology 3, 149–159.
- Klingenberg CP (2011) MorphoJ: an integrated software package for geometric morphometrics. *Molecular Ecology Resources* 11, 353–357.
- Kölliker-Ott UM, Bigler F and Hoffmann AA (2004) Field dispersal and host location of *Trichogramma brassicae* is influenced by wing size but not wing shape. *Biological Control* 31, 1–10.
- Kondo T, Manzano MR and Cotes AM (2020) Biological control in Colombia. In van Lenteren JC, Bueno VHP, Luna MG and Colmenarez YC (eds), Biological Control in Latin America and the Caribbean: Its Rich History and Bright Future. Wallingford, UK: CABI, pp. 124–161.
- Leppla NC (1984) Systems management of insect-population-suppression programs based on mass production of biological control organisms. In King EG and Leppla NC (eds), Advances and Challenges in Insect Rearing. Agricultural Research Service. New Orleans, USA: USDA, pp. 292–294.
- Leppla NC and Ashley TR (1989) Quality control in insect mass production: a review and model. *Bulletin of the Entomological Society of America* **34**, 33–45.
- Li L, Wey W, Liu Z and Sun J (2010) Host adaptation of a gregarious parasitoid Sclerodermus harmandi in artificial rearing. BioControl 55, 465–472.
- Li XY, Lei Q, Hua HQ, Song HF, Wang S, Ramirez-Romero R, Dai H, Li J and Li Y-X (2019) Impact of host suitability on oviposition preference toward fertilized and unfertilized host eggs in two *Trichogramma* parasitoid species. *Entomologia Generalis* 39, 313–323.
- Liu H, Bauer LS, Miller DL, Zhao T, Gao R, Song L, Luan Q, Jin R and Gao C (2007) Seasonal abundance of *Agrilus planipennis* (Coleoptera:

Buprestidae) and its natural enemies *Oobius agrili* (Hymenoptera: Encyrtidae) and *Tetrastichus planipennisi* (Hymenoptera: Eulophidae) in China. *Biological Control* **42**, 61–71.

- Liu PC, Wang JJ, Zhao B, Men J and Wei JR (2017) Influence of natal host and oviposition experience on sex allocation in a solitary egg parasitoid, *Anastatus disparis* (Hymenoptera, Eupelmidae). *Journal of Hymenopteran Research* 58, 29–40.
- Machado AVA, Bermúdez NC, Vacari AM, Silva-Torres CSA, Pereira FF and Torres JB (2023) Use of alternative host and production costs of the sugarcane borer parasitoid *Tetrastichus howardi*. *BioControl* 68, 471–481.
- Matthews RW and Deyrup LD (2007) Female fighting and host competition among four sympatric species of *Melittobia* (Hymenoptera: Eulophidae). *The Great Lakes Entomology* **40**, 52–62.
- Matthews RW, González JM, Matthews JR and Deyrup LD (2009) Biology of the parasitoid *Melittobia* (Hymenoptera: Eulophidae). Annual Review of Entomology 54, 251–266.
- Moghaddassi Y, Ashouri A, Bandani AR, Leppla NC and Shirk PD (2019) Effect of *Ephestia kuehniella* (Lepidoptera: Pyralidae) larval diet on egg quality and parasitism by *Trichogramma brassicae* (Hymenoptera: Trichogrammatidae). *Journal of Insect Science* **19**, 1–7.
- Monteiro LR (1999) Multivariate regression models and geometric morphometrics: the search for causal factors in the analysis of shape. *Systematic Biology* **48**, 192–199.
- Morales-Ramos JA, Rojas MG, Coudron TA, Huynh MP, Zou D and Shelby KS (2023) Artificial diet development for entomophagous arthropods. In Morales-Ramos JA, Rojas MG and Shapiro-Ilan DI (eds), Mass Production of Beneficial Organisms, 2nd edn. Cambridge, MA, USA: Academic Press, pp. 233–260.
- Parra JRP and Coelho A (2019) Applied biological control in Brazil: from laboratory assays to field application. *Journal of Insect Science* **19**, 5.
- Pearson K (1901) On lines and planes of closest fit to systems of points in space. The London, Edinburgh, and Dublin Philosophical Magazine and Journal of Science 2, 559–572.
- Pennacchio F and Strand MR (2006) Evolution of developmental strategies in parasitic Hymenoptera. Annual Review of Entomology 51, 233–258.
- Pereira FF, Kassab SO, Calado VRF, Vargas EL, Oliveira HN and Zanuncio JC (2015) Parasitism and emergence of *Tetrastichus howardi* (Hymenoptera: Eulophidae) on *Diatraea saccharalis* (Lepidoptera: Crambidae) larvae, pupae and adults. *Florida Entomologist* **98**, 377–380.
- Pereira K, Guedes NMP, Serrão J, Zanuncio JC and Guedes RNC (2017) Superparasitism, immune response and optimum progeny yield in the gregarious parasitoid *Palmistichus elaeisis*. *Pest Management Science* 73, 1101– 1109.
- Pereira FF, Pastori PL, Kassab SO, Torres JB, Cardoso CRG, Fernandes WC, Oliveira HN, Kassab SO and Zanuncio JC (2021) Uso de eulofídeos no controle biológico de pragas. In Parra JRP, Pinto AS, Nava DE, Oliveira RC and Diniz AJF (eds), Controle biológico com parasitoides e predadores na agricultura brasileira. Piracicaba, SP: FEALQ, pp. 317–361.
- Piñeyro NG, Pereira FF, Borges FLG, Rossoni C, Silva AS and Kassab SO (2016) Multiplicar *Tetrastichus howardi* (Hymenoptera: Eulophidae) en la oruga de la seda afecta su biología? *Acta Biologica Colombiana* 21, 189–193.
- Poelman EH, Bruinsma M, Zhu F, Weldegergis BT, Boursault AE, Jongema Y, van Loon JJA, Vet LEM, Harvey JA and Dicke M (2012) Hyperparasitoids use herbivore-induced plant volatiles to locate their parasitoid host. *PLoS Biology* 10, e1001435.
- Pratissoli D, Dalvi LP, Polanczyk RA, Andrade GS, Holtz AM and Nicoline HO (2010) Características biológicas de *Trichogramma exiguum* em ovos de Anagasta kuehniella e Sitotroga cerealella. Idesia 28, 39–42.
- Ray RP, Nakata T, Henningsson P and Bomphrey RJ (2016) Enhanced flight performance by genetic manipulation of wing shape in *Drosophila*. *Nature Communications* 7, 10851.
- **R Core Team** (2020) *R: A Language and Environment for Statistical Computing.* R Foundation for Statistical Computing, Vienna, Austria. Available at https://www.R-project.org/
- Rodrigues A, Pereira FF, Barbosa PRR, Silva-Torres CSA and Torres JB (2021) Parasitism behavior of *Tetrastichus howardi* (Hymenoptera: Eulophidae) on larvae and pupae of sugarcane borers. *Journal of Insect Behavior* 34, 71–81.

- Rohlf FJ (2017) TpsDig2 Version 2.30. Stony Brook, New York, NY, USA.
- Rohlf FJ and Slice D (1990) Extensions of the Procrustes method for the optimal superimposition of landmarks. Systematic Biology 39, 40–59.
- Samková A, Raška J, Hadrava J and Skuhrovec J (2021) Effect of host switching simulation on the fitness of the gregarious parasitoid Anaphes flavipes from a novel two-generation approach. Scientific Reports 11, 19473.
- **SAS Institute** (2002) *SAS user's guide: statistics, version 8.2.* SAS Institute, Cary, NC, USA.
- Sequeira R and Mackauer M (1992) Nutritional ecology of an insect host-parasitoid association: the pea aphid – Aphidius ervi system. Ecology 73, 183–189.
- Settle WH, Ariawan H, Astuti ET, Cahyana W, Hakim AL, Hindayana D and Syahbudin H (1996) Managing tropical rice pests through conservation of generalist natural enemies and alternative prey. *Ecology* 77, 1975– 1988.
- Silva-Torres CSA and Matthews RW (2003) Development of Melittobia australica Girault and M. digitata Dahms (Parker) (Hymenoptera: Eulophidae) parasitizing Neobellieria bullata (Parker) (Diptera: Sarcophagidae) puparia. Neotropical Entomology 32, 645–651.
- Silva-Torres CSA, Matthews RW, Ruberson JR and Lewis WJ (2005) Role of chemical cues and natal rearing effect on host recognition by the parasitic wasp *Melittobia digitata. Entomological Science* **8**, 355–362.
- Silva-Torres CSA, Ramos Filho IT, Torres JB and Barros R (2009) Superparasitism and host size effects in Oomyzus sokolowskii, a parasitoid of diamondback moth. Entomologia Experimentalis et Applicata 133, 65–73.
- Silva-Torres CSA, Pontes IVAF, Torres JB and Barros R (2010) New records of natural enemies of *Plutella xylostella* (L.) (Lepidoptera: Plutellidae) in Pernambuco, Brazil. *Neotropical Entomology* **39**, 835–838.
- Tiago EF, Pereira FF, Kassab SO, Barbosa RH, Cardoso CRG, Sanomia WY, Pereira HC, Silva RMMF and Zanuncio JC (2019) Biological quality of *Tetrastichus howardi* (Hymenoptera: Eulophidae) reared with *Tenebrio molitor* (Coleoptera: Tenebrionidae) pupae after cold storage. Florida Entomologist 102, 571–576.

- Torres JB, Zanuncio JC and Moura MA (2006) The predatory stinkbug Podisus nigrispinus: biology, ecology and augmentative releases for lepidopteran larval control in *Eucalyptus* forests in Brazil. *CABI Reviews* 15, 1–17.
- van Lenteren JC, Bale JS and Bigler F (2003) Biological control and sustainable food production. *Philosophical Transactions of the Royal Society B: Biological Sciences* **358**, 1779–1788.
- Vargas EL (2013) Parasitismo e desenvolvimento de Tetrastichus howardi (Hymenoptera: Eulophidae) em lagarta e pupa de Diatraea saccharalis (Lepidoptera: crambidae) (Tese de doutorado). Universidade Federal da Grande Dourados, Dourados, MS.
- Vargas EL, Pereira FF, Tavares MT and Pastori PL (2011) Record of *Tetrastichus howardi* (Hymenoptera: Eulophidae) parasitizing *Diatraea* sp. (Lepidoptera: Crambidae) in sugarcane crop in Brazil. *Entomotropica* 26, 143–146.
- West SA, Flanagan KE and Godfray HCJ (1996) The relationship between parasitoid size and fitness in the field, a study of *Achrysocharoides zwoelferi* (Hymenoptera: Eulophidae). *Journal of Animal Ecology* **65**, 631–639.
- Woltering SB, Romeis J and Collatz J (2019) Influence of the rearing host on biological parameters of *Trichopria drosophilae*, a potential biological control agent of *Drosophila suzukii*. Insects 10, 183.
- Yan S, Su H, Lyu B, Lu H, Tang J, Zhuo J and Yang F (2024) Effects of temperature and supplementary food on the development and fecundity of the eulophid parasitoid *Tetrastichus howardi* on *Spodoptera frugiperda* (Lepidoptera: Noctuidae). *International Journal of Pest Management* 70, 146–157.
- Zhang YB, Liu WX, Wang W, Wan FH and Li Q (2011) Lifetime gains and patterns of accumulation and mobilization of nutrients in females of the synovigenic parasitoid, *Diglyphus isaea* Walker (Hymenoptera: Eulophidae), as a function of diet. *Journal of Insect Physiology* 57, 1045– 1052.
- Zhong LH, Liao YL, Zhang Y and Wu WJ (2016) Ovarian development and oogenesis in *Tetrastichus howardi* (Olliff) (Hymenoptera: Eulophidae). *Journal of Environmental Entomology* 38, 154–158.