





# Heat transport in liquid metal convection from onset to turbulence: the effect of small aspect ratio

# Lei Ren<sup>1</sup>, Xin Tao<sup>1</sup>, Lu Zhang<sup>2,3</sup>, Ke-Qing Xia<sup>2,3,4</sup> and Yi-Chao Xie<sup>1,†</sup>

<sup>1</sup>State Key Laboratory for Strength and Vibration of Mechanical Structures, School of Aerospace, Xi'an Jiaotong University, Xi'an 710049, PR China

<sup>2</sup>Centre for Complex Flows and Soft Matter Research, Southern University of Science and Technology, Shenzhen 518055, PR China

<sup>3</sup>Department of Mechanics and Aerospace Engineering, Southern University of Science and Technology, Shenzhen 518055, PR China

<sup>4</sup>Department of Physics, Southern University of Science and Technology, Shenzhen 518055, PR China

(Received 14 May 2024; revised 16 July 2024; accepted 16 July 2024)

We present a systematic study on the effects of small aspect ratios  $\Gamma$  on heat transport in liquid metal convection with a Prandtl number of Pr = 0.029. The study covers  $1/20 \le$  $\Gamma \leq 1$  experimentally and  $1/50 \leq \Gamma \leq 1$  numerically, and a Rayleigh number *Ra* range of  $4 \times 10^3 \le Ra \le 7 \times 10^9$ . It is found experimentally that the local effective heat transport scaling exponent  $\gamma$  changes with both Ra and  $\Gamma$ , attaining a  $\Gamma$ -dependent maximum value before transition-to-turbulence and approaches  $\gamma = 0.25$  in the turbulence state as Ra increases. Just above the onset of convection, Shishkina (Phys. Rev. Fluids, vol 6, 2021, 090502) derived a length scale  $\ell = H/(1 + 1.49\Gamma^{-2})^{1/3}$ . Our numerical study shows  $Ra_{\ell}$ , i.e. Ra based on  $\ell$ , serves as a proper control parameter for heat transport above the onset with  $Nu - 1 = 0.018(1 + 0.34/\Gamma^2)(Ra/Ra_{c,\Gamma} - 1)$ . Here  $Ra_{c,\Gamma}$  represents the  $\Gamma$ -dependent critical Ra for the onset of convection and Nu is the Nusselt number. In the turbulent state, for a general scaling law of  $Nu - 1 \sim Ra^{\alpha}$ , we propose a length scale  $\ell = H/(1 + 1.49\Gamma^{-2})^{1/[3(1-\alpha)]}$ . In the case of turbulent liquid metal convection with  $\alpha = 1/4$ , our measurement shows that the heat transport will become weakly dependent on  $\Gamma$  with  $Ra_{\ell} \equiv Ra/(1 + 1.49\Gamma^{-2})^{4/3} \ge 7 \times 10^5$ . Finally, once the flow becomes time-dependent, the growth rate of Nu with Ra declines compared with the linear growth rate in the convection state. A hysteresis is observed in a  $\Gamma = 1/3$  cell when the flow becomes time-dependent. Measurements of the large-scale circulation suggest the

†Email address for correspondence: yichao.xie@xjtu.edu.cn

© The Author(s), 2024. Published by Cambridge University Press. This is an Open Access article, distributed under the terms of the Creative Commons Attribution licence (http://creativecommons.org/licenses/by/4.0), which permits unrestricted re-use, distribution and reproduction, provided the original article is properly cited.

hysteresis is caused by the system switching from a single-roll-mode to a double-roll-mode in an oscillation state.

Key words: Bénard convection, turbulent convection

# 1. Introduction

Thermal convection in liquid metal occurs widely in geophysical, astrophysical systems and industrial processes (Lohse & Shishkina 2023), such as the outer core of the Earth (King & Aurnou 2013) and blanket design of nuclear fusion reactors (Salavy *et al.* 2007). The most salient feature of liquid metal is its Prandtl number  $Pr = \nu/\kappa$  being much smaller than unity, resulting in faster diffusion of heat than momentum. Here,  $\nu$  and  $\kappa$  are the fluid's kinematic viscosity and thermal diffusivity, respectively. To study the various thermal convection phenomena, the Rayleigh-Bénard convection (RBC) system is usually employed (for reviews, see e.g. Ahlers, Grossmann & Lohse 2009; Lohse & Xia 2010; Chillá & Schumacher 2012; Xia 2013). In RBC, a horizontally infinite fluid layer confined between two plates is heated from below and cooled from above. This system is governed by two control parameters, namely, the Rayleigh number  $Ra = \alpha g \Delta T H^3 / (\nu \kappa)$  and Pr, where  $\alpha$ ,  $\Delta T$  and g denote the thermal expansion coefficient, the applied temperature difference across the fluid layer and the gravitational acceleration constant, respectively. In addition, the aspect ratio  $\Gamma = D/H$  for a given cell geometry is used to characterize the effect of spatial confinement with H and D being the height and diameter for a cylindrical cell. Understanding the heat transport mechanism remains one of the central issues in the study of thermal convection. Much progress has been made regarding heat transport in fluids like water/air with  $Pr \sim O(1)$ . A great success is the good agreement of the Nusselt number Nu between the prediction of the theory proposed by Grossmann & Lohse (Grossmann & Lohse 2000; Stevens et al. 2013) (GL theory) and various experimental and numerical measurements in cells with  $\Gamma \sim 1$  (see, e.g. Ahlers *et al.* 2009, and references therein). Here, the Nu number characterizes the ratio between the heat flux transported by the system to that by thermal conduction alone, which is usually expressed in terms of a power law with Ra, i.e.  $Nu \sim Ra^{\alpha}$ .

As a sidewall is unavoidable in experimental set-ups,  $\Gamma$  for a given cell geometry is also important. Owing to the demand for achieving, as large as possible, the Ra for a given D, slender cells with  $\Gamma < 1$  are usually preferred. For the onset of convection, Shishkina (2021) theoretically showed that the critical Rayleigh number for the onset of convection is  $Ra_{c.\Gamma} = (2\pi)^4 (1 + 1.49/\Gamma^2)(1 + 0.34/\Gamma^2)$ , and the heat transport just above the onset of convection is predicted to be  $Nu - 1 \sim (1 + 1.49/\Gamma^2)^{-1} Ra$ . Experimental measurements of  $Ra_{c,\Gamma}$  have confirmed the above  $\Gamma$ -dependence of  $Ra_c$  (Zhang & Xia 2023; Ren et al. 2024). However, the predicted heat transport relation has yet not been tested. In the turbulent state, studies on the effects of  $\Gamma < 1$  mainly focus on fluids with  $Pr \sim 4.3$ . Two-dimensional direct numerical simulation (DNS) shows that small  $\Gamma$  has more profound influences on the heat transport in fluids with Pr = 0.7 when compared with that with Pr = 4.3 (Van der Poel, Stevens & Lohse 2011). In rectangular cells, it is shown that reducing  $\Gamma$  in one direction leads to the condensation of coherent structures and the emergence of an optimal heat transport state (Huang et al. 2013; Xia et al. 2023). In cylindrical cells, the heat transport depends weakly on  $\Gamma$  with the maximum difference being  $\sim 2\%$  for  $4 \times 10^9 \le Ra \le 10^{11}$  in cells with  $1/3 \le \Gamma \le 1$  (Xi & Xia 2008; Weiss & Ahlers 2011), despite that the large-scale circulation (LSC) changes from a double-roll-mode (DRM) dominated state to a single-roll-mode (SRM) dominated state when  $\Gamma$  changes from 1/3 to 1. The insensitive heat transport to the LSC mode is partially due to the thermal boundary layer (BL) being protected by the viscous BL in fluids with Pr > 1. Thus, the changes in the LSC mode cannot directly impact the thermal BL that controls the heat transport efficiency.

Compared with the large body of knowledge accumulated on the effects of small  $\Gamma$  in working fluids with  $Pr \ge 0.7$ , studies on the effects of small  $\Gamma$  in liquid metal convection with  $Pr \sim 10^{-2}$  remain scarce. Early studies in liquid metal convection mainly focus on the regime with  $\Gamma \ge 1$  and found that  $Nu \sim Ra^{0.25}$  (Rossby 1969; Takeshita *et al.* 1996; Cioni, Ciliberto & Sommeria 1997; Horanyi, Krebs & Müller 1999; Aurnou & Olson 2001; King & Aurnou 2013; Scheel & Schumacher 2016; Zürner et al. 2019; Ren et al. 2022). In cells with  $\Gamma = 1$  and 1/2, it is found that the LSC exhibits different structures depending on the cell geometry and the Ra range. For example, in a  $\Gamma = 1/2$  cuboid cell for  $10^5 < Ra < 10^7$ , the LSC evolves from a twisted LSC state to a LSC state, and the heat transport of the latter is approximately 35 % larger than that of the former when they coexist (Chen et al. 2023). The SRM LSC usually observed in cylindrical cells with  $\Gamma = 1$  are found to collapse in a cell with  $\Gamma = 1/2$  when  $Ra > 2 \times 10^8$  (Schindler et al. 2022). After a correction to the experimental data first published in Schindler et al. (2022), the heat transport in the  $\Gamma = 1/2$  cell is found to be systematically larger (up to 30%) than that in the  $\Gamma = 1$  cell (Schindler *et al.* 2023). For even smaller Pr, i.e. liquid sodium with  $Pr \sim 0.009$ , the heat transport scaling  $\alpha$  is found to depend strongly on  $\Gamma$ , i.e.  $\alpha = 0.40$  in a  $\Gamma = 1/5$  cell for  $6.50 \times 10^8 \le Ra \le 1.25 \times 10^9$  (Frick *et al.* 2015) and  $\alpha = 0.76$  in a  $\Gamma = 1/20$  cell for  $2.02 \times 10^{10} \le Ra \le 4.56 \times 10^{10}$  (Mamykin et al. 2015), highlighting the significance of Pr on heat transport in slender cells. Apart from heat transport, it is also found that spatial confinement facilitates the transition to turbulence in liquid metal convection due to the formation of multiple vertically stacked rolls and frequent transitions between them in the small  $\Gamma$  regime (Ren *et al.* 2024). The above analysis suggests our understanding of the effects of  $\Gamma < 1$  on heat transport in liquid metal convection remains incomplete, which motivates the present study.

In this paper, combing experimental measurements and DNS, we will show that just above the onset of convection, in the range of  $1/50 \le \Gamma \le 1$ , the *Nu* grows linearly with *Ra* with  $Nu - 1 = 0.018(1 + 0.34/\Gamma^2)(Ra/Ra_{c,\Gamma} - 1)$ . If the flow becomes time-dependent when *Ra* increases beyond  $Ra_{c,\Gamma}$ , the slope of the linear growth will decline. Extending the theory by Shishkina (2021), we propose a length scale in the turbulent state, i.e.  $\ell = H/(1 + 1.49\Gamma^{-2})^{1/[3(1-\alpha)]}$ . We will show that once this new length scale is employed, the heat transport efficiency in turbulent liquid metal convection with  $\alpha = 1/4$  in cells with  $1/3 \le \Gamma \le 1$  will collapse for  $Ra_{\ell} \ge 7 \times 10^5$ .

## 2. The experimental and numerical set-ups

# 2.1. The experiments

The experiments were carried out in cylindrical convection cells with the aspect ratio varied in the range of  $1/20 \le \Gamma \le 1$  and the *Ra* in a range of  $4 \times 10^3 \le Ra \le 7 \times 10^8$ . To achieve such a wide range of *Ra*, three sets of cells with diameter D = 20.14 mm, 40.37 mm and 103.91 mm were constructed. They are referred to as sets A, B and C, respectively. Figure 1(*a*) shows the range of  $\Gamma$  and *Ra* for each set of cells. To vary  $\Gamma$  for each set, sidewalls with respective height *H* corresponding to the designed  $\Gamma$  were used. In total 11 convection cells were used. The design and construction of the cells

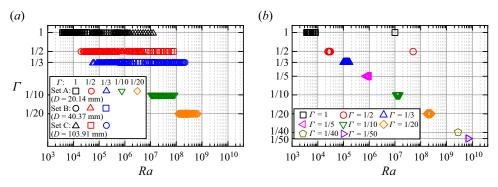


Figure 1. The  $\Gamma - Ra$  parameter space for (a) experiments and (b) DNS with Pr = 0.029.

are similar and can be found in Ren et al. (2022). We mention here only their essential features. Each convection cell consists of a top cooling copper plate, a bottom heating copper plate and a Plexiglas sidewall. The surface facing the fluid is coated with a thin layer of nickel. The Plexiglas sidewall was sandwiched between the two copper plates. A fluorine rubber O-ring was employed between the ends of the sidewall and the plates to prevent the leakage of gallium-indium-tin (GaInSn). The bottom plate was heated by a nichrome wire heater, while the top plate was cooled by circulating temperature-controlled water. The temperature boundary condition at the bottom plate is a constant heat flux and that of the top plate is a constant temperature, nominally. The respective temperatures of the top (bottom) plate were measured using four (five) thermistors inserted into blind holes drilled from their sides with a distance of 3 mm from the plate-fluid interface. A digital multimeter was used to measure the resistance of the thermistors, which were then converted to temperatures using calibrated parameters. The sampling rate of the temperature measurement is 0.35 Hz. By measuring the voltage V and current I applied to the heater using a four-wire method, the applied time-averaged heat flux  $q = 4VI/(\pi D^2)$ and thus the  $Nu = qH/(\chi \Delta T)$  can be obtained. Here  $\chi = 24.9$  W (mK)<sup>-1</sup> is the thermal conductivity of GaInSn. The experimental conditions of sets A and B can be found in the appendix of Ren *et al.* (2024). For the set C cells,  $\Delta T$  varies in the range of [0.48, 23.69] K and [0.61, 19.54] K for  $\Gamma = 1/2$  and 1/3, respectively. For high-precision heat transport measurements, side and bottom temperature-controlled thermal shields were installed. We refer to Ren et al. (2022) for more details on the experimental procedure. The liquid metal alloy GaInSn was used as the working fluid. Its physical properties are documented in Ren et al. (2022). Its Pr was fixed at Pr = 0.029 with a mean fluid temperature of 35 °C.

# 2.2. Direct numerical simulations

Direct numerical simulations were conducted in a cylindrical domain with  $1/50 \le \Gamma \le 1$ and in the *Ra* range of  $3.7 \times 10^3 \le Ra \le 6.9 \times 10^9$ . Figure 1(*b*) shows the range of  $\Gamma$  and *Ra* for DNS. The non-dimensional governing equations with the Oberbeck–Boussinesq approximation, cf. (2.1), were numerically solved using a fourth-order finite-volume method on staggered grids, and the time marching is done using the Euler-leapfrog scheme (Chong, Ding & Xia 2018),

$$\frac{\partial \boldsymbol{u}}{\partial t} + (\boldsymbol{u} \cdot \boldsymbol{\nabla})\boldsymbol{u} = -\boldsymbol{\nabla}p + \sqrt{\frac{Pr}{Ra}}\boldsymbol{\nabla}^{2}\boldsymbol{u} + T\hat{z}; \quad \frac{\partial T}{\partial t} + (\boldsymbol{u} \cdot \boldsymbol{\nabla})T = \sqrt{\frac{1}{RaPr}}\boldsymbol{\nabla}^{2}T; \quad \boldsymbol{\nabla} \cdot \boldsymbol{u} = 0, \quad (2.1)$$

where u, T and p are, respectively, the dimensionless velocity, temperature and pressure;  $\hat{e}_z$  is the unit vector in the vertical direction. Equations (2.1) have been made dimensionless using the cell height H, the temperature difference across the cell  $\Delta T$ , the free-fall velocity  $u_{ff} = \sqrt{\alpha g \Delta T H}$  and the free-fall time scale  $\tau_{ff} = H/u_{ff}$ . All boundaries satisfy the no-penetration and no-slip velocity boundary conditions. The top/bottom plates are kept isothermal and the sidewalls are kept adiabatic.

The accuracy of the DNS is verified through the two well-known exact relations in RBC (Ahlers *et al.* 2009), i.e.  $Nu = Nu_{\epsilon_u} = Nu_{\epsilon_T}$ . Here  $Nu = 1 + \sqrt{RaPr} \langle u_z T \rangle_{V,t}$ ,  $Nu_{\epsilon_u} = 1 + \sqrt{RaPr} \langle \epsilon_u \rangle_{V,t}$  and  $Nu_{\epsilon_T} = \sqrt{RaPr} \langle \epsilon_T \rangle_{V,t}$ , where  $\langle \cdots \rangle_{V,t}$  denotes averaging over the entire simulation domain and the statistical time. Here Nu,  $Nu_{\epsilon_u}$  and  $Nu_{\epsilon_T}$  are the directly calculated Nusselt number, the Nusselt number calculated based on the viscous dissipation rate  $\epsilon_u$  and the thermal dissipation rate  $\epsilon_T$ , respectively. For simulations just above the onset of convection, the difference between three Nu values is within 0.1 %, and that of the turbulent state is within 4 %. Each simulation case was started from a state with a linear temperature profile and zero velocity plus a small perturbation. Details of the simulation can be found in the Appendix.

# 3. Results and discussions

# 3.1. General features of the heat transport

We first take an overview of the heat transport data. Figure 2(a) plots Nu as a function of Ra obtained experimentally as open symbols and numerically as solid stars in cells with  $1/20 < \Gamma < 1$ . The green solid line marks the theoretical prediction of the GL theory for  $\Gamma = 1$  (Grossmann & Lohse 2000) with modified prefactors taking into account new measurements at Pr = 0.029 from Ren *et al.* (2022). Firstly, it is seen that the experimentally measured Nu and the Nu obtained from DNS in a cell with  $\Gamma = 1$  for  $Ra = 10^7$  and in a cell with  $\Gamma = 1/2$  for  $Ra = 5 \times 10^7$  overlap with each other within  $\sim 3\%$ , suggesting that the finite conductivity effects (Verzicco 2004) in the studied parameter range is small. One also observes that the agreement between measurements and DNS data near the onset of convection is not good. This point will be discussed in § 3.2. For large enough Ra, Nu in cells with  $1/3 \le \Gamma \le 1$  all approach the prediction of the GL theory, suggesting that the system will become  $\Gamma$ -independent when Ra is larger than a  $\Gamma$ -dependent critical value. This observation is different from the results reported by Schindler *et al.* (2023) within a similar range of Ra and the same Pr, where they observe a  $\sim 30$  % difference in Nu between measurements in two cylindrical cells with  $\Gamma = 1$  and 1/2 (see figure 5c).

We now study measurements in the  $\Gamma = 1$  cells. Figure 2(*a*) shows that *Nu* numbers measured in three sets of cells overlap well with each other when there is an overlap in *Ra*. The flow evolves from the conduction state at  $Ra \approx 5 \times 10^3$  to a turbulent state for  $Ra > 10^5$ . Let us denote the *Nu* measured experimentally in the conduction state as  $a_{\Gamma}$ . Note  $a_{\Gamma}$  should be 1, independent of  $\Gamma$  by definition. However, due to unknown parasitic heat leakage, figure 2(*a*) shows that  $a_{\Gamma}$  is slightly larger than 1 and increases with decreasing  $\Gamma$ . Before the transition-to-turbulence state, i.e. *Ra* smaller than the vertical dashed lines, which mark the critical Rayleigh number for the transition-to-turbulence state reported in Ren *et al.* (2022, 2024), the local effective heat transport scaling exponent  $\gamma$  of *Nu* versus *Ra*, i.e.  $\gamma = d \log Nu/d \log Ra$ , changes continuously, as shown in figure 2(*b*). Here  $\gamma$  is obtained by fitting the data using a sliding window covering approximately half a decade in *Ra*. In the turbulent state, we observe an  $Nu \sim Ra^{0.25}$  scaling, in good agreement with the prediction of  $\alpha = 1/4$  obtained from the GL theory (Grossmann & Lohse 2000),

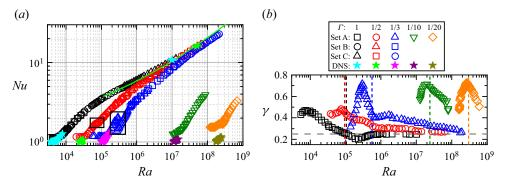


Figure 2. (a) Measured Nu versus Ra from experiments (open symbols) and DNS (solid symbols) for different  $\Gamma$ . The green solid line is the prediction of the GL theory with  $\Gamma = 1$  (Grossmann & Lohse 2000). (b) The local effective heat transport scaling exponent  $\gamma$  versus Ra. The vertical dashed lines mark the transitional Ra when the system becomes turbulent.

experimental measurements (Cioni *et al.* 1997; Glazier *et al.* 1999; Zürner *et al.* 2019; Ren *et al.* 2022) and numerical simulations (Verzicco & Camussi 1997; Scheel & Schumacher 2016).

In the cells with  $\Gamma = 1/2$  and 1/3, the Nu measured in different sets of cells but the same  $\Gamma$  also overlap with each other when there is an overlap in Ra. The system starts from the conduction state and evolves into a turbulent state when Ra is larger than the critical values marked by the vertical dashed lines in figure 2(b). Similar to the case with  $\Gamma = 1$ , the local effective heat transport scaling exponent  $\gamma$  increases with Ra before the system becomes turbulent, and it decreases with Ra in the turbulent state. For sufficiently large Ra,  $\gamma$  approaches 0.25 as marked with a long-dashed horizontal line in figure 2(b).

In the strongly confined regime with  $\Gamma = 1/10$  and 1/20, the system starts from the conduction state and becomes turbulent very quickly after the onset of convection (Ren et al. 2024). The local effective heat transport scaling exponents  $\gamma$  show similar behaviour as those in cells with  $1/3 \le \Gamma \le 1$ , i.e. they increase to a maximum value  $\gamma_{max}$  and then start to decrease in the turbulent state. In these two cases, we observe  $\gamma_{max} = 0.75$ . We note that a similar observation, i.e. an increased local effective scaling exponent  $\gamma$  with decreasing  $\Gamma$  was reported in strongly confined rectangular cells with water (Pr = 4.38) as the working fluid (Zhang & Xia 2023). However, the  $\gamma$  in water is much larger than in the present study with liquid metal. For example, Zhang & Xia (2023) reported  $\gamma_{max} = 4.30$  and 8.49 from the experiment and DNS in a cell with  $\Gamma = 1/20$ , respectively. The difference may be attributed to the difference in Pr or the cell geometry, highlighting the sensitive dependence of the heat transport on the control parameters and cell geometry in the severely confined RBC. Finally, we note that there are discontinuities in the  $Nu \sim Ra$ curve beyond the onset of convection in cells with  $\Gamma = 1/2$  and 1/3, marked by the two black rectangles in figure 2(a). The reason for the discontinuities will be discussed in § 3.3.

# 3.2. Length scale in confined turbulent RBC

Shishkina (2021) predicts that near the onset of convection, the heat transport is

$$Nu - 1 = C(1 + c_u \Gamma^{-2})^{-1} Ra$$
(3.1)

993 R3-6

with  $c_u = 1.49$  and C being a undetermined prefactor. Thus, the relevant length scale near the onset of convection is  $\ell = H/(1 + c_u \Gamma^{-2})^{1/3}$ . Assuming there is a power law relation between Nu and Ra, i.e.  $Nu - 1 \sim Ra^{\alpha}$ , following Shishkina (2021), let us define a function  $f \equiv (Nu - 1)Ra^{-\alpha}$ . Then (3.1) transforms into

$$f \equiv (Nu - 1)Ra^{-\alpha} \sim \left[\frac{Ra}{(1 + c_u \Gamma^{-2})^{1/(1-\alpha)}}\right]^{1-\alpha}.$$
 (3.2)

In the classical turbulent regime, the heat transport scaling  $Nu - 1 \sim Ra^{\alpha}$  holds with the scaling exponent  $\alpha$  depending on the flow regime (Grossmann & Lohse 2000) but weakly depend on  $\Gamma$ . Following Shishkina (2021), we further assume that the expression inside the square bracket of (3.2) near the onset of convection also holds in the classical turbulent regime and denote it as  $Ra_{\ell}$ . We then obtain a  $\alpha$ -dependent length scale  $\ell = H/[(1 + c_u \Gamma^{-2})^{1/[3(1-\alpha)]}]$ . For turbulent liquid metal convection, our measurements in cells with  $1/3 \leq \Gamma \leq 1$  (see figure 2b) and previous studies in cells with  $\Gamma = 1$  (Takeshita *et al.* 1996; Cioni *et al.* 1997; Glazier *et al.* 1999; King & Aurnou 2013; Zürner *et al.* 2019; Ren *et al.* 2022) suggest  $\alpha$  approaches 1/4 with increasing Ra, which is also predicted by GL theory for small Pr and not too large Ra (Grossmann & Lohse 2000). Plugin  $\alpha = 1/4$  into  $\ell$  and  $Ra_{\ell}$ , we have

$$\ell = H/(1 + c_u \Gamma^{-2})^{4/9} \quad Ra_\ell \equiv Ra/(1 + c_u \Gamma^{-2})^{4/3}, \tag{3.3}$$

for turbulent liquid metal convection. We are now in a position to test the above length scales using the heat transport data just above the onset of convection and in the turbulent state. As we will show next, (3.1) and (3.3) hold near the onset of convection and in the turbulent state in liquid metal convection, respectively, suggesting that the proposed length scales are justified.

Just above the onset of convection, the experimentally measured Nu is not accurate (see figure 2*a*) due to unknown parasitic heat leakage. Thus, the following discussion about heat transport just above the onset of convection is mainly based on the DNS data. Details of the DNS data just above the onset of convection can be found in the Appendix.

Figure 3(a) plots Nu - 1 versus  $Ra/Ra_{c,\Gamma} - 1$  just above the onset of convection obtained numerically. Here  $Ra_{c,\Gamma}$  is the  $\Gamma$ -dependent critical Rayleigh number for the onset of convection reported in Ren et al. (2024). The horizontal grey dashed line marks Nu - 1 = 0, i.e. the conduction state. A linear function, i.e.  $Nu - 1 = A(Ra/Ra_c - 1)$ , is used to fit the data for different  $\Gamma$  with the fitting results shown as solid lines in the figure. It is seen that with decreasing  $\Gamma$ , the slope of the linear curve becomes larger, suggesting a steeper growth of Nu with  $Ra/Ra_{c,\Gamma}$  for smaller  $\Gamma$ . Figure 3(b) shows (Nu-1)/A versus  $Ra/Ra_{c,\Gamma} - 1$ . It is seen that data for different  $\Gamma$  now collapse onto a single master curve with a slope of 1, suggesting that the proposed length scale near the onset of convection, i.e.  $\ell = H/(1 + c_u \Gamma^{-2})^{1/3}$ , is justified. The fitted coefficient A versus  $\Gamma$  is shown in figure 3(c). A fitting function in the form of  $A = C(1 + 0.34/\Gamma^2)$ as proposed by Shishkina (2021) is used to fit the coefficient A obtained from DNS data, from which we obtain  $C = 0.018 \pm 0.01$ . Thus, the heat transport just above the onset of convection follows  $Nu - 1 = 0.018(1 + 0.34/\Gamma^2)(Ra/Ra_{c,\Gamma} - 1)$ . The inset of figure 3(c) plots A versus  $1/\Gamma^2$ , which now becomes a straight line. It is seen that the numerically obtained A is in good agreement with the fitting curve.

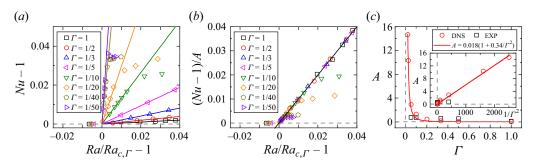


Figure 3. Numerically obtained heat transport just above the onset of convection. (a) Here, Nu - 1 versus  $Ra/Ra_{c,\Gamma} - 1$ . The horizontal dashed line marks the conduction state. The solid lines are linear fitting to the data just above the onset of convection, i.e.  $Nu - 1 = A(Ra/Ra_{c,\Gamma} - 1)$ . (b) Here, (Nu - 1)/A versus  $Ra/Ra_{c,\Gamma} - 1$ . (c) The prefactor A of the linear fitting versus  $\Gamma$ . Red circles and black squares represent the DNS and experimental (EXP) data, respectively. The red solid line is a fit of  $A = 0.018(1 + 0.34/\Gamma^2)$  to the DNS data. The inset shows A versus  $1/\Gamma^2$ .

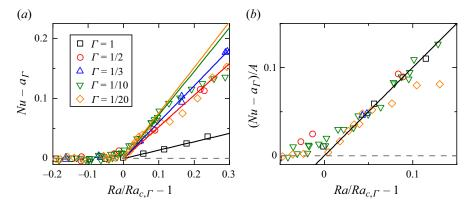
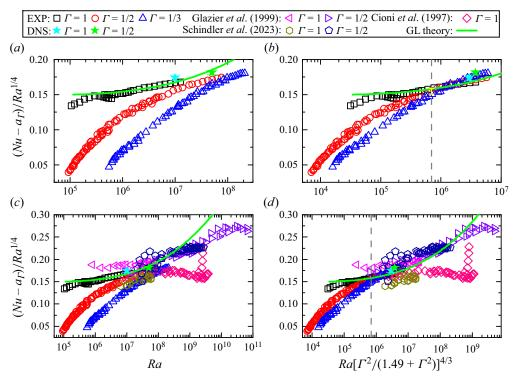


Figure 4. Experimentally obtained heat transport just above the onset of convection. (a) Here,  $Nu - a_{\Gamma}$  versus  $Ra/Ra_{c,\Gamma} - 1$ . The horizontal dashed line marks the conduction state. The solid lines are linear fitting to the data just above the onset of convection, i.e.  $Nu - a_{\Gamma} = A(Ra/Ra_{c,\Gamma} - 1)$ . (b) Here,  $(Nu - a_{\Gamma})/A$  versus  $Ra/Ra_{c,\Gamma} - 1$ .

The experimentally measured Nu just above the onset of convection is shown in figure 4(*a*,*b*). It can be seen that the data also follow the linear trend (the solid lines) with the slope of the linear fitting increasing with decreasing  $\Gamma$ . However, a noticeable difference between A obtained numerically and experimentally can be observed, see figure 3(*c*). The possible reason might be twofold. First, figure 3(*a*) shows that the range of the linear trend shortens as  $\Gamma$  decreases. For example, the linear growth range is within  $0 < Ra/Ra_{c,\Gamma} - 1 < 0.05$  in a cell with  $\Gamma = 1/5$  and it shortens to within  $0 < Ra/Ra_{c,\Gamma} - 1 < 0.01$  in a cell with  $\Gamma = 1/20$ . The Nu data go below the linear trend with increasing Ra, resulting in lower A if one cannot make measurements very close to the onset. It is very difficult to make measurements very close to  $Ra_{c,\Gamma}$  in cells with  $\Gamma \leq 1/10$ . Thus, the experimentally measured A in this range is underestimated. Secondly, to reduce  $\Gamma$  for fixed D in the experiment, we increased the cell height H. In this case, the Oberbeck–Boussinesq approximation may not hold in these slender geometries due to

https://doi.org/10.1017/jfm.2024.630 Published online by Cambridge University Press



Heat transport in liquid metal convection

Figure 5. Data from the present study: (*a*) compensated plot of Nu versus Ra obtained experimentally (open symbols) and numerically (solid symbols) for different  $\Gamma$ ; (*b*) compensated Nu versus  $Ra_{\ell}$ , i.e. a Rayleigh number based on the length scale  $\ell$ , for the same data as in (*a*). Comparison of the present data with those published in the literature: (*c*) compensated plot of Nu versus Ra and (*d*) compensated plot of Nu versus  $Ra_{\ell}$ .

the pressure work that cannot be ignored in the energy equation (Shishkina 2021; Lohse & Shishkina 2024; Weiss, Emran & Shishkina 2024), which may also contribute to the difference between DNS and experiment.

The measured  $Nu - a_{\Gamma}$  versus Ra in the turbulent state in cells with  $\Gamma = 1, 1/2$  and 1/3 is shown as a compensated plot in figure 5(*a*). The green solid line marks the prediction of the GL theory in a  $\Gamma = 1$  cell (Grossmann & Lohse 2000; Stevens *et al.* 2013). Although Nu in the  $\Gamma = 1$  cell agrees well with the GL prediction, we see Nu data in cells with  $\Gamma = 1/2$  and 1/3 deviate from the  $\Gamma = 1$  data and the GL prediction. As discussed previously, the appropriate length scale and Rayleigh number in turbulent liquid metal convection are  $\ell = H/(1 + c_u \Gamma^{-2})^{4/9}$  and  $Ra_{\ell} \equiv Ra/(1 + c_u \Gamma^{-2})^{4/3}$ , respectively. Thus, we plot in figure 5(*b*)  $(Nu - a_{\Gamma})/Ra^{1/4}$  versus  $Ra_{\ell}$ . It is seen that once  $Ra_{\ell}$  is adopted, the Nu data collapse with each other and the GL prediction with the difference between them being smaller than 5% for  $Ra_{\ell} \geq 7 \times 10^5$ , as indicated by the yellow error bar in figure 5(*b*). In addition, one observes that this difference in Nu decreases with increasing  $Ra_{\ell}$ . We note that a similar collapse of Nu data with  $Ra_{\ell}$  for different  $\Gamma$  is found in working fluids such as gas and water (with  $\alpha = 1/3$ ) (Shishkina 2021; Ahlers *et al.* 2022). However, the functional form of  $\ell$  and  $Ra_{\ell}$  is different due to  $Nu \sim Ra^{1/3}$  in these two fluids. We now test the proposed length scale in the turbulent state using data from the literature. Figure 5(*c*) plots ( $Nu - a_{\Gamma}$ )/ $Ra^{1/4}$  versus Ra from present study and previous data in cells with  $\Gamma = 1$  and 1/2 (Cioni *et al.* 1997; Glazier *et al.* 1999; Schindler *et al.* 2023). From figure 5(*c*), it can be seen that the overall trends of Nu versus Ra from different studies are

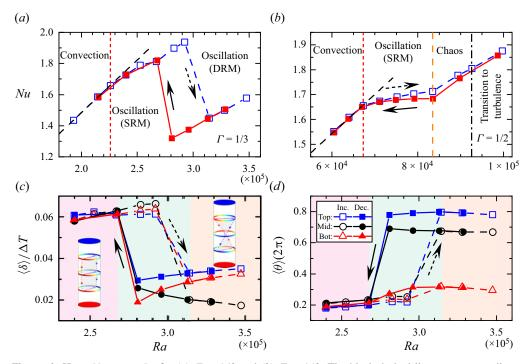


Figure 6. Here, *Nu* versus *Ra* for (*a*)  $\Gamma = 1/3$  and (*b*)  $\Gamma = 1/2$ . The black dashed line represents a linear fitting to the *Nu* versus *Ra* data in the convection state. The vertical lines mark the transition between different flow states reported in Ren *et al.* (2024). Time averaged (*c*) flow strength  $\langle \delta \rangle / \Delta T$  and (*d*) orientation  $\langle \theta \rangle$  of the LSC versus *Ra* in the  $\Gamma = 1/3$  cell. The open and solid symbols are taken with increasing and decreasing *Ra*, respectively. The lower left-hand and upper right-hand insets in (*c*) are reconstructed SRM and DRM from the sidewall temperatures.

consistent. When these Nu data are plotted against  $Ra_\ell$ , as shown in figure 5(d), we notice that Nu data in cells with  $\Gamma = 1/2$  will collapse on the prediction curve of GL theory with very weak  $\Gamma$ -dependence when  $Ra_\ell \ge 7 \times 10^5$ . One may notice that the data from Cioni *et al.* (1997) is systematically lower than the other groups of data, for which we do not know the exact reason. But it should be noted that different sidewall materials, i.e. stainless steel in Cioni *et al.* (1997) and Plexiglas in the present work, were used.

# 3.3. The two discontinuities

We now study the two discontinuities marked with rectangles in figure 2(*a*). Close-up views of the two rectangles are shown in figure 6(*a*,*b*) for  $\Gamma = 1/3$  and 1/2, respectively. Let us first focus on measurements in the  $\Gamma = 1/3$  cell. With increasing *Ra* (open symbols in figure 6*a*), the system goes through a Hopf bifurcation, transitioning from the steady convection state to an oscillatory state (Ren *et al.* 2024). When time dependency occurs, we observe a drop in *Nu*, resulting in it not following the linear trend just above the onset of convection (the dashed line). Measurement of the LSC structure using the multi-thermal-probe method (Xie, Wei & Xia 2013) suggests that the LSC is a SRM in the convection state. This can be seen clearly from the time-averaged flow strength  $\langle \delta \rangle$  and its orientation  $\langle \theta \rangle$  shown as open symbols in figures 6(*c*) and 6(*d*), respectively. For  $Ra < 2.68 \times 10^5$ , typical behaviours for a single-roll LSC can be observed, i.e.  $\delta$  at three heights with distances H/4, H/2 and 3H/4 from the bottom plates remain close to each

other and well above zero; and  $\langle \theta \rangle$  at three heights remains close to each other. A snapshot of the reconstructed SRM using the measured sidewall temperature is shown as an inset in the lower left-hand corner of figure 6(c). When Ra is increased beyond a critical point, i.e.  $2.92 \times 10^5$ , we observe a sudden drop of Nu up to 34 %. If we check  $\langle \delta \rangle$  and  $\langle \theta \rangle$ shown in figure 6(c,d), one sees that while  $\langle \delta \rangle / \Delta T$  at the midheight of the cell drops close to zero,  $\langle \delta \rangle / \Delta T$  at the top and bottom parts of the cell remains well above zero. Meanwhile, there is a  $\sim \pi$  phase difference between the top and bottom parts of the LSC. These are typical signatures of a DRM of the LSC. The reconstructed structure of the DRM is shown in the upper right-hand corner of figure 6(c). It thus becomes clear that this sudden drop in Nu is due to a bifurcation of the LSC from the SRM to the DRM in the oscillation regime. When Ra is increased further, we only observe oscillation of this DRM. The bifurcation process discussed above is observed with increasing *Ra*. What will happen if we decrease Ra? In figure 6(a), the red solid squares are Nu measured when Ra is decreased from  $3.92 \times 10^5$ . Interestingly, the data shows hysteresis, i.e. the DRM could survive at even smaller Ra than the case with increasing Ra. In the convection state, we see no noticeable difference between increasing/decreasing Ra. The LSC is in the form of SRM.

Note the transition between SRM and DRM has been reported in Rayleigh–Bénard turbulence in water (Verzicco & Camussi 2003; Xi & Xia 2008; Weiss & Ahlers 2011). In addition, hysteresis between different flow structures is observed in Taylor–Couette turbulence (Huisman *et al.* 2014). The present study in liquid metal differs from that in water in two ways. Firstly, the heat transport difference in SRM and DRM in liquid metal is an order of magnitude larger than that in water. Secondly, the hysteresis is observed in an oscillation state, not a turbulent state.

In the  $\Gamma = 1/2$  cell, we observed similar behaviours to that in the cell with  $\Gamma = 1/3$  (cf. figure 6b). However, the LSC in this cell is always in the SRM. When a Hopf bifurcation occurs, we observe a slight drop in the linear slope of *Nu* versus *Ra*. In addition, hysteresis is observed when *Ra* is deceased. Because the structure of the LSC in this cell does not change, the maximum difference in *Nu* when hysteresis occurs is only 1.7 %.

The above observation indicates that when time dependency occurs in cells with  $\Gamma = 1/2$  and 1/3, the heat transport of the system always decreases. If this time dependency could be delayed or even suppressed, e.g. by applying rotation or a magnetic field to liquid metal convection, one can then achieve higher heat transport efficiency, which will be useful in engineering heat transport management.

# 4. Conclusion

We have studied the effect of a small aspect ratio  $\Gamma$  on the heat transport in liquid metal convection with Pr = 0.029. In the range of  $1/50 \leq \Gamma \leq 1$ , the DNS shows that just above the onset of convection,  $Nu - 1 = 0.018(1 + 0.34/\Gamma^2)(Ra/Ra_{c,\Gamma} - 1)$  which suggests that the relevant length scale  $\ell$  is  $\ell = H/(1 + c_u \Gamma^{-2})^{1/3}$  with  $c_u = 1.49$ . The local effective heat transport scaling exponent  $\gamma$  reaches its maximum before the system becomes turbulent. In a turbulent state, the measured value of  $\gamma$  approaches the GL prediction of 1/4 with increasing Ra. Assuming  $Nu - 1 \sim Ra^{\alpha}$  in turbulent RBC, we propose that the length scales in cells with  $\Gamma < 1$  is  $\ell = H/(1 + c_u \Gamma^{-2})^{1/[3(1-\alpha)]}$ . In the Ra range of the present study, we observe  $\alpha = 0.25$  in turbulent liquid metal convection. Substituting  $\alpha = 1/4$  into  $\ell$ , one obtains a length scale  $\ell = H/(1 + c_u \Gamma^{-2})^{4/9}$  and  $Ra_{\ell} \equiv Ra/(1 + c_u \Gamma^{-2})^{4/3}$ . Once the Nu is plotted against  $Ra_{\ell}$ , the present study shows that, for  $Ra_{\ell} \geq 7 \times 10^5$ , the heat transport in cells with  $1/3 \leq \Gamma \leq 1$  will collapse with

Case	$N_z  imes N_\phi  imes N_r$	Ra	Nu	$Nu_{\epsilon_u}$	$Nu_{\epsilon_T}$
	$512 \times 768 \times 256$ $512 \times 512 \times 128$				

Table 1. Details of the DNS in the turbulent state. Here  $\Gamma$  is the aspect ratio of the cell;  $N_z$ ,  $N_{\phi}$  and  $N_r$  are the number of grid points in the vertical, azimuthal and radial directions, respectively. Here *Ra* is the Rayleigh number; Nu,  $Nu_{\varepsilon_u}$  and  $Nu_{\varepsilon_T}$  are the directly calculated Nusselt number, the Nusselt number calculated based on the viscous dissipation rate and the thermal dissipation rate, respectively.

each other and with the prediction of the GL theory for  $\Gamma = 1$ . In turbulent thermal convection for Pr > 1 with  $\alpha = 1/3$ , the above proposed length scale  $\ell$  replicates the justified length scale proposed by Shishkina (2021) and Ahlers *et al.* (2022), i.e.  $\ell = H/(1 + c_u \Gamma^{-2})^{1/2}$ . It is also found that when the flow transitions from a steady state to an oscillatory state with increasing Ra, the linear growth rate of Nu versus Ra declines. A hysteresis is observed in cells with  $\Gamma = 1/3$  in the oscillation state. Measurements of the LSC suggest that the hysteresis is caused by the LSC switching from a SRM to a DRM. The SRM is found to be 34 % more efficient in heat transport when compared with that of the DRM. Since a reduced  $\Gamma$  for fixed D is always employed as an efficient way to achieve higher Ra, the present study demonstrates quantitatively how a decrease in  $\Gamma$  will affect the heat transport behaviour just above the onset of convection and in the turbulent state. It extends the recent theoretical findings by Shishkina (2021) obtained for moderate Pr to the case of liquid metal with small Pr. It will be interesting to test if  $Ra_{\ell}$  is a proper control parameter for fluids with large Pr in the  $\Gamma < 1$  regime and to turbulent liquid metal convection with even higher Ra where a transition to the ultimate regime is expected.

Acknowledgements. We are grateful to O. Shishkina for helpful discussions.

**Funding.** This work was supported by the National Science Foundation of China (grant nos 92152104, 12072144, 12232010, 12202173) and a XJTU young talent support plan.

Declaration of interests. The authors report no conflict of interest.

## Author ORCIDs.

- Lei Ren https://orcid.org/0000-0001-8256-0834;
- Xin Tao https://orcid.org/0000-0002-7070-0788;
- Lu Zhang https://orcid.org/0000-0003-4009-2969;
- Image: See Section 2019 Sect
- Vi-Chao Xie https://orcid.org/0000-0002-2159-4579.

# Appendix

Table 1 and table 2 provide details on the DNS.

											-										
$t_{sta}$	1000	1000	1000	2000	1000	2000	2000	2000	1500	2000	2000	2000	2000	2000	500	4000	5000	6000	3000	5000	
tall	3000	3000	3000	3000	3000	3000	3000	3000	3000	3000	3000	3000	3000	3000	3000	0009	10000	10000	10000	10000	
$Nu_{\epsilon_T}$	1.0016	1.0018	1.0023	1.0038	1.0034	1.0052	1.0062	1.0072	1.0091	1.0113	1.0159	1.0237	1.0241	1.0305	1.0331	1.0364	1.0135	1.0168	1.0245	1.0257	
$Nu_{\epsilon_u}$	1.0016	1.0018	1.0023	1.0038	1.0034	1.0052	1.0061	1.0071	1.0089	1.0110	1.0156	1.0232	1.0236	1.0299	1.0325	1.0358	1.0132	1.0165	1.0241	1.0252	
Nu	1.0016	1.0019	1.0023	1.0038	1.0034	1.0052	1.0062	1.0072	1.0091	1.0113	1.0159	1.0237	1.0241	1.0305	1.0331	1.0364	1.0135	1.0168	1.0245	1.0257	
Ra	$3.95  imes 10^3$	$3.97 \times 10^3$	$4.00 \times 10^{3}$	$4.10 \times 10^{3}$	$2.50  imes 10^4$	$2.54 \times 10^{4}$	$2.56 \times 10^{4}$	$2.58  imes 10^4$	$1.07  imes 10^5$	$1.08 \times 10^{5}$	$1.10 \times 10^{5}$	$1.13 \times 10^{5}$	$7.60 \times 10^5$	$7.70 \times 10^{5}$	$7.80  imes 10^5$	$7.90 \times 10^{5}$	$1.127 \times 10^7$	$1.130 \times 10^{7}$	$1.140 \times 10^{7}$	$1.150  imes 10^7$	next page.
$t_{sta}$	2000	2000	2000	500	1500	3000	3000	1000	2000	500	1000	1500	2000	2000	1000	1000	4000	2000	4000	5000	ption see on
tall	3000	3000	0009	3000	0006	0006	0009	3000	3000	3000	3000	3000	3000	0009	3000	3000	10000	10000	10000	10000	Table 2. For caption see on next page.
$Nu_{\epsilon_T}$	1.0000	1.0000	1.0010	1.0013	1.0006	1.0009	1.0017	1.0026	1.0000	1.0031	1.0050	1.0070	1.0000	1.0046	1.0111	1.0176	1.0000	1.0053	1.0087	1.0111	Tabl
$Nu_{\epsilon_u}$	1.0000	1.0000	1.0010	1.0013	1.0006	1.0009	1.0017	1.0025	1.0000	1.0030	1.0049	1.0069	1.0000	1.0046	1.0109	1.0173	1.0000	1.0052	1.0086	1.0109	
Nn	1.0000	1.0000	1.0010	1.0013	1.0006	1.0009	1.0017	1.0026	1.0000	1.0031	1.0050	1.0070	1.0000	1.0046	1.0111	1.0176	1.0000	1.0053	1.0087	1.0111	
Ra	$3.70 \times 10^3$	$3.80 \times 10^{3}$	$3.90 \times 10^{3}$	$3.93 \times 10^3$	$2.43 \times 10^4$	$2.44 \times 10^{4}$	$2.46 \times 10^{4}$	$2.48  imes 10^4$	$1.00  imes 10^5$	$1.04 \times 10^{5}$	$1.05  imes 10^5$	$1.06 \times 10^{5}$	$7.20 \times 10^5$	$7.30 \times 10^{5}$	$7.40 \times 10^{5}$	$7.50  imes 10^5$	$1.110  imes 10^7$	$1.120  imes 10^7$	$1.123 \times 10^7$	$1.125 \times 10^7$	
Case	$\Gamma = 1$	$N_{z} = 24$	$N_{\phi} = 48$	$N_{r} = 12$	$\Gamma = 1/2$	$N_z = 32$	$N_{\phi} = 32$	$N_r = 8$	$\Gamma = 1/3$	$N_{z} = 48$	$N_{\phi} = 32$	$N_r = 8$	$\Gamma = 1/5$	$N_z = 80$	$N_{\phi} = 32$	$N_r = 8$	$\Gamma = 1/10$	$N_{z} = 160$	$N_{\phi} = 32$	$N_r = 8$	

Heat transport in liquid metal convection

$t_{sta}$	14000	0006	0006	4833	2000	20923	20933	25943	21559	24 871	18 677	28679	4730	4740	ose to the
tall	$24\ 000$	$24\ 000$	$24\ 000$	10833	10000	40 923	40933	40 943	36 559	34871	53 677	48 679	19730	19 740	data very cl ly state.
$Nu_{\epsilon_T}$	1.0189	1.0277	1.0298	1.0334	1.0374	1.0333	1.0333	1.0335	1.0336	1.0346	1.0364	1.0348	1.0344	1.0346	table 1. Only stically stead
$Nu_{\epsilon_u}$	1.0185	1.0272	1.0293	1.0328	1.0368	1.0327	1.0327	1.0329	1.0330	1.0339	1.0357	1.0342	1.0338	1.0340	the same as reach a stati
Nu	1.0189	1.0276	1.0298	1.0334	1.0374	1.0332	1.0332	1.0334	1.0336	1.0345	1.0363	1.0348	1.0343	1.0346	symbols is smaller $\Gamma$ to
Ra	$1.780  imes 10^8$	$1.790 \times 10^{8}$	$1.800 \times 10^{8}$	$1.820 \times 10^{8}$	$1.840 \times 10^{8}$	$2.833 \times 10^{9}$	$2.835 \times 10^{9}$	$2.837 \times 10^{9}$	$2.840 \times 10^{9}$	$2.850 \times 10^{9}$	$6.910 \times 10^9$	$6.920 \times 10^{9}$	$6.930 \times 10^{9}$	$6.940 \times 10^{9}$	of convection in the range of $1/50 \le \Gamma \le 1$ . The definitions of the symbols is the same as table 1. Only data very close to the Note that a much longer simulation time is required in cells with smaller $\Gamma$ to reach a statistically steady state.
$t_{sta}$	3000	7200	4000	3000	5000	11 149	7921	15 917	17 915	8580	13465	9928	13032	8533	$\Gamma \leq 1$ . The time is requi
tall	0006	62200	20000	$15\ 000$	15 000	51 149	40921	40917	40915	25580	108 465	64928	63032	44 533	ge of $1/50 \le$ r simulation t
$Nu_{\epsilon_T}$	1.0000	1.0012	1.0057	1.0091	1.0129	1.0107	1.0144	1.0181	1.0218	1.0293	1.0078	1.0142	1.0184	1.0227	on in the rang much longe
$Nu_{\epsilon_u}$	1.0000	1.0012	1.0056	1.0090	1.0126	1.0105	1.0141	1.0177	1.0214	1.0288	1.0076	1.0139	1.0181	1.0223	
Nu	1.0000	1.0012	1.0057	1.0091	1.0129	1.0107	1.0143	1.0180	1.0217	1.0292	1.0077	1.0141	1.0184	1.0226	ear the onset
Ra	$1.760 \times 10^{8}$	$1.770 \times 10^{8}$	$1.773 \times 10^{8}$	$1.775  imes 10^{8}$	$1.777 imes10^8$	$2.825 \times 10^{9}$	$2.826 \times 10^{9}$	$2.827 \times 10^{9}$	$2.828 \times 10^{9}$	$2.830 \times 10^{9}$	$6.893 \times 10^{9}$	$6.896 \times 10^{9}$	$6.898 \times 10^{9}$	$6.900 \times 10^{9}$	Table 2. Details of the DNS near the onsetonset of convection are listed
Case	$\Gamma = 1/20$	$N_z = 320$	$N_{\phi} = 32$	$N_r = 8$		$\Gamma = 1/40$	$N_{z} = 480$	$N_{\phi} = 32$	$N_r = 8$		$\Gamma = 1/50$	$N_{ m z}=640$	$N_{\phi} = 32$	$N_r = 8$	Table 2. Det

L. Ren, X. Tao, L. Zhang, K.-Q. Xia and Y.-C. Xie

#### REFERENCES

- AHLERS, G., et al. 2022 Aspect ratio dependence of heat transfer in a cylindrical Rayleigh–Bénard cell. Phys. Rev. Lett. 128, 084501.
- AHLERS, G., GROSSMANN, S. & LOHSE, D. 2009 Heat transfer and large scale dynamics in turbulent Rayleigh–Bénard convection. *Rev. Mod. Phys.* 81, 503–537.
- AURNOU, J.M. & OLSON, P.L. 2001 Experiments on Rayleigh–Bénard convection, magnetoconvection and rotating magnetoconvection in liquid gallium. J. Fluid Mech. 430, 283–307.
- CHEN, X.-Y., XIE, Y.-C., YANG, J.-C. & NI, M.-J. 2023 Strong coupling of flow structure and heat transport in liquid metal thermal convection. J. Fluid Mech. 975, A21.
- CHILLÁ, F. & SCHUMACHER, J. 2012 New perspectives in turbulent Rayleigh–Bénard convection. *Eur. Phys.* J. E 35, 58.
- CHONG, K.-L., DING, G.-Y. & XIA, K.-Q. 2018 Multiple-resolution scheme in finite-volume code for active or passive scalar turbulence. J. Comput. Phys. 375, 1045–1058.
- CIONI, S., CILIBERTO, S. & SOMMERIA, J. 1997 Strongly turbulent Rayleigh–Bénard convection in mercury: comparison with results at moderate Prandtl number. J. Fluid Mech. 335, 111–140.
- FRICK, P., KHALILOV, R., KOLESNICHENKO, I., MAMYKIN, A., PAKHOLKOV, V., PAVLINOV, A. & ROGOZHKIN, S. 2015 Turbulent convective heat transfer in a long cylinder with liquid sodium. *Europhys. Lett.* 109, 14002.
- GLAZIER, J.A., SEGAWA, T., NAERT, A. & SANO, M. 1999 Evidence against 'ultrahard' thermal turbulence at very high Rayleigh numbers. *Nature* 398, 307–310.
- GROSSMANN, S. & LOHSE, D. 2000 Scaling in thermal convection: a unifying theory. J. Fluid Mech. 407, 27–56.
- HORANYI, S., KREBS, L. & MÜLLER, U. 1999 Turbulent Rayleigh–Bénard convection in low Prandtl-number fluids. Intl J. Heat Mass Transfer 42, 3983–4003.
- HUANG, S.-D., KACZOROWSKI, M., NI, R. & XIA, K.-Q. 2013 Confinement-induced heat-transport enhancement in turbulent thermal convection. *Phys. Rev. Lett.* **111**, 104501.
- HUISMAN, S.G., VAN DER VEEN, R.C., SUN, C. & LOHSE, D. 2014 Multiple states in highly turbulent Taylor-Couette flow. *Nat. Commun.* 5, 3820.
- KING, E.M. & AURNOU, J.M. 2013 Turbulent convection in liquid metal with and without rotation. Proc. Natl Acad. Sci. 110, 6688–6693.
- LOHSE, D. & SHISHKINA, O. 2023 Ultimate turbulent thermal convection. Phys. Today 76, 26–32.
- LOHSE, D. & SHISHKINA, O. 2024 Ultimate Rayleigh-Bénard turbulence. Rev. Mod. Phys. 96, 035001.
- LOHSE, D. & XIA, K.-Q. 2010 Small-scale properties of turbulent Rayleigh–Bénard convection. Annu. Rev. Fluid Mech. 42, 335–364.
- MAMYKIN, A., FRICK, P., KHALILOV, R., KOLESNICHENKO, I., PAKHOLKOV, V., ROGOZHKIN, S. & VASILIEV, A. 2015 Turbulent convective heat transfer in an inclined tube with liquid sodium. *Magnetohydrodynamics* 51, 329–336.
- REN, L., TAO, X., XIA, K.-Q. & XIE, Y.-C. 2024 Transition to fully developed turbulence in liquid-metal convection facilitated by spatial confinement. J. Fluid Mech. 981, R2.
- REN, L., TAO, X., ZHANG, L., NI, M.-J., XIA, K.-Q. & XIE, Y.-C. 2022 Flow states and heat transport in liquid metal convection. J. Fluid Mech. 951, R1.
- ROSSBY, H.T. 1969 A study of Bénard convection with and without rotation. J. Fluid Mech. 36, 309-335.
- SALAVY, J.F., BOCCACCINI, L.V., LÄSSER, R., MEYDER, R., NEUBERGER, H., POITEVIN, Y., RAMPAL, G., RIGAL, E., ZMITKO, M. & AIELLO, A. 2007 Overview of the last progresses for the European Test Blanket Modules projects. *Fusion Engng Des.* 82, 2105–2112.
- SCHEEL, J.D. & SCHUMACHER, J. 2016 Global and local statistics in turbulent convection at low Prandtl numbers. J. Fluid Mech. 802, 147–173.
- SCHINDLER, F., ECKERT, S., ZÜRNER, T., SCHUMACHER, J. & VOGT, T. 2022 Collapse of coherent large scale flow in strongly turbulent liquid metal convection. *Phys. Rev. Lett.* **128**, 164501.
- SCHINDLER, F., ECKERT, S., ZÜRNER, T., SCHUMACHER, J. & VOGT, T. 2023 Erratum: collapse of coherent large scale flow in strongly turbulent liquid metal convection. *Phys. Rev. Lett.* 131, 159901.
- SHISHKINA, O. 2021 Rayleigh–Bénard convection: the container shape matters. *Phys. Rev. Fluids* 6, 090502.
- STEVENS, R.J.A.M., VAN DER POEL, E.P., GROSSMANN, S. & LOHSE, D. 2013 The unifying theory of scaling in thermal convection: the updated prefactors. J. Fluid Mech. 730, 295–308.
- TAKESHITA, T., SEGAWA, T., GLAZIER, J.A. & SANO, M. 1996 Thermal turbulence in mercury. *Phys. Rev. Lett.* **76**, 1465–1468.
- VAN DER POEL, E.P., STEVENS, R.J.A.M. & LOHSE, D. 2011 Connecting flow structures and heat flux in turbulent Rayleigh–Bénard convection. *Phys. Rev.* E 84, 045303.

- VERZICCO, R. 2004 Effects of nonperfect thermal sources in turbulent thermal convection. *Phys. Fluids* 16, 1965–1979.
- VERZICCO, R. & CAMUSSI, R. 1997 Transitional regimes of low-Prandtl thermal convection in a cylindrical cell. *Phys. Fluids* 9, 1287–1295.
- VERZICCO, R. & CAMUSSI, R 2003 Numerical experiments on strongly turbulent thermal convection in a slender cylindrical cell. J. Fluid Mech. 477, 19–49.
- WEISS, S. & AHLERS, G. 2011 Turbulent Rayleigh–Bénard convection in a cylindrical container with aspect ratio  $\Gamma = 0.50$  and Prandtl number Pr = 4.38. J. Fluid Mech. 676, 5–40.
- WEISS, S., EMRAN, M.S. & SHISHKINA, O. 2024 What Rayleigh numbers are achievable under Oberbeck–Boussinesq conditions? J. Fluid Mech. 986, R2.
- XI, H.-D. & XIA, K.-Q. 2008 Flow mode transitions in turbulent thermal convection. Phys. Fluids 20, 055104.
- XIA, K.-Q. 2013 Current trends and future directions in turbulent thermal convection. *Theor. Appl. Mech. Lett.* 3, 052001.
- XIA, K.-Q., HUANG, S.-D., XIE, Y.-C. & ZHANG, L. 2023 Tuning heat transport via coherent structure manipulation: recent advances in thermal turbulence. *Nat. Sci. Rev.* 10, nwad012.
- XIE, Y.-C., WEI, P. & XIA, K.-Q. 2013 Dynamics of the large-scale circulation in high-Prandtl-number turbulent thermal convection. J. Fluid Mech. 717, 322–346.
- ZHANG, L. & XIA, K.-Q. 2023 Heat transfer in a quasi-one-dimensional Rayleigh–Bénard convection cell. J. Fluid Mech. 973, R5.
- ZÜRNER, T., SCHINDLER, F., VOGT, T., ECKERT, S. & SCHUMACHER, J. 2019 Combined measurement of velocity and temperature in liquid metal convection. J. Fluid Mech. 876, 1108–1128.