Bird Conservation International

www.cambridge.org/bci

Research Article

Cite this article: Tobajas J, Iglesias-Lebrija JJ, Delepoulle É, Álvarez E, Oliva-Vidal P, Margalida A (2024). Movement ecology of preadult Cinereous Vultures *Aegypius monachus*: insights from a reintroduced population. *Bird Conservation International*, **34**, e17, 1–13 https://doi.org/10.1017/S0959270924000108

Received: 23 October 2023 Revised: 09 January 2024 Accepted: 12 March 2024

Keywords:

Dispersal; Flight distance; Foraging ecology; Home-range; Movement patterns; Scavengers; Vultures

Corresponding author: Jorge Tobajas; Emails: jtobajas47@gmail.com;

sc2togoj@uco.es

*Equal contribution

© The Author(s), 2024. Published by Cambridge University Press on behalf of BirdLife



International.

Movement ecology of pre-adult Cinereous Vultures *Aegypius monachus*: insights from a reintroduced population

Jorge Tobajas¹* ^(D), Juan José Iglesias-Lebrija²* ^(D), Émilie Delepoulle², Ernesto Álvarez², Pilar Oliva-Vidal^{3,4} ^(D) and Antoni Margalida^{4,5} ^(D)

¹Universidad de Córdoba, Departamento de Botánica, Ecología y Fisiología Vegetal, 14071, Córdoba, Spain; ²Grupo de Rehabilitación de la Fauna Autóctona y su Hábitat (GREFA), 28220 Majadahonda, Madrid, Spain; ³Institute for Game and Wildlife Research IREC (CSIC-UCLM-JCCM), 13005 Ciudad Real, Spain; ⁴University of Lleida, Department of Animal Science, School of Agrifood and Forestry Engineering and Veterinary Mediccine (ETSEA), 25198 Lleida, Spain and ⁵Pyrenean Institute of Ecology (CSIC), 22700 Jaca, Spain

Summary

Understanding the movement ecology of threatened species is fundamental to improving management and conservation actions for their protection, mainly during the pre-adult stage and particularly when a species is subject to population reinforcement or reintroduction projects. An example is the case of the Cinereous Vulture Aegypius monachus on the Iberian Peninsula, an endangered species that has been reintroduced in different regions during the last two decades. Here, we explore differences between the spatial ecology of reintroduced pre-adult Cinereous Vultures, according to age-class, sex, and season (breeding and nonbreeding). We used GPS-tag data from 51 pre-adult individuals reintroduced into Catalonia (north-east Spain) to describe their use of space, i.e. home-range size, core area, and minimum convex polygon (MCP) and movement patterns, i.e. cumulative distance, maximum displacement, maximum daily dispersal, and maximum annual dispersal. Our study showed significant variation in the use of space and movement patterns among pre-adult birds and the influences of age, sex, and season. Age was the most influential factor, determining range areas and movement patterns. Similar to other vulture species, home range and core areas increase with age, with subadult vultures exhibiting larger ranges than young first year, juveniles, and immature birds, but the MCP measures were larger for juveniles. Movement patterns were also influenced by age-class, with juveniles making longer movements, followed by immatures and subadults (with similar values), and shorter movements for birds during their first year of life. Overall, males made shorter movements and explored smaller foraging areas than females. Season had an important effect on movement patterns, and the daily and dispersal movements were longer during the breeding period (February-August). Our findings fill a knowledge gap regarding the dispersal behaviours of Cinereous Vultures, information that will enable the improvement of management and conservation decisions.

Introduction

GPS-tracking technology has been particularly helpful in understanding the movement and dispersal patterns of a number of bird species (Bridge et al. 2011; Cooke et al. 2004; Jouventin and Weimerskirch 1990; Nathan et al. 2008). For example, long-lived species, such as vultures, have received a good deal of attention due to their threatened status and the important ecosystem services that they provide (Alarcón and Lambertucci 2018; McClure et al. 2018; Oliva-Vidal et al. 2022b; Safford et al. 2019). Vultures have very particular life histories, including delayed maturity (Grande et al. 2009; Margalida et al. 2020), prolonged parental care (Margalida et al. 2003), and extensive movements during the pre-adult dispersal period (Guido et al. 2023; Margalida et al. 2013; Morant et al. 2023b). GPS-tracking technology has enabled researchers to identify key demographic parameters such as survival by age-class and causes of death, as well as movement behaviours (which can identify critical conservation areas such as communal roosts), migratory movements, flight paths, habitat use, and resource selection (Alarcón and Lambertucci 2018; Delgado et al. 2022; García-Jiménez et al. 2018; Margalida et al. 2016; Reading et al. 2020; Rousteau et al. 2022). The study of movement ecology has therefore emerged as a crucial factor in the design and improvement of management and conservation measures for avian scavenger species (Alarcón and Lambertucci 2018; Arrondo et al. 2021; Carrete and Donázar 2005; Cerecedo-Iglesias et al. 2023; Fozzi et al. 2023; Margalida et al. 2016).

Raptors, and particularly vultures, show distinct movement patterns in relation to age and pre-adult individuals exhibit larger home ranges compared with adults (Cerecedo-Iglesias et al. 2023; Margalida et al. 2013; Morant et al. 2023b; Reading et al. 2020). However, this generally consistent pattern is not always observed in all avian scavenger species (Guido et al. 2023; Rivers et al. 2014). Investigations focusing on age differences among individual preadult vultures are scarce (García-Macía et al. 2024; Krüger et al. 2014), and studies have primarily focused on comparisons between adults and immatures or between territorial and nonterritorial individuals (García-Jiménez et al. 2018; Reading et al. 2020; Rivers et al. 2014). Territorial individuals tend to make more limited movements than non-territorial ones due to breeding commitments that limit foraging movements to areas close to their nest sites (Iglesias-Lebrija et al. 2015; Whitfield et al. 2022). Conversely, sex-specific movements exhibit greater variability across different vulture species. Generally, females exhibit higher movement frequencies and cover greater distances than males, and often occupy larger home ranges (García-Macía et al. 2024; Margalida et al. 2016; Morant et al. 2023b), although this pattern was not observed in immature individuals of some species, for example, the Andean Condor Vultur gryphus (Guido et al. 2023). In any case, regardless of age or sex, the movements and patterns of spatial use observed in vultures are influenced by both internal factors such as territorial status, breeding region or breeding season, and external factors including environmental characteristics (García-Jimenez et al. 2018; Gavashelishvili et al. 2012; Margalida et al. 2013; Morant et al. 2023b; Reading et al. 2020).

The pre-adult phase plays a crucial role in the life of raptors and marks the period during which individuals disperse from their natal area and learn to find food and resources for survival (González et al. 2006; Serrano and Tella 2003). This phase is not only important at the individual level but also has population level implications, particularly for species living in dynamic environments and for those distributed in metapopulations (Carrete and Donázar 2005; González et al. 2006; Margalida et al. 2013). The study of movement patterns during the subadult stage has presented challenges in the past, leading to significant knowledge gaps in species such as the Cinereous Vulture *Aegypius monachus* (García-Macía et al. 2024). Newly developed telemetric methods could help to increase our understanding of the specific movement ecology of the different age-classes in the pre-adult stage and optimise management and conservation actions.

The Cinereous Vulture is a vulnerable species facing numerous threats, including illegal direct poisoning and secondary exposure to poisons in the environment (Hernández and Margalida 2008; Herrero-Villar et al. 2021; Jung et al. 2009; Moreno-Opo and Margalida 2014), and little is known about the movement patterns of pre-adults in the population (but see Gavashelishvili et al. 2012; Jiménez and González 2012; Reading et al. 2020). Here, we set out to: (1) provide an integrated description of its movement ecology, quantifying its use of space, i.e. home ranges, core areas, and the areas of maximum activity, as conventionally estimated by the minimum convex polygon (MCP); (2) determine whether internal factors such as an individual pre-adult Cinereous Vulture's age or sex, or season (breeding or non-breeding) affect space use and movement behaviour. Our results will contribute to a better understanding of the movements of pre-adults in a reintroduced population of this endangered vulture species and provide new insights to improve conservation and management strategies.

Methods

Study species

The Cinereous Vulture is a large Eurasian obligate scavenger, with a significant population on the Iberian Peninsula (>2,000 pairs) (Del Moral 2019; Moreno-Opo and Margalida 2014), where it favours Mediterranean forest areas, primarily in the central part of the peninsula (Moreno-Opo et al. 2012). Due to dedicated conservation efforts, it was successfully reintroduced to the Pyrenean mountain range (north-east Spain) in the 2000s using soft release cages (Álvarez et al. 2011; Delepoulle et al. 2017). Subsequently, this population has made a notable recovery, reaching 18 breeding pairs in 2022. Despite the overall recovery observed across the Iberian Peninsula, the Iberian population faces several threats, including the illegal use of poisons, secondary poisoning, lead poisoning, environmental pesticides, collisions with energy distribution infrastructure, landscape transformation, and shortages of its carrion food due to sanitary regulations (Donázar et al. 2009; Hernández and Margalida 2008; Oliva-Vidal et al. 2022a, 2022b; Pérez-García et al. 2022; Vasilakis et al. 2016). Our study used GPS-tracking data collected from vultures reintroduced to the Catalan Pyrenees (the areas around Boumort and Alinyà, Lleida province, north-east Spain).

Tracking and data collection

From 2009 to 2020, the movement patterns of 88 Cinereous Vultures from the reintroduced Pyrenean population were monitored using solar-powered Argos satellite and GPS/GSM transmitters weighing between 40 g and 70 g (Microwave PTT-100 70 g GPS/Argos Solar MTI n = 51, Microwave 70 g GSM-GPS MTI n = 3, Ornitela OT-50 n = 18, E-obs solar 48 g GPS-GSM n = 10, Ecotone 50 g GPS/GSM n = 5, SOLAR GPS BIRDBORNE 40 g PTT_NST n = 1). The transmitters were attached using backpack breakaway harnesses with a 0.64-cm Teflon ribbon sourced from Bally Ribbon Mills (Bally, PA, USA) (García et al. 2021). The transmitters were programmed to provide location fixes at intervals ranging from one to two hours between 06h00 and 22h00 UTC, except for four individuals whose transmitters transmitted GPS locations every 15 minutes. The birds were classified into four age-classes based on plumage characteristics following Clark (2004) and De la Puente and Elorriaga (2012): young first year (from fledging until the end of their first year of life), juvenile (birds in their first year after the year of fledging), immature (two to three years old), and subadult (in their fourth year). To calculate the age of birds according to their hatching date (birthdate), the average hatching date was set at 15 April, based our own past observations of wild vultures in the study area. Of the subadult individuals, seven started their first breeding attempt at this age. As no differences in any estimator of movements or spatial use were found according to the breeding status of subadults (P > 0.3), the data for them were pooled. Gender identification was performed using blood samples and polymerase chain reaction (PCR) amplification of the CHD-W gene (Wink et al. 1998).

Movement modelling

We examined the diurnal activity patterns of Cinereous Vultures using four distinct movement estimators commonly used in other vulture studies (García-Jiménez et al. 2018; Guido et al. 2023; Margalida et al. 2016). These estimators (in km) were: (1) cumulative distance travelled, as the sum of all distances travelled during each day; (2) maximum displacement, as the maximum Euclidean distance reached daily from the first location of the day to any of the other subsequent locations throughout the day; (3) maximum daily dispersal, as the maximum Euclidean distance reached during the day between the initial position (nest or release point) and any position recorded each day; this measure not only shows the maximum dispersal distance reached (maximum annual dispersal) but also indicates whether more or less time has been spent away from the origin zone; (4) maximum annual dispersal, as the maximum Euclidean distance reached between the initial position (nest or release point) and any position recorded within a year or season. The distance between locations was determined using basic trigonometry. To ensure a standardised and robust data set, we only included data from days when a minimum of four consecutive GPS locations were recorded during the daytime, with a maximum time interval of four hours between fixes. After filtering the data, we analysed the results from 35,603 days, involving 51 individuals, over the period from 1 April 2008 to 30 October 2020. A total of six tracked birds did not meet the minimum recorded location criteria, and 31 tagged vultures did not reach the minimum one-year tracking requirement, leading to the exclusion of their data from the analysis. We investigated variations in the daily movement estimators in relation to factors such as sex, age-class, season, and their interactions. The year was divided into two seasons according to the breeding phenology of the species: the non-breeding season (September-January), and the breeding season (February-August).

We used the dynamic kernel models available in the adehabitatHR package with the R statistical software (R Core Team 2020) to calculate home ranges using kernel density estimation (KDE). We used the ad hoc method as a smoothing parameter to estimate the annual home range of a bird, to allow comparisons with previous studies. We determined the 90% (KDE 90%) and 50% (KDE 50%) kernel density contours (km²). The KDE 90% represents the overall home range, while the KDE 50% shows the core area of activity. Additionally, we computed the MCP (km^2) for each bird. Individual birds with fewer than 15 locations per month and those lacking data for all 12 months of the year were excluded from the analyses, resulting in 41 tagged vultures being removed from the analysis. After filtering, we analysed the data from 111 annual home ranges, obtained from 47 individuals, over the period 1 April 2008 to 30 October 2020. We examined variations in home range parameters according to factors such as sex and age, and their interaction.

Statistical analysis

We used the linear mixed models (LMMs) in the *nlme* and *lme4* packages in the R statistical software to investigate the effect of factors such as sex, age, and season on movement patterns. The identity of individual birds and year were included as random factors in the models to avoid pseudoreplication and to account for the influence of intrinsic characteristics specific to each individual and year. Similarly, we used LMMs to analyse the impact of sex and age on annual home range sizes, with sex and age as fixed factors, and individual identity and year as random factors. Pairwise comparisons between age-classes were assessed using Tukey post hoc tests utilising the *emmeans* package to detect differences in factor categories. Log transformations were applied to all movement and home range estimators to meet the

normality assumptions of the models. To determine the best explanatory models, we compared the models using the corrected Akaike information criterion (AICc) and Akaike weights (wi), following an information theoretical approach (Burnham and Anderson 2002). Delta AICc values were calculated to determine the strength of evidence, and AICc weights were used to represent the relative likelihood of each model. Models with a delta AICc value <2 were excluded. We selected the best models indicated by the AICc differences using the "dredge" function of the *MuMIn* package in R. All statistical analyses were conducted using the R statistical software package v. 4.0.0 (R Core Team 2020). All tests were two-tailed, and statistical significance was set at $\alpha \leq 0.05$.

Results

Home range and core areas

Birds in the reintroduced population of Cinereous Vultures in the Pyrenees exhibit large foraging areas encompassing the entire Iberian Peninsula and make dispersal movements into the Alps, southern France, and even the Balearic Islands (Table 1, Figure 1). The results of the selected model results showed that space utilisation (MCP), the home ranges (KDE 90%), and core areas (KDE 50%) were all influenced by age and sex (Table 2). Overall, the results indicate significant variation across the different age-classes (Tables 1, 3, and Supplementary material Table S1, Figure 2), with larger home ranges and core areas observed in subadults, followed by the other age-classes: KDE 90% young first year 11,513.03 km², juveniles 12,478,94 km², immatures 15,572.50 km², and subadults 23,388.02 km²; KDE 50% young first year 2,793.04 km², juveniles 1,848.46 km², immatures 2,744.88 km², and subadults 4,352.21 km² (Table 1, Appendix S1, Figure 2). Regarding the MCP, the dispersal and exploratory movements of juveniles covered larger areas (95,273.16 km²), followed by subadults (60,720.97 km²), immatures (57,451.00 km²), and young first year (21,967.54 km²) (Table 1, Appendix S1, Figure 2). Furthermore, an individual's sex was identified as an important factor, in addition to its interaction with age, and females had larger range areas than males (Tables 1 and 2, Figure 2). This was especially relevant in the case of young first year and subadults where females covered larger areas than males (Table 1, Figure 2). However, the interaction between sex and age was not significant (P > 0.05, Table 3), displaying some variability across age groups and individuals.

Movement parameters

The movement patterns of reintroduced pre-adult Cinereous Vultures were determined by age, sex, and season, and also showed interactions between sex and age, and age and season (Tables 4, 5, and Appendix S2, Figures 3 and 4). The results showed that all of the movement estimators analysed showed differences between age-classes (Table 6 and Appendix S2, Figure 3). Specifically, juveniles displayed greater accumulated daily distances and maximum displacements than the other age-classes, followed by immatures, subadults, and young first year in decreasing order (Table 4 and Appendix S2, Figure 3). Regarding the maximum daily dispersal, Cinereous Vultures spent longer periods away from their natal areas as they aged, with some individuals settling in locations far away from the Pyrenees

Table 1. Annual home range size (km^2) of reintroduced Cinereous Vultures *Aegypius monachus* tracked from 2008 to 2020, according to the age-class and sex. The table shows the minimum convex polygon (MCP), 90% and 50% kernel density estimations (KDE), the number of birds per age-class (n), and the total number of annual home ranges analysed. All data show mean \pm standard deviation (SD) in km^2

	п	<i>n</i> year	KDE 50%	SD	KDE 90%	SD	МСР	SD
Young first year	29	29	2,793.04	12,721.59	11,513.03	49,445.65	21,967.54	38,906.70
Female	16	16	5,027.44	17,035.55	20,523.70	66,103.89	33,484.28	49,698.29
Male	13	13	43.02	110.33	422.97	1,025.78	7,793.10	7,080.59
Juvenile	20	20	1,848.46	3,347.35	12,478.94	22,455.56	95,273.16	99,885.87
Female	8	8	2,130.72	3,631.27	12,305.76	17,684.17	89,717.13	97,378.80
Male	12	12	1,660.28	3,296.34	12,594.38	25,921.71	98,977.17	105,648.03
Immature	30	46	2,744.88	8,074.66	15,572.50	43,952.63	57,451.00	99,202.16
Female	14	21	3,217.48	8,276.82	22,418.45	55,900.26	94,952.13	133,257.33
Male	16	25	2,347.89	8,049.99	9,821.91	30,703.41	25,950.04	37,280.99
Subadult	16	16	4,352.21	15,118.66	23,388.02	75,569.66	60,720.97	115,433.03
Female	9	9	7,683.42	20,000.86	41,104.41	99,499.26	93,241.78	147,202.47
Male	7	7	69.21	92.96	609.81	818.75	18,908.49	28,186.31

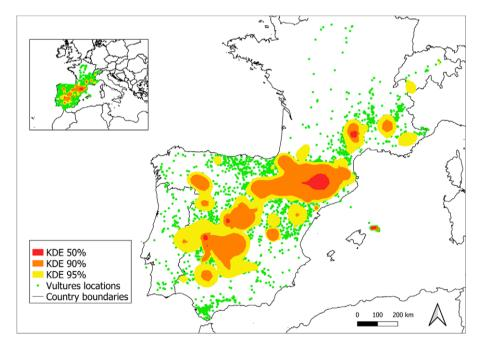


Figure 1. Map showing the differences in the use of space by the 51 monitored Cinereous Vultures *Aegypius monachus* from the Pyrenean population used in the analyses. The minimum convex polygon (MCP), home range kernel density estimation (KDE 90%), and core area (KDE 50%) are shown.

(Figures 3 and 4). After the first year of life, juvenile vultures showed the highest annual dispersal distance (Table 4, Figures 2 and 3), and this distance gradually decreased until the subadult age-class (Table 4, Figure 3). These age-related differences were further modulated by season (Table 6, Figure 4), with all of the movement parameters generally showing greater values during the breeding season compared with the non-breeding season. Regarding all of the daily movement estimators, females generally moved further than males during the breeding season, and

these differences were greater for the maximum annual dispersal, but depending on age (Figure 4).

Furthermore, interactions between age and sex were also observed, as indicated by the model results (Tables 5 and 6). Overall, female vultures tended to cover greater distances in all movement parameters compared with males across most ageclasses, except during the immature stage (Table 4, Figure 3). Notably, a significant interaction between sex and season was only observed for the maximum daily dispersal (Table 6, Figure 4). **Table 2.** AICc-based model selection to assess the effects of various factors on the home ranges of reintroduced subadult Cinereous Vultures *Aegypius monachus* in a study area in the Pyrenees (Spain). Only the models with Δ AIC_c <2 or the second ranked and the null model are shown. Selected models are in bold. AICc = corrected Akaike information criterion; KDE = kernel density estimations; MCP = minimum convex polygon

Model	df	AICc	ΔAIC _c	Wi
Core area KDE 50%				
Age+sex+age*sex	12	497.4	0	0.74
Age+sex	9	499.8	2.32	0.23
Null	5	526.6	29.11	0
Home range KDE 90%				
Age+sex+age*sex	12	470.2	0	0.53
Age+sex	9	470.7	0.49	0.42
Null	5	497.0	26.77	0
MCP				
Age+sex+age*sex	12	412.8	0	0.53
Age+sex	9	413.5	0.67	0.38
Null	5	432.4	19.59	0

Conversely, no interaction effects were found for the maximum yearly dispersal (Tables 5 and 6).

Discussion

Our findings advance our understanding of the hitherto practically unknown movement ecology of pre-adult Cinereous Vultures and the intrinsic factors (i.e. age, sex, and season) that influence their spatial ecology (but see García-Macía et al. 2024; Jiménez and González 2012; Reading et al. 2020). Based on our MCP home range size estimates, reintroduced pre-adult Cinereous Vultures foraged over extensive areas (up to 95,000 km² for juveniles). We also showed that an individual's age was the most important factor determining both their range areas and their movement patterns (Tables 2 and 5, Figures 2 and 3). Similar to Bearded Vultures Gypaetus barbatus (Krüger et al. 2014; Margalida et al. 2016), the home ranges and core areas of individual reintroduced Cinereous Vultures increased with increasing age, being larger in subadult individuals than those in the 1–3 years age-classes. These findings are inconsistent with those reported by García-Macía et al. (2024), who observed that the home ranges and core areas of Cinereous Vultures from different populations in the Iberian Peninsula decrease with

Table 3. Results of the selected linear mixed models to evaluate how the minimum convex polygon (MCP) size, home range size kernel density estimator (90% KDE) and core area (KDE 50%) of the contour areas of individual Cinereous Vultures *Aegypius monachus* are affected by age (first year, juvenile, immature, or subadult), sex, and their interactions. The asterisks show statistically significant results

Model	Variables	Estimate	SE	95% CI Lower	95% Cl Upper	<i>t</i> -value	Р	
KDE 50%	(Intercept)	4.701	0.559	3.579	5.821	8.394	<0.001	*
	Sex (male)	-2.514	0.830	-4.185	-0.842	-3.028	<0.001	*
	Age (immature)	1.339	0.698	-0.058	2.737	1.918	0.060	
	Age (juvenile)	1.946	0.813	0.318	3.574	2.393	0.019	*
	Age (subadult)	0.704	0.879	-1.055	2.464	0.801	0.426	01 * 01 * 60 * 19 * 26 * 58 * 54 * 01 * 69 * 12 * 47 * 38 * 60 * 75 * 74 * 05 * 06 *
	Age (immature)*Sex (male)	1.397	0.977	-0.558	3.352	1.430	0.158	
	Age (juvenile)*Sex (male)	2.132	1.082	-0.034	4.298	1.969	0.054	
	Age (subadult)*Sex (male)	1.324	1.276	-1.231	3.879	1.037	0.303	
KDE 95%	(Intercept)	6.920	0.494	3.580	5.821	14.015	<0.001	*
	Sex (male)	-2.065	0.731	-4.186	-0.842	-2.824	<0.001	*
	Age (immature)	1.131	0.610	-0.058	2.737	1.853	0.069	
	Age (juvenile)	1.821	0.704	0.318	3.574	2.586	0.012	*
	Age (subadult)	0.588	0.768	-1.055	2.464	0.766	0.447	
	Age (immature)*Sex (male)	1.014	0.851	-0.558	3.352	1.191	0.238	
	Age (juvenile)*Sex (male)	1.635	0.936	-0.034	4.298	1.747	0.086	
	Age (subadult)*Sex (male)	0.800	1.111	-1.231	3.879	0.720	0.475	
МСР	(Intercept)	9.678	0.370	9.572	9.788	26.129	<0.001	*
	Sex (male)	-1.180	0.550	-2.258	-0.102	-2.147	0.037	*
	Age (immature)	0.848	0.465	-0.063	1.759	1.823	0.074	
	Age (juvenile) 1.147	0.547	0.075	2.219	2.096	0.041	*	
	Age (subadult)	0.070	0.586	-1.079	1.219	0.120	0.905	
	Age (immature)*Sex (male)	0.077	0.653	-1.203	1.357	0.118	0.906	
	Age (juvenile)*Sex (male)	1.271	0.729	-0.158	2.699	1.743	0.087	
	Age (subadult)*Sex (male)	0.160	0.854	-1.513	1.834	0.187	0.852	

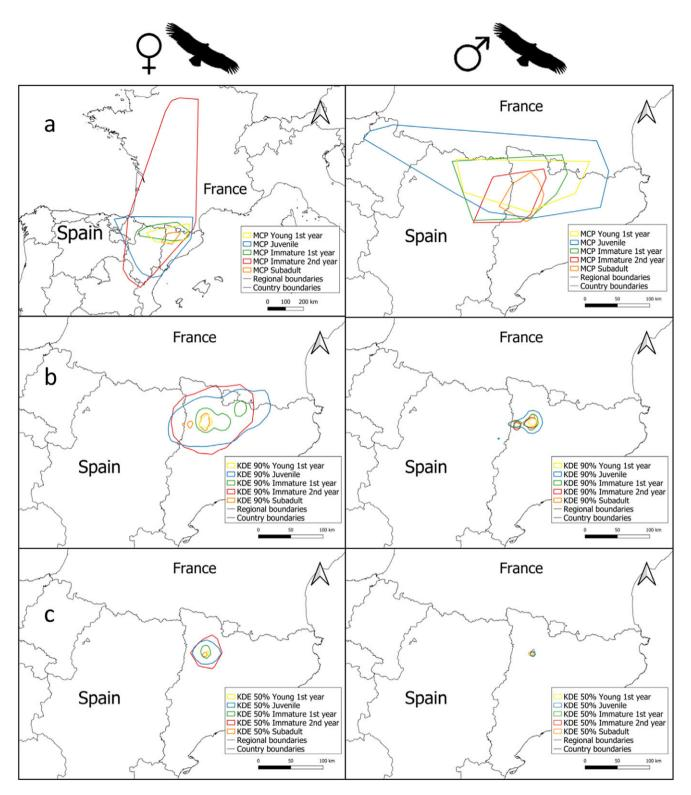


Figure 2. Example of spatial use change by age-class of two individuals (female on the left and male on the right) of Cinereous vultures *Aegypius monachus*, tagged at the nest, that reached adult age. (a) The minimum convex polygon (MCP); (b) the home range kernal density estimation (KDE 90%); (c) the core area (KDE 50%).

age. However, comparing the results between the two studies is challenging, as García-Macía et al. (2024) estimated home ranges and core areas monthly, while in the present study, we estimated them annually. Additionally, their data come from different populations with a low number of individuals (4–11 vultures),

so potential biases due to differences between each population are not ruled out (Fluhr et al. 2021; Margalida et al. 2013). Considering the MCP, the exploited areas were larger in juveniles, with the minimum area covered found in birds during their first year of life. Young first year birds showed greater inter-

Table 4. Mean daily cumulative distance travelled per day ("cum dist"), maximum displacement per day ("max displ"), maximum daily dispersal ("max dispersal"), maximum annual dispersal distance ("dispersal") by age-class, the number of Cinereous Vultures *Aegypius monachus* tracked (*n*), and the number of tracked days (days) by age-class. All data are presented as mean ± standard deviation (SD) in kilometres (km)

Age-class	п	Days	cum dist	SD	max displa	SD	max dispersal	SD	dispersal	SD
Young first year	30	6,505	22.77	32.23	8.38	15.62	41.20	140.10	118.09	178.71
Female	16	3,656	23.91	33.55	9.26	17.59	66.46	182.5	169.08	229.58
Male	14	2,849	21.30	30.40	7.24	12.55	8.78	14.62	59.82	51.67
Juvenile	44	8,387	54.89	57.44	24.48	30.62	74.98	131. 62	227.04	225.36
Female	22	3,893	58.52	60.32	27.50	32.72	102.83	152.55	248.82	226.90
Male	22	4,494	51.73	54.65	21.86	28.42	50.86	104.51	206.35	224.79
Immature	37	15,053	34.88	39.98	16.03	22.28	70.94	138.78	223.81	216.99
Female	16	6,863	34.29	43.09	16.93	26.29	77.14	142.58	297.48	260.52
Male	21	8,190	35.36	37.17	15.27	18.21	65.75	135.30	168.11	159.02
Subadult	25	5,658	33.71	38.17	15.52	22.34	83.63	157.66	189.52	225.19
Female	14	3,178	38.34	43.46	18.54	26.99	97.93	167.04	254.57	252.66
Male	11	2,480	27.79	29.02	11.64	13.35	65.30	142.71	112.65	161.45

Table 5. AICc-based model selection to assess the effects of various factors on the movements of subadult Cinereous Vultures *Aegypius monachus* in a study area in the Pyrenees (Spain). Only the best model and the second-ranked model with the null models are shown. Selected models are in bold. AICc = corrected Akaike information criterion

Model	df	AICc	ΔAIC_{c}	Wi
Cumulative distance				
Age+sex+season+age*sex +age*season	16	126,583.6	0	0.97
Age+sex+season+age*sex +age*season+sex*season	17	126,590.7	7.1	0.03
Null	5	132,728.3	6,144.7	0
Maximum displacement				
Age+sex+season+age*sex +age*season	16	133,637.4	0	0.96
Age+sex+season+age*sex +age*season+sex*season	17	133,644.0	6.6	0.04
Null	5	134,659.1	1,021.7	0
Maximum daily dispersal				
Age+sex+season+age*sex +age*season+sex*season	17	123,721.6	0	1
Age+sex+season+age*sex +age*season	16	123,733.6	12.0	0
Null	5	131,358.5	7,636.9	0
Maximum annual dispersal				
Age+sex+season	8	798.9	0	0.63
Age+ season	7	801.5	2.6	0.17
Null	3	863.4	64.5	0

sexual differences, with males exploring smaller foraging areas than females, which showed larger exploratory movements during the first year of life. This agrees with previous observations in the centre of the Iberian Peninsula (Jiménez and González 2012), and also the dispersal movements observed during the second year, which sometimes exhibited several shorter exploratory trips, consistent with our observations of the greater distances travelled and larger MCP of juvenile vultures. The same movement pattern was evident in subadults, with notable inter-sexual differences in terms of movements and home ranges, with males exhibiting smaller ranges (Tables 1 and 4, Figure 2). During the subadult stage, females exhibited the largest foraging areas. Considering that some of the individuals monitored attempted their first breeding at this age (seven of the subadults), we would expect that an attachment to a breeding territory would reduce the foraging areas in this age-class. However, although a reduction in the movements and home ranges of these individuals was observed, these differences were not significant, probably because they were only firsts and unsuccessful breeding attempts. Accordingly, these findings suggest this behaviour could be explained by foraging experience that had identified distant food patches that individuals could visit regularly and/or that exploration could have identified potentially suitable breeding sites or partners before taking up a breeding territory (Holland et al. 2017). These possibilities are supported by the significant effects of the interaction between age and sex, and the importance of season on dispersal-related estimators. These findings could explain the dispersal behaviour of vultures, particularly of females, who range over longer distances and spend more time away from the core breeding area (García-Macía et al. 2024; Margalida et al. 2016; Morant et al. 2023b; Serrano 2018). However, it is important to note that these movements do not align with the migratory patterns observed in this species in other regions (Kang et al. 2019; Ramírez et al. 2022; Reading et al. 2020), although some individuals have been observed residing in distant locations for extended periods or have finally established themselves in the Massif Central (France) or the Balearic Islands (Figure 1).

Our findings suggest that pre-adult vultures increased their foraging distances and frequency of movement to coincide with their breeding period (spring and summer) (Figure 4). This could be attributed to the greater number of daylight hours and to more suitable atmospheric conditions for soaring flight (Hiraldo and

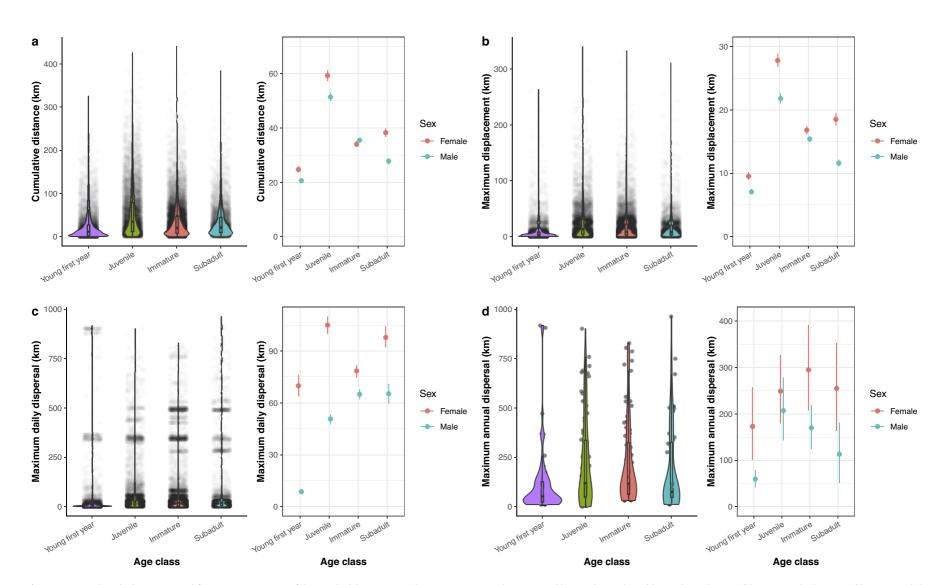


Figure 3. Data and results (mean ± 95% CI) for movement patterns of the 51 subadult Cinereous Vultures *Aegypius monachus* monitored by age-class and sex. (a) Cumulative distance; (b) maximum displacement; (c) maximum daily dispersal; (d) maximum. annual dispersal.

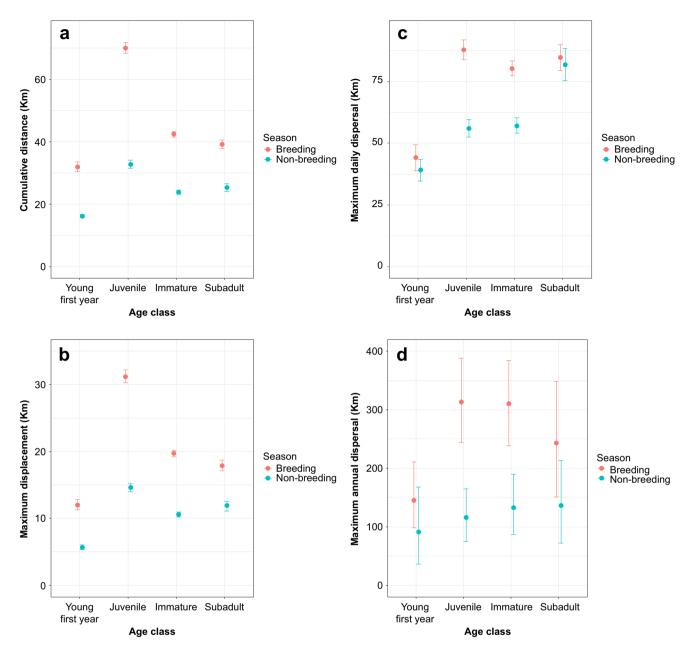


Figure 4. Data (mean ± 95% CI) of the movement patterns of the 51 subadult Cinereous Vultures *Aegypius monachus* monitored by age-class and season. (a) Cumulative distance; (b) maximum displacement; (c) maximum daily dispersal; (d) maximum annual dispersal. Season refers to the phenological period of the species; non-breeding season (September–January) and breeding season (February–August).

Donázar 1990). As in other large avian scavengers, the search for food resources (which are spatially unpredictable or widely dispersed) requires long-distance movements that are favoured by the convective thermals used for soaring flight, which are more frequent in warmer weather (Bohrer et al. 2012; García-Macía et al. 2024; Krüger et al. 2014; Mandel et al. 2008). It is important to note that the autumn and part of the winter (the non-breeding season) largely coincide with the hunting season on the Iberian Peninsula, which provides an abundance of food resources for vultures (Morant et al. 2023a). These resources are often concentrated at supplementary feeding stations, or in patches wellknown to vultures and which can be located close to their core areas (Deygout et al. 2009; Margalida et al. 2016; Monsarrat et al. 2013). In fact, non-adult Cinereous Vultures are more numerous at certain feeding sites during periods when adults are more scarce, probably to reduce intraspecific competition or to minimise the risk of starvation during the post-fledging period (Moreno-Opo et al. 2015, 2020). Their relative lack of foraging experience could favour their attachment to the predictable food resources of supplementary feeding sites (Montsarrat et al. 2013). This situation is particularly prevalent in the region occupied by the study population, where numerous supplementary feeding stations have been established for vulture conservation (Moreno-Opo and Margalida 2014; Moreno-Opo et al. 2015). Consequently, subadult vultures may be less mobile during this period of high and predictable patches of food availability

Table 6. Results of the selected linear mixed models to evaluate how the daily cumulative distance travelled, maximum displacement, maximum daily dispersal, and maximum yearly dispersal of individual immature Cinereous Vultures *Aegypius monachus* are affected by age (first year, juvenile, immature, or subadult), sex, season, and their interactions. The asterisks show statistically significant results

Model	Variables	Estimate	SE	95% CI Lower	95% Cl Upper	<i>t</i> -value	Р	
Cumulative distance	Intercept	8.228	0.143	7.947	8.509	57.426	<0.001	
	Age (immature)	2.077	0.047	1.985	2.168	44.429	<0.001	
	Age (juvenile)	2.193	0.042	2.111	2.276	52.270	<0.001	
	Age (subadult)	2.325	0.054	2.219	2.430	43.178	<0.001	
	Sex (male)	0.046	0.203	-0.361	0.453	0.225	0.823	
	Season (non–breeding)	0.255	0.036	0.184	0.325	7.108	<0.001	
	Age (immature)*Sex (male)	-0.056	0.055	-0.164	0.052	-1.011	0.312	
	Age (juvenile)*Sex (male)	-0.151	0.049	-0.248	-0.054	-3.052	0.002	
	Age (subadult)*Sex (male)	-0.459	0.067	-0.591	-0.328	-6.869	<0.001	
	Age (immature)*Season (non–breeding)	-0.782	0.043	-0.866	-0.698	-18.207	<0.001	
	Age (juvenile)*Season (non–breeding)	-1.054	0.048	-1.148	-0.960	-21.985	<0.001	
	Age (subadult)*Season (non–breeding)	-0.640	0.053	-0.744	-0.536	-12.063	<0.001	
Iaximum displacement	Intercept	7.093	0.123	7.067	7.114	57.746	<0.001	
	Sex (male)	0.050	0.172	-0.284	0.382	0.288	0.774	
	Age (immature)	2.268	0.051	2.168	2.368	44.040	<0.001	
	Age (juvenile)	2.419	0.046	2.329	2.510	52.210	<0.001	
	Age (subadult)	2.500	0.059	2.384	2.616	42.153	<0.001	
	Season (non–breeding)	0.345	0.040	0.267	0.423	8.717	<0.001	
	Age (immature)*Sex (male)	-0.125	0.061	-0.245	-0.005	-2.046	0.041	
	Age (juvenile)*Sex (male)	-0.185	0.055	-0.293	-0.078	-3.379	<0.001	
	Age (subadult)*Sex (male)	-0.553	0.074	-0.698	-0.408	-7.507	<0.001	
	Age (immature)*Season (non–breeding)	-0.875	0.047	-0.966	-0.782	-18.432	<0.001	
	Age (juvenile)*Season (non–breeding)	-1.141	0.053	-1.245	-1.037	-21.546	<0.001	
	Age (subadult)*Season (non–breeding)	-0.710	0.059	-0.825	-0.593	-12.116	<0.001	
1aximum daily dispersal	Intercept	8.143	0.211	0.401	1.228	38.527	<0.001	
	Sex (male)	-0.358	0.301	-0.947	0.232	-1.190	0.239	
	Age (immature)	2.170	0.045	1.579	2.759	48.190	<0.001	-
	Age (juvenile)	2.211	0.040	2.131	2.289	54.822	<0.001	
	Age (subadult)	2.546	0.052	2.438	2.642	48.988	<0.001	-
	Season (non–breeding)	0.221	0.037	0.148	0.294	5.992	<0.001	-
	Age (immature)*Sex (male)	0.132	0.054	0.026	0.238	2.457	0.014	
	Age (juvenile)*Sex (male)	0.171	0.048	0.077	0.265	3.580	<0.001	-
	Age (subadult)*Sex (male)	-0.412	0.065	-0.539	-0.285	-6.342	<0.001	-
	Sex (male)*season (non–breeding)	0.131	0.030	0.074	0.188	4.383	<0.001	-
	Age (immature)*Season (non–breeding)	-0.711	0.041	-0.791	-0.631	-17.196	<0.001	
	Age (juvenile)*Season (non–breeding)	-0.868	0.046	-0.958	-0.778	-18.801	<0.001	
	Age (subadult)*Season (non–breeding)	-0.465	0.051	-0.565	-0.365	-9.134	<0.001	ļ
laximum annual dispersal	Intercept	12.730	0.185	12.365	13.095	68.747	<0.001	
	Sex (male)	-0.481	0.188	-0.851	-0.111	-2.562	0.011	
	Age (immature)	-0.463	0.170	-0.798	-0.128	-2.723	0.001	
	Age (juvenile)	-0.422	0.194	-0.804	-0.039	-2.173	0.031	
	Age (subadult)	-1.070	0.188	-1.442	-0.699	-5.683	< 0.001	
	Season (non-breeding)	-1.017	0.126	-1.266	-0.768	-8.059	< 0.001	

(Deygout et al. 2009; Reading et al. 2020), which also coincide with less favourable atmospheric conditions for soaring flight and fewer daylight hours. In the case of subadult vultures, the observed increase in their movement during the spring–summer period (the breeding season) may also be influenced by breeding behaviour and interactions with and/or attraction to conspecifics in search of potential mates, vacant territories ready for occupation or the establishment of new territories by non-breeding individuals (Holland et al. 2017; Morrison and Woods 2009). The energetic requirements of reproductive individuals are also higher during breeding prompting them to explore larger foraging areas, coinciding with the seasonal higher abundance of extensive livestock (Margalida et al. 2018).

This study provides crucial insights into the spatial ecology of Cinereous Vultures on the Iberian Peninsula, enhancing our understanding of the foraging ecology of this endangered species during the pre-adult period, and identifying priority areas for conservation and management actions (Katzner and Arlettaz 2020). For example, the identification of patches visited regularly outside protected areas can allow managers and policymakers to adopt conservation measures on these more vulnerable sites. Additionally, the provided home ranges and movements, and both daily and dispersal movements, can contribute to a better design of future conservation actions for the species in this reintroduced population. This includes considerations for supplementary feeding sites, new release areas, and potential stepping stones to connect this population with other nearby populations (García-Macía et al. 2024; Serrano et al. 2020). Furthermore, these findings will enable the assessment of the influence on the species of the creation of new areas of renewable energy infrastructure on the Iberian Peninsula, such as wind or solar energy farms (Pérez-García et al. 2022; Serrano et al. 2021). In this sense, recent studies identified that food availability and conspecific presence were the main drivers of vulnerability and exposure to collision in wind farms in Iberian Griffon Vultures Gyps fulvus (Morant et al. 2024). Therefore, these data provide new possibilities for the conservation of the Cinereous Vulture in this reintroduced population and can contribute to the management and conservation of other threatened Cinereous Vulture populations and reintroduced vultures worldwide.

In conclusion, this study demonstrates the relevance of behaviour to conservation, and how the insights gained from behavioural studies can be used to address conservation challenges (Berger-Tal et al. 2011; Blumstein and Fernández-Juricic 2010; Van Overveld et al. 2020). Our findings show significant variation in spatial utilisation and movement patterns among individual reintroduced Cinereous Vultures, with notable differences according to age and sex, as well as a strong influence of season. Generally, both range size and movements increased with age, and females exhibited larger ranges and covered greater distances across most movement estimators and age-classes. However, Cinereous Vultures also displayed considerable individual variability in range sizes and movement patterns. Season also emerged as a crucial factor influencing their movement, probably due to atmospheric conditions, availability of food resources in specific predictable patches, and the interactions between conspecifics during breeding or mate-seeking by subadult vultures, which exhibited the largest range sizes and distances travelled. Future investigations should focus on unravelling the movement ecology of adult Cinereous Vultures after their establishment following reintroduction or as new breeders, in order to compare the movement patterns of pre-adult and adult age-classes to complete our understanding of the behavioural ecology of this species, focusing on the significance of supplementary feeding stations, landfill sites, and habitat utilisation.

Acknowledgements. This work was partially supported by the Junta de Comunidades de Castilla La Mancha [SBPLY-19-180501-000138] and Ministry of Science and Innovation [PID2022-142328OB-I00]. J. T. benefitted from a postdoctoral contract (POSTDOC_21_00654) from the University of Cordoba funded by the Consejería de Transformación Económica, Industria, Conocimiento y Universidades of Junta de Andalucía through the grants program "Plan Andaluz de Investigación, Desarrollo e Innovación (PAIDI 2020)". The authors would like to thank the Government of Catalonia (Department of Climate Action, Food and Rural Agenda). Association TRENCA, Foundation Catalunya-La Pedrera, and staff members from the Boumort National Hunting Reserve (RNC) for its promotion of the Reintroduction Programme for the Cinereous Vulture in the Catalan pre-Pyrenees (Sierra Boumort and Alinyà). The "Obra Social La Caixa" (via agreement with the Government of Catalonia), "Red Eléctrica de España" the Ministry for the Ecological Transition and the Demographic Challenge partially funded the project. The authors would also like to thank the Spanish autonomous regions of Extremadura, Catalonia, Andalusia, Madrid, Castilla-La Mancha, Valencia, Murcia, and Asturias. The Spanish Ministry of the Environment (MITERD) and TRAGSATEC provided technical support during the tagging with GPS and VHF transmitters. Thanks go also to the Catalonia Rural Agents, especially the "Grup Especial de Verins i Antifurtivisme (GEVA)", the "Grup de Suport de Muntanya (GSM)", and the "Unitat RPAS del Grup de Suport Aeri". Special thanks go to the GREFA Veterinary, Rehabilitation, Rescue, Captive Breeding, Conservation, Informatics, and Communication Departments.

Supplementary material. The supplementary material for this article can be found at http://doi.org/10.1017/S0959270924000108.

References

- Alarcón P.A. and Lambertucci S.A. (2018). A three-decade review of telemetry studies on vultures and condors. *Movement Ecology* **6**, 13.
- Álvarez M., Gálvez M., Millet A., Marco X., Alvarez E., Rafa M. et al. (2011). "Vulturnet" conectividad de las poblaciones de buitre negro europeas: el programa de rentroducción del buitre negro en Cataluña. In Zuberogoitia I. and Martínez J.E. (eds), *Ecología y Conservación de las Rapaces Forestales Europeas*. Bilbao: Provincial Council of Biscay, pp. 356–361.
- Arrondo E., García-Alfonso M., Blas J., Cortes-Avizanda A., De la Riva M., Devault T. L. et al. (2021). Use of avian GPS tracking to mitigate human fatalities from bird strikes caused by large soaring birds. *Journal of Applied Ecology* 58, 1411–1420.
- Berger-Tal O., Polak T., Oron A., Lubin Y., Kotler B.P. and Saltz D. (2011). Integrating animal behavior and conservation biology: a conceptual framework. *Behavioral Ecology* 22, 236–239.
- Blumstein D.T. and Fernandez-Juricic E. (2010). A Primer of Conservation Behavior. Sunderland, MA: Sinauer Associates Inc. Publishers.
- Bohrer G., Brandes D., Mandel J.T., Bildstein K.L., Miller T.A., Lanzone M. et al. (2012). Estimating updraft velocity components over large spatial scales: contrasting migration strategies of golden eagles and turkey vultures. *Ecology Letters* 15, 96–103.
- Bridge E.S., Thorup K., Bowlin M.S., Chilson P.B., Diehl R.H., Fléron R.W. et al. (2011). Technology on the move: recent and forthcoming innovations for tracking migratory birds. *BioScience* 61, 689–698.
- Burnham K. and Anderson D.R. (2002). Model Selection and Multimodel Inference – A Practical Information-Theoretic Approach. New York: Springer Publishing.
- Carrete M. and Donázar J.A. (2005). Application of central-place foraging theory shows the importance of Mediterranean dehesas for the conservation of the cinereous vulture, *Aegypius monachus*. *Biological Conservation* 126, 582–590.
- Cerecedo-Iglesias C., Bartumeus F., Cortés-Avizanda A., Pretus J.L., Hernández-Matías A. and Real J. (2023). Resource predictability modulates

spatial-use networks in an endangered scavenger species. *Movement Ecology* **11**, 22.

- Clark W.S. (2004). Wave moult of the primaries in accipitrid raptors, and its use in ageing immatures. In Chancellor R.D. and Meyburg B.-U. (eds), *Raptors Worldwide: Proceedings of the V World Conference on Birds of Prey.* Berlin: World Working Group on Birds of Prey, pp. 795–804.
- Cooke S.J., Hinch S.G., Wikelski M., Andrews R.D., Kuchel L.J., Wolcott T.G. et al. (2004). Biotelemetry: a mechanistic approach to ecology. *Trends in Ecology & Evolution* **19**, 334–343.
- De la Puente J. and Elorriaga J. (2012). Primary moult and its application to ageing in the black vulture *Aegypius monachus*. In Dobado P.M. and Arenas R. (eds), *The Black Vulture: Status, Conservation and Studies*. Córdoba: Ministry of the Environment, Junta de Andalucía, pp. 259–269.
- Del Moral J.C. (ed.). (2019). El Buitre Negro en España, Población Reproductora en 2017 y Método de Censo. Madrid: SEO/BirdLife.
- Delepoulle E., Plana G. and García-Ferré D. (2017). Censo de la población del buitre negro en Cataluña en 2017. In Del Moral J.C. (ed.), *El Buitre Negro en España, Población Reproductora en 2017 y Método de Censo*. Madrid: SEO/ BirdLife, pp. 48–51.
- Delgado-Gonzalez A., Cortés-Avizanda A., Serrano D., Arrondo E., Duriez O., Margalida A. et al. (2022). Apex scavengers from different European populations converge at threatened savannah landscapes. *Scientific Reports* 12, 2500.
- Deygout C., Gault A., Sarrazin F. and Bessa-Gomes C. (2009). Modeling the impact of feeding stations on vulture scavenging service efficiency. *Ecological Modelling* 220, 1826–1835.
- Donázar J.A., Margalida A., Carrete M. and Sánchez-Zapata J.A. (2009). Too sanitary for vultures. *Science* **326**, 664.
- Fluhr J., Benhamou S., Peyrusque D. and Duriez O. (2021). Space use and time budget in two populations of Griffon Vultures in contrasting landscapes. *The Journal of Raptor Research* 55, 425–437.
- Fozzi I., Brogi R., Cavazza S., Chirichella R., De Rosa D., Aresu M. et al. (2023). Insights on the best release strategy from post-release movements and mortality patterns in an avian scavenger. *iScience* 26, 106699.
- García V., Iglesias-Lebrija J.J. and Moreno-Opo R. (2021). Null effects of the Garcelon harnessing method and transmitter type on soaring raptors. *Ibis* **163**, 899–912.
- García-Jiménez R., Pérez-García J.M. and Margalida A. (2018). Drivers of daily movement patterns affecting an endangered vulture flight activity. *BMC Ecology* 18, 1–15.
- García-Macía J., Álvarez E., Galán M., Iglesias-Lebrija J.J., Gálvez M., Plana G. et al. (2024). Age, season and sex influence juvenile dispersal in the Iberian cinereous vultures (*Aegypius monachus*). Journal of Ornithology 165, 325–335.
- Gavashelishvili A., McGrady M., Ghasabian M. and Bildstein K.L. (2012). Movements and habitat use by immature Cinereous Vultures (*Aegypius monachus*) from the Caucasus. *Bird Study* **59**, 449–462.
- González L.M., Oria J., Margalida A., Sánchez R., Prada L., Caldera J. et al. (2006). Effective natal dispersal and age of maturity in the threatened Spanish Imperial Eagle *Aquila adalberti*: Conservation implications. *Bird Study* 53, 285–293.
- Grande J.M., Serrano D., Tavecchia G., Carrete M., Ceballos O., Díaz-Delgado R. et al. (2009). Survival in a long-lived territorial migrant: effects of life-history traits and ecological conditions in wintering and breeding areas. *Oikos* **118**, 580–590.
- Guido J.M., Cecchetto N.R., Plaza P.I., Donázar J.A. and Lambertucci S.A. (2023). The influence of age, sex and season on Andean condor ranging behavior during the immature stage. *Animals* 13, 1234.
- Hernández M. and Margalida A. (2008). Pesticide abuse in Europe: effects on the Cinereous vulture (*Aegypius monachus*) population in Spain. *Ecotoxicology* 17, 264–272.
- Herrero-Villar M., Delepoulle É., Suárez-Regalado L., Solano-Manrique C., Juan-Sallés C., Iglesias-Lebrija J.J. et al. (2021). First diclofenac intoxication in a wild avian scavenger in Europe. *Science of the Total Environment* 782, 146890.
- Hiraldo F. and Donázar J.A. (1990). Foraging time in the Cinereous Vulture (*Aegypius monachus*): seasonal and local variations and influence of weather. *Bird Study* **37**, 128–132.

- Holland A.E., Byrne M.E., Bryan A.L., DeVault T.L., Rhodes O.E. and Beasley J. C. (2017). Fine-scale assessment of home ranges and activity patterns for resident black vultures (*Coragyps atratus*) and turkey vultures (*Cathartes aura*). *PLOS ONE* 12, e0179819.
- Iglesias-Lebrija J.J., Peragón I., Galán M. and Álvarez E. (2015). Seguimiento telemétrico (GPS) de tres generaciones de milanos reales (*Milvus milvus*) en el noroeste de la Comunidad de Madrid. El papel de nuevas técnicas de recuperación aplicadas a fauna salvaje. *Chronica Naturae* **5**, 35–44.
- Jiménez J. and González L.M. (2012). Patrones de movimiento y uso del espacio en la dispersión juvenil del buitre negro (*Aegypius monachus*). Ecología 24, 73–93.
- Jouventin P. and Weimerskirch H. (1990). Satellite tracking of wandering albatrosses. Nature 343, 746–748.
- Jung K., Kim Y., Lee H. and Kim J.T. (2009). Aspergillus fumigatus infection in two wild Eurasian black vultures (Aegypius monachus Linnaeus) with carbofuran insecticide poisoning: a case report. Veterinary Journal 179, 307–312.
- Kang J.H., Hyun B.R., Kim I.K., Lee H., Lee J.K., Hwang H.S. et al. (2019). Movement and home range of cinereous vulture *Aegypius monachus* during the wintering and summering periods in East Asia. *Turkish Journal of Zoology* 43, 305–313.
- Katzner T.E. and Arlettaz R. (2020). Evaluating contributions of recent trackingbased animal movement ecology to conservation management. *Frontiers in Ecology and Evolution* 7, 519.
- Krüger S., Reid T. and Amar A. (2014). Differential range use between age classes of Southern African Bearded Vultures *Gypaetus barbatus*. PLOS ONE 9, e114920.
- Mandel J.T., Bildstein K.L., Bohrer G. and Winkler D.W. (2008). Movement ecology of migration in turkey vultures. *Proceedings of the National Academy* of Sciences – PNAS 105, 19102–19107.
- Margalida A., Carrete M., Hegglin D., Serrano D., Arenas R. and Donázar J.A. (2013). Uneven large-scale movement patterns in wild and reintroduced preadult bearded vultures: conservation implications. *PLOS ONE* 8, e65857.
- Margalida A., García D., Bertran J. and Heredia R. (2003). Breeding biology and success of the Bearded Vulture (*Gypaetus barbatus*) in the eastern Pyrenees. *Ibis* 145, 244–252.
- Margalida A., Jiménez J., Martínez J.M., Sesé J.A., Llamas A., García D. et al. (2020). An assessment of population size and demographic drivers of the Bearded Vulture using integrated population models. *Ecological Monographs* 90, e01414.
- Margalida A., Oliva-Vidal P., Llamas A. and Colomer M.A. (2018). Bioinspired models for assessing the importance of transboundaring management and transhumance in the conservation of avian scavengers. *Biological Conservation* 228, 321–330.
- Margalida A., Pérez-García J.M., Afonso I. and Moreno-Opo R. (2016). Spatial and temporal movements in Pyrenean bearded vultures (*Gypaetus barbatus*): Integrating movement ecology into conservation practice. *Scientific Reports* 6, 35746.
- McClure C.J., Westrip J.R., Johnson J.A., Schulwitz S.E., Virani M.Z., Davies R. et al. (2018). State of the world's raptors: Distributions, threats, and conservation recommendations. *Biological Conservation* **227**, 390–402.
- Monsarrat S., Benhamou S., Sarrazin F., Bessa-Gomes C., Bouten W. and Duriez O. (2013). How predictability of feeding patches affects home range and foraging habitat selection in avian social scavengers? *PLOS ONE* 8, e53077.
- Morant J., Arrondo E., Cortés-Avizanda A., Moleón M., Donázar J.A., Sánchez-Zapata J.A. et al. (2023a). Large-scale quantification and correlates of ungulate carrion production in the Anthropocene. *Ecosystems* 26, 383–396.
- Morant J., Arrondo E., Sánchez-Zapata J.A., Donázar J.A., Cortés-Avizanda A., De La Riva M. et al. (2023b). Large-scale movement patterns in a social vulture are influenced by seasonality, sex, and breeding region. *Ecology and Evolution* **13**, e9817.
- Morant J., Arrondo E., Sánchez-Zapata J.A., Donázar J.A., Margalida A., Carrete M. et al. (2024). Fine-scale collision risk mapping and validation with longterm mortality data reveal current and future wind energy development impact on sensitive species. *Environmental Impact Assessment Review* 104, 107399.
- Moreno-Opo R., Fernández-Olalla M., Margalida A. Arredondo A. and Guil F. (2012). Effect of methodological and ecological approaches on results of habitat selection of a long-lived vulture. *PLOS ONE* 7, e33469.

- Moreno-Opo R. and Margalida A. (2014). Conservation of the Cinereous Vulture Aegypius monachus in Spain (1966–2011): a bibliometric review of threats, research and adaptive management. Bird Conservation International 24, 178–191.
- Moreno-Opo R., Trujillano A. and Margalida A. (2015). Optimization of supplementary feeding programs for European vultures depends on environmental and management factors. *Ecosphere* **6**, 1–15.
- Moreno-Opo R., Trujillano A. and Margalida A. (2020). Larger size and older age confer competitive advantage: dominance hierarchy within European vulture guild. *Scientific Reports* 10, 2430.
- Morrison J.L. and Wood P.B. (2009). Broadening our approaches to studying dispersal in raptors. *Journal of Raptor Research* 43, 81–89.
- Nathan R., Getz W.M., Revilla E., Holyoak M., Kadmon R., Saltz D. et al. (2008). A movement ecology paradigm for unifying organismal movement research. *Proceedings of the National Academy of Sciences – PNAS* 105, 19052–19059.
- Oliva-Vidal P., Martínez J.M., Sánchez-Barbudo I.S., Camarero P.R., Colomer M.À., Margalida A. et al. (2022a). Second-generation anticoagulant rodenticides in the blood of obligate and facultative European avian scavengers. *Environmental Pollution* **315**, 120385.
- Oliva-Vidal P., Sebastián-González E. and Margalida A. (2022b). Scavenging in changing environments: woody encroachment shapes rural scavenger assemblages in Europe. *Oikos* **12**. e09310.
- Pérez-García J.M., Morant J., Arrondo E., Sebastián-González E., Lambertucci S. A., Santangeli A. et al. (2022). Priority areas for conservation alone are not a good proxy for predicting the impact of renewable energy expansion. *Proceedings of the National Academy of Sciences – PNAS* **119**, e2204505119.
- R Core Team (2020). R: A Language and Environment for Statistical Computing. Vienna: R Foundation for Statistical Computing. https://www.R-project.org/.
- Ramírez J., Elorriaga J. and de la Cruz A. (2022). Cinereous Vulture Aegypius monachus movements between Europe and Africa show a pattern across the Strait of Gibraltar. Ostrich 93, 151–156.
- Reading R.P., Azua J., Garrett T., Kenny D., Lee H., Paek W.K. et al. (2020). Differential movement of adult and juvenile Cinereous Vultures (*Aegypius monachus*) (Accipitriformes: Accipitridae) in Northeast Asia. *Journal of Asia-Pacific Biodiversity* 13, 156–161.

- Rivers J.W., Johnson J.M., Haig S.M., Schwarz C.J., Burnett L.J., Brandt J. et al. (2014). An analysis of monthly home range size in the critically endangered California Condor *Gymnogyps californianus*. Bird Conservation International 24, 492–504.
- Rousteau T., Duriez O., Pradel R., Sarrazin F., David T., Herniquet S. et al. (2022). High long-term survival and asymmetric movements in a reintroduced metapopulation of Cinereous vultures. *Ecosphere* 13, e03862.
- Safford R., Andevski J., Botha A., Bowden C.G., Crockford N., Garbett, R. et al. (2019). Vulture conservation: the case for urgent action. *Bird Conservation International* 29, 1–9.
- Serrano D. (2018). Dispersal in raptors. In Sarasola J.H., Grande J.M. and Negro J.J. (eds), *Birds of Prey: Biology and Conservation in the XXI Century*. Cham: Springer, pp. 95–121.
- Serrano D., Cortés-Avizanda A., Zuberogoitia I., Blanco G., Benítez J.R., Ponchon C. et al. (2021). Phenotypic and environmental correlates of natal dispersal in a long-lived territorial vulture. *Scientific Reports* 11, 5424.
- Serrano D., Margalida A., Pérez-García J.M., Juste J., Traba J., Valera F. et al. (2020). Renewables in Spain threaten biodiversity. *Science* **370**, 1282–1283.
- Serrano D. and Tella J.L. (2003). Dispersal within a spatially structured population of lesser kestrels: the role of spatial isolation and conspecific attraction. *Journal of Animal Ecology* 72, 400–410.
- Van Overveld T., Blanco G., Moleón M., Margalida A., Sánchez-Zapata J.A., de la Riva M. et al. (2020). Integrating vulture social behavior into conservation practice. *The Condor* 122, 1–20.
- Vasilakis D.P., Whitfield D.P., Schindler S., Poirazidis K.S. and Kati V. (2016). Reconciling endangered species conservation with wind farm development: Cinereous vultures (*Aegypius monachus*) in south-eastern Europe. *Biological Conservation* **196**, 10–17.
- Whitfield D.P., Fielding A.H., Anderson D., Benn S., Dennis R., Grant J. et al. (2022). Age of first territory settlement of Golden Eagles *Aquila chrysaetos* in a variable competitive landscape. *Frontiers in Ecology and Evolution* **10**, 743598.
- Wink M., Sauer-Gürth H., Martinez F., Doval G., Blanco G. and Hatzofe O. (1998). The use of (GACA)₄ PCR to sex Old World vultures (Aves: Accipitridae). *Molecular Ecology* 7, 779–782.