

JN RAPIDS



Görtler-number-based scaling of boundary-layer transition on rotating cones in axial inflow

Sumit Tambe^{1,2},[†], Kentaro Kato³ and Zahir Hussain⁴

¹Aerospace Engineering, Indian Institute of Science, Bangalore, 560012, India

²Aerospace Engineering, Delft University of Technology, 2629HS Delft, The Netherlands

³Department of Mechanical Systems Engineering, Shinshu University, 4-17-1, Wakasato, Nagano, 380-8553, Japan

⁴Aerospace Engineering, School of Engineering, University of Leicester, University Road, Leicester LE1 7RH, UK

(Received 11 November 2023; revised 23 March 2024; accepted 8 April 2024)

This paper reports on the efficacy of the Görtler number in scaling the laminar-turbulent boundary-layer transition on rotating cones facing axial inflow. Depending on the half-cone angle ψ and axial flow strength, the competing centrifugal and cross-flow instabilities dominate the transition. Traditionally, the flow is evaluated by using two parameters: the local meridional Reynolds number Re_l comparing the inertial versus viscous effects and the local rotational speed ratio *S* accounting for the boundary-layer skew. We focus on the centrifugal effects, and evaluate the flow fields and reported transition points using Görtler number based on the azimuthal momentum thickness of the similarity solution and local cone radius. The results show that Görtler number alone dominates the late stages of transition (maximum amplification and turbulence onset phases) for a wide range of investigated *S* and half-cone angle $(15^\circ \le \psi \le 50^\circ)$, although the early stage (critical phase) seems to be not determined by the Görtler number alone on the broader cones ($\psi = 30^\circ$ and 50°) where the primary cross-flow instability dominates the flow. Overall, this indicates that the centrifugal effects play an important role in the boundary-layer transition on rotating cones in axial inflow.

Key words: boundary layer stability, transition to turbulence, absolute/convective instability

1. Introduction

Rotating cones in axial inflow are one of the simplified models for probing the transition phenomena in three-dimensional boundary layers developed on aero-engine-nose-cones,

†Email address for correspondence: sumittambe@iisc.ac.in

© The Author(s), 2024. Published by Cambridge University Press. This is an Open Access article, distributed under the terms of the Creative Commons Attribution licence (http://creativecommons.org/licenses/by/4.0), which permits unrestricted re-use, distribution and reproduction, provided the original article is properly cited.

launch vehicle tips, turbo-machinery rotors, etc. Generally, the rotation destabilises the boundary layer on a rotating cone such that the disturbances grow to form coherent vortex structures close to the cone surface. In the presence of the meridional velocity component, the instability-induced vortices align in a spiral vortex pattern around the cone surface (Kobayashi & Izumi 1983). As the azimuthal wall velocity increases with the radius, the spiral vortices grow and eventually set on the turbulence (Kohama 1984*a*). In practice, this transition phenomena, i.e. the spiral vortex growth and the turbulence onset, affect the performance of an engineering system – by altering the momentum distribution near the wall, affecting the local skin friction and heat transfer.

The cone rotation destabilises the boundary layer through two types of primary instabilities: centrifugal and cross-flow instabilities. The centrifugal instability relates to the balance between the centripetal force and the radial pressure gradient – inducing counter-rotating vortices on rotating cylinders (Taylor 1923; Hollerbach, Lueptow & Serre 2023), concave walls (Görtler 1954) and rotating cones with relatively small half-apex angle $\psi \leq 30^{\circ}$ (Kobayashi, Kohama & Kurosawa 1983) in still fluid (Hussain, Stephen & Garrett 2012; Hussain, Garrett & Stephen 2014) and in axial flow (Hussain *et al.* 2016; Song & Dong 2023; Song, Dong & Zhao 2023). The cross-flow instability arises from the inflectional meridional velocity profile – inducing co-rotating vortices, which have been investigated on rotating disks (Smith 1947; Gregory, Stuart & Walker 1955; Lingwood 1995), on smooth rotating broad cones $\psi \gtrsim 30^{\circ}$ (Kobayashi & Izumi 1983) within still fluid (Garrett, Hussain & Stephen 2009), axial flow (Garrett, Hussain & Stephen 2010) and, more recently, on rough rotating cones (Al-Malki, Fildes & Hussain 2022), as well as on swept wings (Kohama 2000).

Generally, a rotating-cone boundary layer undergoes transitions through three distinctly observable phases along the cone: (1) the critical phase where the instability-induced spiral vortices begin their growth, (2) the maximum amplification phase where the spiral vortex amplification peaks, where the vortices rapidly enhance mixing of the outer and inner flow, and (3) the turbulence onset phase where the velocity fluctuation spectra start resembling a general turbulence spectrum (Kobayashi *et al.* 1983; Kohama 1984*b*). The present article refers to these phases as transition points in geometric or flow-parameter spaces. In the transition region from the critical to turbulence onset, the instability-induced spiral vortices alter the thermal footprint and velocity distribution of the cone boundary layer. These effects are measurable and useful in identifying the phases of boundary-layer transition on rotating cones, as reported in the previous literature (Kobayashi *et al.* 1983, 1987; Kato *et al.* 2021; Tambe *et al.* 2021).

On a cone/disk rotating in still fluid, transition has been evaluated by a single parameter such as rotational Reynolds number based on the local radius and wall velocity (Kobayashi & Izumi 1983; Lingwood 1995, 1996; Garrett *et al.* 2009; Hussain *et al.* 2014). Recently, Kato *et al.* (2021) suggested another parameter, Görtler number *G*, and experimentally showed that thickening of the boundary layer due to transition can be scaled by Görtler number rather than the Reynolds number on a $\psi = 30^{\circ}$ cone.

When the cone is rotating in axial inflow, however, both cone rotation and axial inflow are two independent control parameters. Therefore, Kobayashi *et al.* (1983), Kobayashi *et al.* (1987) identified two flow parameters for scaling the boundary-layer transition on rotating cones in axial inflow: (1) the local rotational speed ratio $S = r^* \Omega^* / U_e^*$ which accounts for the boundary-layer skew, and (2) the local Reynolds number $Re_l = l^* U_e^* / v^*$ comparing the inertial vs viscous effects. Here, asterisk denotes dimensional variables; as schematically shown in figure 1, $r^* = l^* \sin \psi$ is the local cone radius, l^* is the local meridional length from the cone apex, Ω^* is the angular velocity of the cone, U_e^* is the

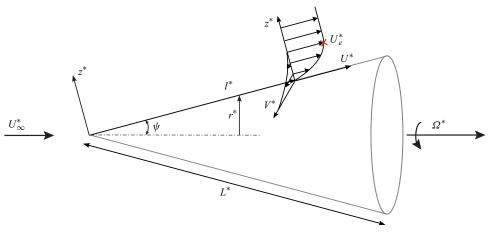


Figure 1. Schematic of a rotating cone in axial inflow.

meridional component of the boundary-layer edge velocity, ν^* is the kinematic viscosity, U^*_{∞} is the free-stream velocity, L^* is the total meridional length of a cone, and U^* , V^* are the meridional and azimuthal velocity components.

The present article reports the efficacy of Görtler-number-based scaling of the boundary-layer transition on rotating cones in axial inflow, which reduces the two-parameter scaling (Re_l -S) down to a single parameter G. Section 2 describes the Görtler number and the basic flow formulation as functions of the local rotational speed ratio S, which inversely represents the axial inflow strength. Section 3 describes the experiments, in which the flow data were obtained. Section 4 presents the measured flow data and reported transition points along conventional Re_l -S scale as well as along Görtler-number scale. Section 5 concludes the article.

2. Görtler number and the basic flow formulation

Görtler (1954) showed that due to the centrifugal effects, a boundary layer on a concave wall becomes unstable and its instability induces counter-rotating vortices – also known as Görtler vortices. Furthermore, the vortices form at a constant Görtler number – which is a product of two non-dimensional parameters: Reynolds number comparing the inertial vs viscous effects and a curvature term ϵ_c accounting for the wall-normal extent of the viscous effects, e.g. boundary-layer thickness compared with the radius of wall curvature (Taylor 1923; Görtler 1954; Sarie 1994).

On a rotating cone, the centrifugal effects exist because the viscous flow on the cone wall follows the curved motion of the rotating-cone surface. The curved flow within the boundary layer affects its instability behaviour which can be evaluated by Görtler number *G* formulated with the azimuthal-momentum-based Reynolds number $Re_{\delta^*} = r^* \Omega^* \delta^* / \nu^*$ and the curvature term $\epsilon_c = \sqrt{\delta^* / r^*}$:

$$G = Re_{\delta^*} \epsilon_c = \frac{r^* \Omega^* \delta^*}{\nu^*} \sqrt{\frac{\delta^*}{r^*}} = \sqrt{\delta^3 r} = \sqrt{\delta^3 l \sin \psi}.$$
 (2.1)

Here, Ω^* is the angular velocity and the azimuthal momentum thickness

$$\delta^* = \int_0^\infty V(1 - V) \, \mathrm{d}z^*. \tag{2.2}$$

987 R3-3

Here, V is the azimuthal velocity normalised by the local wall velocity $r^*\Omega^*$, z^* is the wall-normal coordinate, $\delta = \delta^* / \delta_v^*$ is the azimuthal momentum thickness normalised by the length scale $\delta_v^* = \sqrt{v^*/\Omega^*}$, $r = r^*/\delta_v^*$ and $l = l^*/\delta_v^*$. Since the strongest curvature appears at the rotating cone surface, the local cone radius r^* is chosen as the radius of curvature in ϵ_c ; and as the rotation adds momentum in the azimuthal direction, the azimuthal momentum thickness δ^* accounts for the wall-normal extent of viscous effects in ϵ_c .

For a fixed non-dimensional radius r, Görtler number only depends on the non-dimensional azimuthal momentum thickness δ in (2.1). In the present work, we used the basic flow to compute δ , assuming that the instability-induced distortion of the mean flow remains small until the maximum amplification phase, which will be validated through figures 4 and 5 in §4. In the rest of this section, we describe the basic flow formulation and the effect of axial flow (or *S*) on δ , which consequently affects the local Görtler number *G* for a given *r*.

The basic flow is computed using the formulation given in § 2.3 of Hussain (2010), which is based on the formulation by Koh & Price (1967). Following the Mangler transformation, Hussain used a stream-function-based similarity type transformation to obtain the governing equations in the non-dimensional form (Hussain 2010). The stream function

$$\Psi = \left(\frac{m+3}{2s^{1/2}}\sin\psi\right)^{-1/2} f(s,\eta_1) \implies U^* = U_e^* \frac{\partial f(s,\eta_1)}{\partial \eta_1} \quad \text{and} \quad V^* = r^* \Omega^*(g(s,\eta_1)+1).$$
(2.3*a*,*b*)

Here,

$$s = S^{2} = \left(\frac{r^{*}\Omega^{*}}{U_{e}^{*}}\right)^{2}, \quad \eta_{1} = \eta \left(\frac{m+3}{2s^{1/2}}\sin\psi\right)^{1/2}, \quad (2.4a,b)$$

 η is the scaled wall-normal coordinate z^*/δ_v^* , *m* is the exponent in the potential flow solution over a cone $U_e^* = C^* l^{*m}$, where C^* is a constant; for $\psi = 15^\circ$, 30° , and 50° , m = 0.0396, 0.117 and 0.3, respectively (Hussain 2010). The governing partial differential equations of the basic flow are as follows:

$$f''' + ff'' + \frac{2m}{m+3}(1 - f'^2) + \frac{2s}{m+3}\left[(g+1)^2 + 2(1-m)\left(f''\frac{\partial f}{\partial s} - f'\frac{\partial f'}{\partial s}\right)\right] = 0,$$
(2.5)

$$g'' + fg' - \frac{4}{m+3}f'(g+1) + \frac{4(1-m)s}{m+3}\left(g'\frac{\partial f}{\partial s} - f'\frac{\partial g}{\partial s}\right) = 0.$$
 (2.6)

Here, ' denotes the $\partial/\partial \eta_1$. The boundary conditions are

$$f = 0, f' = 0, g = 0, \text{ on } \eta_1 = 0; \text{ and } f' \to 1, g \to -1, \text{ as } \eta_1 \to \infty.$$
 (2.7*a*,*b*)

A commercial routine NAG D03PEF is used to obtain the basic flow solution. Hussain *et al.* (2016) have used this basic flow to successfully predict the trend of the critical Reynolds number for the instability onset on a rotating slender cone ($\psi = 15^{\circ}$) in axial inflow – agreeing with the experimental results (Kobayashi *et al.* 1983; Tambe *et al.* 2021), also shown in figure 6(*a*).

Figure 2 shows the computed velocity profiles of the basic flow for three different half-cone angles $\psi = 15^{\circ}$, 30° and 50° . When the axial inflow is dominant over the rotation (e.g. figure 2a at S = 0.32), the momentum is distributed in both azimuthal

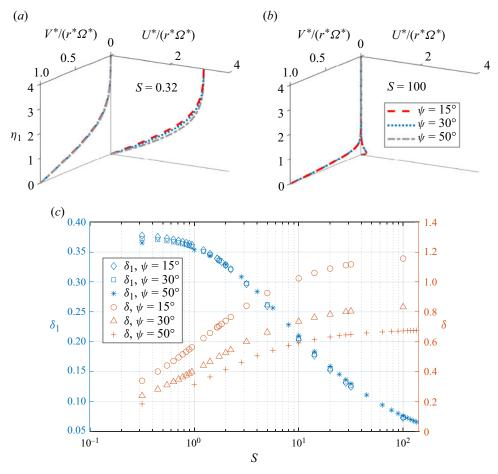


Figure 2. Three-dimensional boundary-layer profiles on rotating cones ($\psi = 15^\circ$, 30° and 50°) with examples of (a) strong axial inflow S = 0.32 and (b) strong rotation S = 100. (c) Variation of the azimuthal momentum thickness with the local rotational speed ratio S. Here δ_1 is the momentum thickness in the transformed wall-normal coordinate η_1 ; δ is the momentum thickness in the scaled wall-normal coordinate $\eta = z^*/\delta_0^*$.

and meridional directions. However, when the rotation is dominant (e.g. figure 2b at S = 100), most of the momentum is distributed in the azimuthal direction. Furthermore, the meridional velocity takes the inflectional form, owing to the increased meridional pressure gradient caused by the strong rotation.

Owing to the transformation (2.3a,b), the basic flow profiles for different half-cone angles ψ closely follow each other, especially in the azimuthal direction, see figures 2(a)and 2(b). Consequently, their azimuthal momentum thickness δ_1 (in η_1 coordinates) follows a common trend with respect to the local rotational speed ratio *S*, see figure 2(c). This shows that varying axial inflow influences the wall-normal distribution of the azimuthal momentum. When transformed back onto the physical coordinates η , azimuthal momentum thickness δ increases with *S* and decreases with the half-cone angle ψ . Thus, at a fixed non-dimensional radius *r*, increasing axial inflow strength or reducing *S* will lower the local Görtler number *G*, weakening the centrifugal effects. This shows that the Görtler number formulation in (2.1) accounts for the axial flow strength (inverse of local rotational speed ratio *S*) through δ .

3. Methodology

The efficacy of Görtler-number-based scaling for boundary-layer transition on rotating cones is assessed by using surface temperature fluctuations and the velocity fields obtained as described in Tambe (2022) and by evaluating the Görtler numbers for the transition points reported along the two-parameter Re_l –S space in the literature. Parts of the raw data have been used to estimate the transition points reported by Tambe *et al.* (2021, 2023).

The experiments were performed at a low-speed open jet wind tunnel (named *W*-tunnel) at Aerospace Engineering, Delft University of Technology. The cones, made of polyoxymethylene (POM), were rotated in an axial inflow with the free-stream velocity $U_{\infty}^* = 0.7-10.7 \text{ m s}^{-1}$ and typical turbulence level below $0.01U_{\infty}^*$. Infrared thermography (IRT) is performed at a frequency of 200 Hz using an infrared camera FLIR (CEDIP) SC7300 Titanium to detect the thermal footprints of the instability-induced features, as described in Tambe *et al.* (2019, 2021). Moreover, the meridional velocity field is measured with two-component particle image velocimetry (PIV) at a frequency of 2000 Hz, using a high-speed camera Photron Fastcam SA-1 and a high-speed laser Nd:YAG Quantronix Darwin Duo 527-80-M. The flow is seeded with smoke particles having a mean diameter of approximately 1 μ m. Two-component velocity vector fields (with the vector pitch of approximately 2.6 × 10⁻⁴ m) are obtained using a commercial software DaVis 8.4.0.

Cones with different half-cone angles $\psi = 15^{\circ}$, 30° and 50° are rotated at various rotational speeds (0–13 500 r.p.m.) to obtain different combinations of the operating conditions, i.e. $S_b = L^* \sin \psi \Omega^* / U_{\infty}^*$ and inflow Reynolds number $Re_L = L^* U_{\infty}^* / \nu^*$. As δ varies with *S* (figure 2*c*), the measurement uncertainties of *S* and l^* (±0.06*S* and ±0.02*l**, respectively) cause uncertainty in Görtler number (using (2.1)) of approximately ±0.1G.

4. Results and discussions

During the boundary-layer transition on a rotating cone in axial inflow, the growing spiral vortices increase the surface temperature fluctuations, which is detected using IRT (Tambe et al. 2019, 2021). Figure 3(a) shows the r.m.s. of surface temperature fluctuations along a cone with the half-cone angle $\psi = 15^{\circ}$ at different operating conditions, i.e. different combinations of base rotational speed ratio S_b and inflow Reynolds number Re_L . The temperature fluctuations are in terms of the normalised pixel intensity $I'_{rms}/I'_{rms max}$. Critical and maximum amplification phases of the spiral vortex growth are identified for all profiles; examples are marked in figure 3(a). Here, the critical points are the intersection points (marked by squares) of the baseline noise level and the least-square linear fit through the rising $I'_{rms}/I'_{rms,max}$, which represents the rapid growth of the spiral vortices. Further downstream, the growth saturates at the $I'_{rms,max}$ peak (the maximum amplification phase marked by the arrows), and, subsequently, the flow becomes turbulent (the turbulence onset phase) (Tambe et al. 2021, 2023). When the inflow Reynolds number Re_L is increased at a fixed Ω^* (consequently, S_b is decreased), the spiral vortex growth shifts downstream on the cone – showing that the scaled meridional length l^*/δ_v^* does not scale the spiral vortex growth. In contrast, figure 3(b) shows that, on the Görtler number scale, the temperature fluctuation profiles associated with the spiral vortex growth overlap with each other. This confirms that Görtler number is an appropriate parameter for scaling the spiral vortex growth region on a rotating cone in axial inflow.

The amplified spiral vortices begin to interact with the outer flow and enhance mixing; the enhanced mixing starts to increase the boundary layer thickness. For example, figures 4(a) and 4(b), show the mean meridional velocity fields over a rotating cone

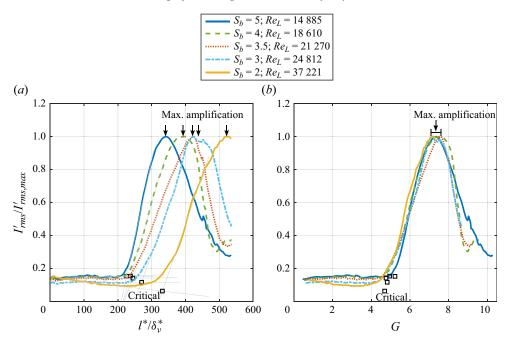


Figure 3. Meridional profiles of r.m.s. of surface temperature fluctuations $(I'_{rms}/I'_{rms,max})$, caused by the growth of instability-induced spiral vortices on a rotating cone ($\psi = 15^{\circ}$), represented along (a) scaled meridional length l^*/δ_{ν}^* and (b) Görtler number scale. Squares and downward arrows represent the critical and maximum amplification points, respectively.

 $(\psi = 15^{\circ})$ on the local Reynolds number scale, at two different operating conditions. Here, the black dashed line marks the location of maximum amplification identified from the surface temperature fluctuations (e.g. figure 3). The solid and dotted black lines represent the boundary-layer thicknesses $\delta_{95,exp}$ and $\delta_{95,th}$ obtained from the measured mean flow and computed basic flow, respectively; δ_{95} is the wall-normal extent along η up to which the meridional velocity deficit (or excess, e.g. at high S, figure 2b) is more than 5%of the outer irrotational flow velocity. Before the maximum amplification, the measured boundary-layer thickness (solid line) follows that of the basic flow (dotted line) within $0.1-0.2\delta_{95,exp}$ but starts to drastically deviate around the maximum amplification. The velocity fields in two different cases, as shown in the left columns of figures 4(a) and 4(b), do not align with each other on the local Reynolds number Re_l scale – suggesting that Re_l alone is not an appropriate scaling parameter for the rotating cones. However, on the Görtler number scale, the near-wall velocity fields and the maximum amplification locations align close to each other at $G \approx 7.5$, as shown in the right columns. This further confirms that the Görtler number appropriately scales the spiral vortex growth region on a rotating slender cone $\psi = 15^{\circ}$.

Generally, increasing the half-cone angle has a stabilising effect on the boundary layer, such that the transition is delayed to higher values of local Reynolds number Re_l and local rotational speed ratio *S* (Kobayashi *et al.* 1987; Garrett *et al.* 2010; Tambe *et al.* 2023). For example, at a fixed local Reynolds number (Re_l), broader cones require a stronger rotation effect (higher *S*) to cause the boundary-layer transition. Figure 5 shows the mean velocity fields for two rotating cones ($\psi = 30^\circ$ and 50° , respectively) on Re_l and *G* scales. Due to the high rotation rates, typically $S \gtrsim 5$, the local meridional velocity is higher as compared

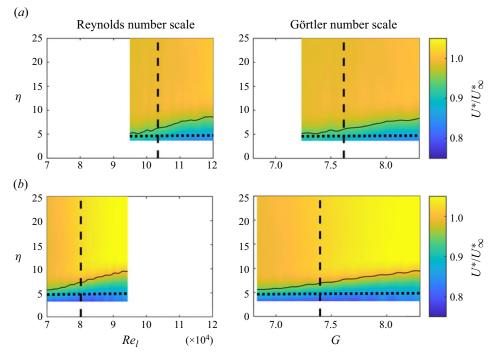
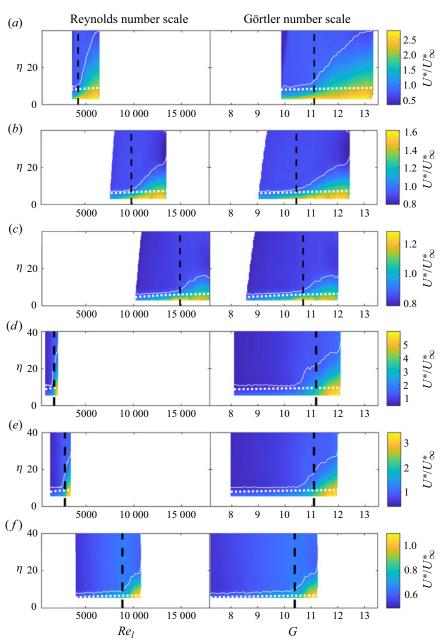


Figure 4. Mean meridional velocity field obtained from PIV over a rotating cone of $\psi = 15^{\circ}$ on Reynolds number and Görtler number scales with (a) $S_b = 1.9$ and $Re_L = 9.7 \times 10^4$; (b) $S_b = 3.1$ and $Re_L = 6.2 \times 10^4$. Solid and dotted black lines represent the boundary-layer thicknesses $\delta_{95,exp}$ and $\delta_{95,th}$ obtained from measured mean flow and computed basic flow, respectively. The black dashed line represents the maximum amplification identified from surface temperature fluctuations.

with the boundary-layer edge (e.g. as also seen in figure 2b). Similar to $\psi = 15^{\circ}$ (figure 4), on broad cones $\psi = 30^{\circ}$ and 50° (figure 5), the measured boundary-layer thickness (solid white line) is close to that of the basic flow (dotted white line) within $0.1-0.2\delta_{95,exp}$ until the maximum amplification, beyond which it increases. For both these cones, the velocity fields align with each other on the Görtler number scale, unlike on the local Reynolds number scale. This shows that the Görtler-number-based scaling is effective for a range of half-cone angles: from slender ($\psi = 15^{\circ}$) to broad ($\psi = 50^{\circ}$) cones. The Görtler number related to the maximum amplification increases from approximately $G \approx 7.5$ for a slender cone $\psi = 15^{\circ}$ to approximately $G \approx 10-11$ for the broader cones $\psi = 30^{\circ}$ and 50° .

To assess the generality of Görtler-number-based scaling of rotating-cone boundary-layer transition, Görtler numbers are evaluated for the transition points reported by different studies in the literature in Re_l -S parameter space, which used different wind tunnel facilities, different model sizes (base diameters $D^* = L^* \sin \psi = 0.047-0.1$ m), different measurement techniques (hot-wire anemometry, infrared thermography, etc.), transition criteria, free-stream turbulence levels (0.05-1%), half-cone angles ($\psi = 15^{\circ}$, 30° and 50°) (Kobayashi & Izumi 1983; Kobayashi *et al.* 1983, 1987; Tambe *et al.* 2021, 2023) and theoretical analysis (Hussain *et al.* 2016). The transition points (relating to critical, maximum amplification and turbulence onset phases) are shown in Re_l -S space directly as they are reported in the literature (figure 6a-c) and, after estimating their respective Görtler numbers, they are represented in G-S space (figure 6d-f, transformed using (2.1), where δ is obtained from the similarity solution as shown in figure 2c and $l = \sqrt{Re_lS}/\sin\psi$).



Görtler scaling of rotating-cone boundary-layer transition

Figure 5. Mean meridional velocity field obtained from PIV over a rotating cone of $(a-c) \psi = 30^{\circ}$ and $(d-f) 50^{\circ}$ on Reynolds number and Görtler number with (a) $S_b = 28.4$, $Re_L = 8 \times 10^3$; (b) $S_b = 15.7$, $Re_L = 1.5 \times 10^4$; (c) $S_b = 10.8$, $Re_L = 2.2 \times 10^4$; (d) $S_b = 94$, $Re_L = 3 \times 10^3$; (e) $S_b = 55.6$, $Re_L = 5 \times 10^3$; (f) $S_b = 18.0$, $Re_L = 1.7 \times 10^4$. Solid and dotted white lines represent the boundary-layer thicknesses $\delta_{95,exp}$ and $\delta_{95,th}$ obtained from measured mean flow and computed basic flow, respectively. The black dashed line represents the maximum amplification identified from surface temperature fluctuations.

In Re_l -S space (figures 6a-c), all transition points show a nearly log-linear behaviour. For a $\psi = 15^{\circ}$ cone (figure 6a), a good agreement between theory and different measurements is shown, confirming that Re_l and S together are appropriate to represent the boundary-layer transition region on rotating cones. However, in G-S space (figure 6d for $\psi = 15^{\circ}$),

S. Tambe, K. Kato and Z. Hussain

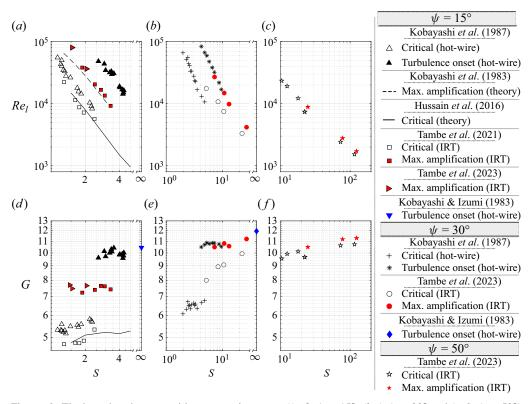


Figure 6. The boundary-layer transition on rotating cones $((a,d) \psi = 15^\circ, (b,e) \psi = 30^\circ$ and $(c,f) \psi = 50^\circ)$ in two different parameter spaces: (a-c) Reynolds number and local rotational speed ratio (Re_I-S) as reported in the literature, and (d-f) the estimated Görtler number and local rotational speed ratio (G-S).

the transition points appear at respectively fixed Görtler numbers – regardless of the local rotational speed ratio in the investigated range $S \gtrsim 1$. The Görtler numbers for the measured turbulence onset points by Kobayashi et al. (1987) in axial inflow $S \approx 2.5-4.5$ agree with that of Kobayashi & Izumi (1983) in still fluid $S \approx \infty$ – both studies used the same measurement technique. Moreover, the critical points predicted by Hussain et al. (2016) also appear within a narrow range of Görtler numbers. Considering the small variation of the respective Görtler numbers relative to the uncertainty of approximately $\pm 0.1G$, we can conclude that the critical and the maximum amplification points as well as turbulence onset on the rotating 15° cone are scaled by Görtler number regardless of the axial inflow for $S \gtrsim 1$. At low local rotational speed ratio, i.e. $S \ll 1$, the centrifugal effects are expected to be weak and different mechanisms dominate transition (Song et al. 2023). However, at $S \gtrsim 1$, the centrifugal instability is known to be dominant on the slender cone (Kobayashi & Izumi 1983; Kobayashi et al. 1983; Hussain et al. 2016; Kato et al. 2021), and the influence of S on Görtler number is reported here for the first time. Thus, when the transition is induced due to the strong rotation effect ($S \gtrsim 1$), Görtler number is an appropriate parameter to scale the boundary-layer transition on a rotating slender cone $\psi = 15^{\circ}$ rather than using the two-parameter space Re_l -S.

For broader cones $\psi = 30^{\circ}$ and 50° , figures 6(e) and 6(f) show the transition points in G-S space, respectively. Unlike their near-log-linear trends in the Re_l -S space (figures 6b and 6c), the maximum amplification and turbulence onset points in G-S space appear in a narrow Görtler number range for the investigated values of S. Moreover, maximum

amplification points for both the cones ($\psi = 30^{\circ}$ and 50°) appear in the range $G \approx 10-11$ as shown in figures 5, 6(e) and 6(f). This range agrees with the results of Kato *et al.* (2021) on a $\psi = 30^{\circ}$ cone rotating in still fluid ($S \approx \infty$), although there are some differences in the transition criteria and the way of calculating the momentum thickness; Kato *et al.* (2021) reported a gradual thickening of the boundary layer, starting at approximately G =10 based on the measured momentum thickness evaluated below the 90 % boundary-layer thickness whereas the present δ is obtained by integrating the similarity solution in the infinite space. Moreover, the turbulence onset points for $\psi = 30^{\circ}$ cone appear at G =10-12 (figure 6e). Thus, the maximum amplification point, beyond which the measured mean flow drastically deviates from the similarity solution flow, and turbulent onset occur in a well-defined range of Görtler numbers for a wide range of investigated S. However, the critical points vary with respect to the local rotational speed ratio S in G–S space at high rotational speed ratio $S \gtrsim 5$ (figures 6e and 6f), where, for broader cones $\psi \ge 30^{\circ}$, the primary cross-flow instability dominates the flow rather than centrifugal instability (Kobayashi & Izumi 1983; Kobayashi *et al.* 1987; Garrett *et al.* 2010).

It is interesting that Görtler number dominates the maximum amplification and turbulence onset on broader cones $\psi = 30^{\circ}$ and 50° at higher $S \gtrsim 5$ (figures 5, 6e and 6f), where the primary instability is the cross-flow instability and forms co-rotating primary vortices. A possible explanation for this might be that the centrifugal effects cause a secondary instability; some measurements, e.g. figure 7 from Tambe *et al.* (2023) and also the top right of figure 8b from Kobayashi & Izumi (1983), show that new counter-rotating vortices emerge near the maximum amplification (after the primary co-rotating vortices have developed), which might be caused by centrifugal effects. Dominance of Görtler number in this region suggests that the centrifugal effects play an important role in the spiral vortex amplification and turbulence onset even on the broad cones where the cross-flow primary instability dominates the flow initially.

5. Conclusion

The Görtler number is found to scale the centrifugal instability-led boundary-layer transition on a rotating slender cone ($\psi = 15^{\circ}$) in axial inflow. For the local rotational speed ratio $S \gtrsim 1$, the critical, maximum amplification and turbulence onset points appear at well-defined Görtler numbers respectively, regardless of the axial inflow strength or local rotational speed ratio *S*. Therefore, the Görtler number alleviates the need to use the conventional two-parameter space of local Reynolds number Re_l and local rotational speed ratio *S* to represent the transition points on a rotating slender cone ($\psi = 15^{\circ}$) in axial inflow for $S \gtrsim 1$.

On broader cones $\psi = 30^{\circ}$ and 50° , where the cross-flow instability is the dominant primary instability, the maximum amplification and turbulence onset are found to occur at approximately G = 10-12 which is affected marginally by S, although the critical Görtler number varies with S. This suggests that, for $S \gtrsim 1$, the centrifugal effects play an important role in boundary-layer transition for a wide range of investigated rotating cones with $15^{\circ} \leq \psi \leq 50^{\circ}$, regardless of the axial inflow. Further investigation is required to understand the detailed role of the centrifugal effects in the turbulence onset mechanism.

Acknowledgements. Authors wish to acknowledge F. Schrijer, A. Gangoli Rao, L. Veldhuis, and TU Delft Wind Tunnel Labs for the experimental data.

Funding. S. Tambe acknowledges the fellowship support of the Department of Science and Technology, Government of India for this work and the European Union Horizon 2020 program: Clean Sky 2 Large

S. Tambe, K. Kato and Z. Hussain

Passenger Aircraft (CS2-LPA-GAM-2018-2019-01) and CENTERLINE (grant agreement No. 723242) for the experimental data. K. Kato acknowledges support from JSPS KAKENHI grant number JP22K20406.

Declaration of interests. The authors report no conflict of interest.

Data availability statement. Data are available upon a reasonable request.

Author ORCIDs.

- Sumit Tambe https://orcid.org/0000-0002-2628-4051;
- Kentaro Kato https://orcid.org/0000-0002-5532-2379;
- Zahir Hussain https://orcid.org/0000-0001-6756-6058.

Author contributions. S. Tambe contributed to measuring and analysing data, conceptualising and writing the first draft manuscript. K. Kato contributed to conceptualising and writing the manuscript. Z. Hussain contributed to basic flow computation, conceptualising and writing the manuscript.

REFERENCES

- AL-MALKI, M.A.S., FILDES, M. & HUSSAIN, Z. 2022 Competing roughness effects on the non-stationary crossflow instability of the boundary-layer over a rotating cone. *Phys. Fluids* 34 (10), 104103.
- GARRETT, S.J., HUSSAIN, Z. & STEPHEN, S.O. 2009 The cross-flow instability of the boundary layer on a rotating cone. J. Fluid Mech. 622, 209–232.
- GARRETT, S.J., HUSSAIN, Z. & STEPHEN, S.O. 2010 Boundary-layer transition on broad cones rotating in an imposed axial flow. AIAA J. 48 (6), 1184–1194.
- GÖRTLER, H. 1954 On the three-dimensional instability of laminar boundary layers on concave walls. *Tech. Rep.* NACA.
- GREGORY, B.Y.N., STUART, J.T. & WALKER, W.S. 1955 On the stability of three-dimensional boundary layers with application to the flow due to a rotating disk. *Phil. Trans. R. Soc.* A 248 (943), 155–199.
- HOLLERBACH, R., LUEPTOW, R.M. & SERRE, E. 2023 Taylor–Couette and related flows on the centennial of Taylor's seminal philosophical transactions paper: part 2. *Phil. Trans. A Math. Phys. Engng Sci.* A 381, 20220359.
- HUSSAIN, Z. 2010 Stability and transition of three-dimensional rotating boundary layers. PhD thesis, School of Mathematics, University of Birmingham.
- HUSSAIN, Z., GARRETT, S.J. & STEPHEN, S.O. 2014 The centrifugal instability of the boundary-layer flow over slender rotating cones. J. Fluid Mech. 755, 274–293.
- HUSSAIN, Z, GARRETT, S.J., STEPHEN, S.O. & GRIFFITHS, P.T. 2016 The centrifugal instability of the boundary-layer flow over a slender rotating cone in an enforced axial free stream. J. Fluid Mech. 788, 70–94.
- HUSSAIN, Z., STEPHEN, S.O. & GARRETT, S.J. 2012 The centrifugal instability of a slender rotating cone. J. Algorithm Comput. 6 (1), 113–128.
- KATO, K., SEGALINI, A., ALFREDSSON, P.H. & LINGWOOD, R.J. 2021 Instability and transition in the boundary layer driven by a rotating slender cone. J. Fluid Mech. 915, 1–11.
- KOBAYASHI, R. & IZUMI, H. 1983 Boundary-layer transition on a rotating cone in still fluid. J. Fluid Mech. 127, 353–364.
- KOBAYASHI, R., KOHAMA, Y., ARAI, T. & UKAKU, M. 1987 The boundary-layer transition on rotating cones in axial flow with free-stream turbulence. *JSME Intl J.* **30** (261), 423–429.
- KOBAYASHI, R., KOHAMA, Y. & KUROSAWA, M. 1983 Boundary-layer transition on a rotating cone in axial flow. J. Fluid Mech. 127, 353–364.
- KOH, J.C.Y. & PRICE, J.F. 1967 Nonsimilar boundary-layer heat transfer of a rotating cone in forced flow. J. Heat Transfer 89 (2), 139–145.
- KOHAMA, Y. 1984*a* Behaviour of spiral vortices on a rotating cone in axial flow. *Acta Mech.* **51** (3–4), 105–117. KOHAMA, Y. 1984*b* Study on boundary layer transition of a rotating disk. *Acta Mech.* **50**, 193–199.
- KOHAMA, Y.P. 2000 Three-dimensional boundary layer transition study. Curr. Sci. 79 (6), 800-807.
- LINGWOOD, R.J. 1995 Absolute instability of the boundary layer on a rotating disk. J. Fluid Mech. 299, 17-33.
- LINGWOOD, R.J. 1996 An experimental study of absolute instability of the rotating-disk boundary-layer flow. *J. Fluid Mech.* **314**, 373–405.
- SARIC, W.S. 1994 Görtler vortices. Annu. Rev. Fluid Mech. 26 (1), 379-409.
- SMITH, N.H. 1947 Exploratory investigation of laminar-boundary-layer oscillations on a rotating disk. *Tech. Rep.* 1227.

987 R3-12

- SONG, R. & DONG, M. 2023 Linear instability of a supersonic boundary layer over a rotating cone. J. Fluid Mech. 955, A31.
- SONG, R., DONG, M. & ZHAO, L. 2023 Effect of cone rotation on the nonlinear evolution of mack modes in supersonic boundary layers. J. Fluid Mech. 971, A4.
- TAMBE, S.S. 2022 Boundary layer instability on rotating cones: an experiment-based exploration. PhD thesis, Delft University of Technology.
- TAMBE, S.S., SCHRIJER, F.F.J., GANGOLI RAO, A. & VELDHUIS, L.L.M. 2019 An experimental method to investigate coherent spiral vortices in the boundary layer over rotating bodies of revolution. *Exp. Fluids* 60 (7), 115.
- TAMBE, S.S., SCHRIJER, F.F.J., GANGOLI RAO, A. & VELDHUIS, L.L.M. 2021 Boundary layer instability over a rotating slender cone under non-axial inflow. J. Fluid Mech. 910, A25.
- TAMBE, S.S., SCHRIJER, F.F.J., GANGOLI RAO, A. & VELDHUIS, L.L.M. 2023 Instability of rotating-cone boundary layer in axial inflow: effect of cone angle. AIAA J. 61 (8), 3326–3336.
- TAYLOR, G.I. 1923 Stability of viscous liquid contained between two rotating cylinders. *Phil. Trans. R. Soc.* A **223** (605–615), 289–343.